

INTRODUCTION1-10

The Huskers/Quick Facts 2017 Roster 2017 Schedule Big Ten Conference Media Information Athletic Department Directory 2017 Season Preview Guide to Women's Gymnastics	3 4 5 6 7 7 8-9
THIS IS NEBRASKA This is Nebraska Gymnastics Athletic Success & Support Big Ten Highlights Athletic Medicine Academic Success & Experience Life Skills There is No Place Like Nebraska	12-15 16-19 20-21 22-23 24-27 28-29
2017 HUSKERS	36-37 38-39 40 41 42 43 44 45 46 47 48 49 49

COACHES & STAFF......51-64

Head Coach Dan Kendig	.52-53
Associate Head Coach Heather Brink	54
Assistant Coach Dan Miller	55
Women's Gymnastics Support Staff	56-59
Director of Athletics Shawn Eichorst	60
Athletic Administration	61
University Administration/Board of Regents	62-63
2017 OPPONENTS	65-72
2017 Opponents	.66-72

Postseason Information	72
2016 SEASON REVIEW	73-84
2016 Season Recap	74-75
Big Ten Championships Results	76
NCAA Iowa City Regional Results	77
NCAA Championships Results	78-79
Individual Meet Results	80-81
Individual Titles and Honors	82
Departed Seniors	83-84

HISTORY & RECORDS......85-112

88-89
91-92
93
94
s95-96
97
.102-110

MEDIA GUIDE CREDITS

The 2017 Nebraska Women's Gymnastics Media Guide was written and designed by James Hajek of the Nebraska Communications Office, with editorial assistance from Senior Associate Communications Director/Operations Jeff Griesch and the Women's Gymnastics Office.

All photography was provided by Athletic Department Photographers Scott Bruhn, Nate Olsen and Stephanie Carpenter and UNL Photo Services. Cover design by Andy Wenstrand.

The guide was produced entirely on Adobe InDesign CS6 and printed at University of Nebraska Printing Services. The cost of the 2017 Nebraska Women's Gymnastics Media Guide is \$5, tax included.

The University of Nebraska-Lincoln does not discriminate based on race, ethnicity, color, national origin, sex, religion, disability, age, sexual orientation, gender identity, genetic information, veteran status, marital status and/or political affiliation in its programs activities or employment. For non-discrimination inquiries, contact the Director of IEC/Title IX Coordinator or the Section 504/ADA Coordinator at 128 Canfield Administration Building, Lincoln, NE 68588, (402) 472-3417 or the Office of Civil Rights.

FOLLOW THE HUSKERS ON SOCIAL MEDIA



NEBRASKA WOMEN'S GYMNASTICS N

THE 2017 HUSKERS



Danielle Breen Junior Ames, Iowa



Kelli Chung **Redshirt Freshman** Torrance, Calif.



Alexa Clark Freshman Golden, Colo.



Sienna Crouse Sophomore Fargo, N.D.



Abbie Epperson Junior Plano, Texas



Sierra Hassel Freshman Johnston, Iowa



Taylor Houchin Freshman Republic, Mo.




Megan Kuo Redshirt Freshman Arcadia, Calif.



Jennie Laeng Senior West Middlesex, Pa.



Ashley Lambert Senior Newport News, Va.



Laura Oh Freshman Shoreview, Minn.



Sophomore Blue Springs, Mo.



Megan Schweihofer Sophomore

QUICK FACTS



Kami Shows **Redshirt Freshman** Winchester, Calif.



Grace Williams Junior Linden, Mich.

Catelyn Orel



China, Mich.



GENERAL INFORMATION

	Lincoln, Neb.
Population	
Founded	
Enrollment	
Colors	Scarlet and Cream
Nickname	Cornhuskers, Huskers
Conference	Big Ten
Home Facility	Bob Devaney Sports Center (7,907)
President	Hank M. Bounds, Ph.D.
Chancellor	Ronnie D. Green
Faculty Athletics Representative	Josephine Potuto, J.D.
Director of Athletics	Shawn Eichorst

TEAM INFORMATION

2016 Record	
2016 Big Ten Championships Finish	Second (196.900)
2016 NCAA Iowa City Regional Finish	Second (196.550)
2016 NCAA Championships Finish	Eighth (195.775)
2016 High Score	
All-Americans Returning/Lost	
Letterwinners Returning/Lost	
Newcomers	5

COACHING STAFF

Head Coach	Dan Kendig, 24th Year (Kentucky, 1979)
Record at Nebraska	
Career Record	
Office Phone	
Office Address	203 NU Coliseum - Lincoln, NE 68588-0648
Associate Head Coach	Heather Brink (Sixth Year)
Assistant Coach	Dan Miller (Sixth Year)

COMMUNICATIONS

Women's Gymnastics Contact Office Phone	,
E-Mail	jhajek@huskers.com
Communications Fax	(402) 472-2005
Web Site	Huskers.com
Women's Gymnastics Twitter	@HuskersWGym
Women's Gymnastics Facebook	NebraskaWGym
Women's Gymnastics Instagram	HuskersWGymnastics
Women's Gymnastics Snapchat	NebraskaWGym

2017 NEBRASKA ROSTER



The 2017 Huskers: Back row (from left): Taylor Houchin, Kami Shows, Danielle Breen, Megan Kuo, Abbie Epperson, Alexa Clark, Sienna Crouse, Grace Williams, Megan Schweihofer. Front row (from left): Catelyn Orel, Laura Oh, Ashley Lambert, Jennie Laeng, Kelli Chung, Sierra Hassel.

ALPHABETICAL ROSTER

Name	Height	Year	Events	Hometown	High School/College	Club
Danielle Breen	5-4	Jr.	AA	Ames, Iowa	Gilbert	Triad Gymnastics
Kelli Chung	5-1	RFr.	AA	Torrance, Calif.	Torrance	Gym-Max
Alexa Clark	5-3	Fr.	AA	Golden, Colo.	Golden	Colorado Gymnastics Institute
Sienna Crouse	5-3	So.	AA	Fargo, N.D.	Fargo South	American Gold Gymnastics
Abbie Epperson	5-2	Jr.	AA	Allen, Texas	Allen/Maryland	Metroplex Gymnastics
Sierra Hassel	5-3	Fr.	AA	Johnston, Iowa	Johnston	Triad Gymnastics
Taylor Houchin	5-3	Fr.	AA	Republic, Mo.	Republic	Gold Medal Gyms
Megan Kuo	5-3	RFr.	AA	Arcadia, Calif.	Arcadia	Gym-Max
Jennie Laeng	5-7	Sr.	AA	West Middlesex, Pa.	Kennedy Catholic	Olympic Dreams Gymnastics
Ashley Lambert	5-0	Sr.	AA	Newport News, Va.	Menchville	World Class Gymnastics
Laura Oh	5-0	Fr.	AA	Shoreview, Minn.	Mounds View	Midwest Gymnastics
Catelyn Orel	5-3	So.	AA	Blue Springs, Mo.	Blue Springs South	GAGE
Megan Schweihofer	5-0	So.	AA	China, Mich.	St. Clair	Hunt's Gymnastics Academy
Kami Shows	5-5	RFr.	AA	Winchester, Calif.	Vista Murrieta	SCEGA
Grace Williams	5-1	Jr.	AA	Linden, Mich.	Brighton	Twistars USA

Head Coach: Dan Kendig (24th Year)

Associate Head Coach: Heather Brink (Sixth Year)

Assistant Coach: Dan Miller (Sixth Year) Volunteer Assistant Coach: Russell Warfield (Third Year)

PRONUNCIATION GUIDE

Taylor HOUCHIN	HOW-chin
Megan KUO	QUO
Jennie LAENG	
Megan SCHWEIHOFER	
KAMI Shows	

HUSKERS BY CLASS

Senior (2): Jennie Laeng, Ashley Lambert Junior (3): Danielle Breen, Abbie Epperson, Grace Williams

Sophomore (3): Sienna Crouse, Catelyn Orel, Megan Schweihofer

Redshirt Freshman (3): Kelli Chung, Megan Kuo, Kami Shows

Freshman (4): Alexa Clark, Sierra Hassel, Taylor Houchin, Laura Oh

HUSKER HOMES

California (3): Kelli Chung, Megan Kuo, Kami Shows Colorado (1): Alexa Clark Iowa (2): Danielle Breen, Sierra Hassel Michigan (2): Megan Schweihofer, Grace Williams Minnesota (1): Laura Oh Missouri (2): Taylor Houchin, Catelyn Orel North Dakota (1): Sienna Crouse Pennsylvania (1): Jennie Laeng Texas (1): Abbie Epperson Virginia (1): Ashley Lambert

HUSKERS BY MAJOR

Accounting (3): Danielle Breen, Sierra Hassel, Megan Schweihofer Advertising and Public Relations (1): Ashley Lambert Biological Sciences (1): Kelli Chung Child, Youth and Family Studies (1): Kami Shows Criminology and Criminal Justice (1): Abbie Epperson Education (1): Megan Kuo Elementary Education and Special Education (1): Grace Williams Nutrition, Exercise and Health Science (1): Alexa Clark Psychology (1): Jennie Laeng Undeclared (4): Sienna Crouse, Taylor Houchin, Laura Oh, Catelyn Orel

2017 SCHEDULE

Date	Day	Meet	Location	Time (CT)
Jan. 15	Sunday	Penn State (Tumble N Rumble)	Devaney Center	1 p.m.
Jan. 21	Saturday	at Rutgers with Brown, West Chester	New Brunswick, N.J.	6 p.m.
Jan. 28	Saturday	at Michigan	Ann Arbor, Mich.	3 p.m.
Feb. 3	Friday	at Oklahoma with Denver, Texas Woman's	Norman, Okla.	6:45 p.m.
Feb. 5	Sunday	lowa	Devaney Center	1 p.m.
Feb. 11	Saturday	at Minnesota	Minneapolis, Minn.	3 p.m.
Feb. 17	Friday	at Lindenwood with Brown, Seattle Pacific	St. Charles, Mo.	2 p.m.
Feb. 25	Saturday	Masters Classic	Devaney Center	6 p.m.
		California, Southeast Missouri, U	tah State	
March 11	Saturday	at B1G Five Meet Illinois, Maryland, Michigan State,	Champaign, Ill. Ohio State	2 p.m.
March 18	Saturday	at Big Ten Championships	New Brunswick, N.J.	TBA
		NCAA Regionals b.; Athens, Ga.; Champaign, Ill.; Fayettev		Seattle, Wash.
April 14-15	5 Friday/Saturda	y at NCAA Championships	St. Louis, Mo.	TBA

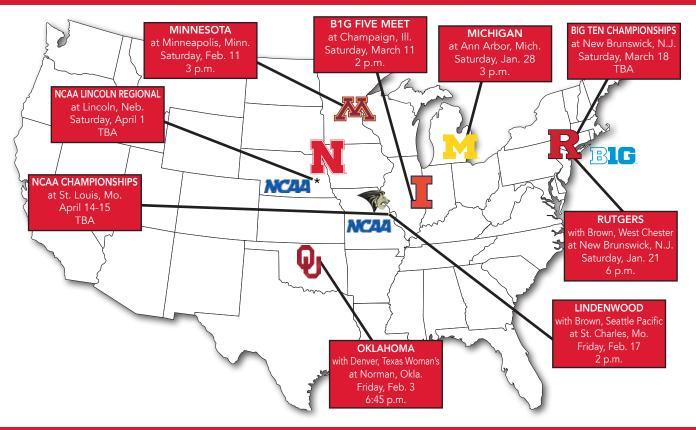
TICKET PRICES

Regular Season

Season Ticket (Adult)\$2	21
Season Ticket (Youth/Senior)\$1	1
Single Meet Ticket (Adult)	55
Single Meet Ticket (Youth/Senior)	53
NU Student with Valid IDFre	e
Children 6 and underFre	e

HUSKERS.COM/TICKETS 1-800-8-BIG-RED

NEBRASKA'S TRAVEL PLANS



BIG TEN CHAMPIONSHIPS

Location	. New Brunswick, N.J.	
Host School	Rutgers	
Date	Saturday, March 18	
Meet Time	ТВА	
Arena (Capacity)Rutgers Athletic Center (8,000)		
Host Contact	Jimmy Gill	
Office Phone	(732) 445-8103	
Website	Scarletknights.com	

NCAA REGIONALS

Location	Host School
Lincoln, Neb	Nebraska
Athens, Ga	Georgia
Champaign, Ill	Illinois
Fayetteville, Ark	Arkansas
Morgantown, W.Va	West Virginia
Seattle, Wash	.Washington

NCAA CHAMPIONSHIPS

Location	St. Louis, Mo.
Semifinals	Friday, April 14
Super Six Finals	Saturday, April 15
Arena	Chaifetz Arena

THE BIG TEN CONFERENCE



Known as one of intercollegiate sports' most successful undertakings, the Big Ten is home to a lineage of legendary names and an ongoing tradition of developing strong leaders. Even in its infancy, the conference established itself as the preeminent collection of institutions in the nation, where the pursuit of academic excellence prevailed as the definitive goal. The history of the Big Ten traces back 120 years to the Palmer

House hotel in Chicago, where on January 11, 1895, then-Purdue

president James H. Smart and leaders from the University of

James E. Delany Commissioner

Commissioner Chicago, University of Illinois, University of Michigan, University of Minnesota, Northwestern University and University of Wisconsin set out to organize and develop principles for the regulation of intercollegiate athletics.

At that meeting, a blueprint for the administration of college athletics under the direction of appointed faculty representatives was outlined. The presidents' first known action "restricted eligibility for athletics to bonafide, full-time students who were not delinquent in their studies." That important legislation, along with other legislation that would follow in the coming years, served as the primary building block for intercollegiate athletics.

On February 8, 1896, one faculty member from each of those seven universities met at the same Palmer House and officially established the mechanics of the conference, which was officially incorporated as the "Intercollegiate Conference Athletic Association" in 1905.

Indiana University and the State University of Iowa became the eighth and ninth members in 1899. In 1908, Michigan briefly withdrew its membership, and in 1912 Ohio State University joined the conference, bringing its membership total back to nine. Upon Michigan's return in 1917, the conference was first referred to as the "Big Ten" by media members, and that name was eventually incorporated in 1987.

As the 1900s opened, faculty representatives established rules for intercollegiate athletics that were novel for the time. As early as 1904, the faculty approved legislation that required eligible athletes to meet entrance requirements and to have completed a full year's work, along with having one year of residence.

In 1901, the first Big Ten Championship event was staged when the outdoor track and field championships were held at the University of Chicago. The debut event marked what is now a staple of conference competition. Today, the Big Ten sponsors 28 official sports, 14 for men and 14 for women, including the addition of men's ice hockey and men's and women's lacrosse the last two years. Big Ten schools compete in a total of 42 different sports, furthering the conference's commitment to broad-based programming and providing more participation opportunities than any conference in the country.

One of the conference's proudest traditions began in 1902 when Michigan took on Stanford in the Rose Bowl, the nation's first bowl game. Big Ten teams only appeared in Pasadena twice before the conference signed an exclusive contract with the Tournament of Roses in 1946, making it the first bowl game with permanent conference affiliations. But Michigan's appearance in 1902 cultivated a relationship that has endured for more than a century.

Coupling the academic goals set forth by the leaders of the charter members of the conference and their steadfast commitment to athletics, the conference instituted the Big Ten Medal of Honor in 1915. It is awarded annually by each conference institution to a student of the graduating class who has attained the greatest proficiency in scholarship and athletics. It is the most prestigious honor a student competing in Big Ten athletics can receive.

In 1922, Major John L. Griffith became the conference's first "Commissioner of Athletics." Griffith was the first of five men to assume the role of commissioner in the conference's history, followed by Kenneth L. "Tug" Wilson in 1945, Bill Reed in 1961, Wayne Duke in 1971 and current commissioner James E. Delany in 1989.

After nearly 30 years with 10 members, the conference consolidated to nine schools when the University of Chicago formally withdrew its membership in 1946. Michigan State College (now Michigan State) was added to the Big Ten three years later, bringing the number of affiliated conference schools to 10 once again.

In 1955, the Big Ten formulated a revenue-sharing model designed to pool all football television rights of its members and share those proceeds equally. The conference and its members continue to utilize a revenue-sharing model, dividing media rights, bowl payouts and other profits among all conference institutions.

While academics have always played an integral role in the conference, presidents of the Big Ten member institutions formalized the primacy of academics with the establishment of the Committee on Institutional Cooperation (CIC) in 1958. The CIC was formed as an academic consortium of all Big Ten universities and founding conference member Chicago. In 2013, the 15 schools currently constituting the CIC produced over \$10 billion in funded research, \$4 billion more than any other conference.

In one of Duke's first actions as commissioner, he oversaw the adoption of the Big Ten Advisory Commission in 1972, designed to study conference programs and make suggestions which would further Big Ten objectives. The Advisory Commission enlists former students that competed in Big Ten athletics to serve as liaisons to the NCAA's Diversity and Inclusion Department, the Big Ten Student-Athlete Advisory Commission and other organizations.

In 1981, the conference presidents and chancellors endorsed a proposal that enabled universities to affiliate their women's intercollegiate programs with the conference, and the first



conference championships for women were staged that fall. The Big Ten was the first conference to voluntarily adopt male and female participation goals after launching its Gender Equity Action Plan in 1992.

In December of 1989, the conference agreed in principle to invite Pennsylvania State University for membership. On June 4, 1990, the Council of Presidents officially voted to integrate Penn State into the conference, giving the Big Ten 11 members.

In 2004, the Big Ten implemented a pilot program of instant replay for college football. Following the season, the conference forwarded replay proposals to the NCAA regarding the future use of instant replay, where it approved country-wide testing in 2005. In 2006, the NCAA approved the use of instant replay for all conferences.

In 2006, Commissioner Delany announced the creation of the first conferenceowned television network, a 20-year agreement with Fox Networks to create what would become the Big Ten Network (BTN). Launched on Aug. 30, 2007, BTN now produces more than 1,000 events across all platforms each year. BTN is in more than 60 million homes in the U.S. and Canada via the nation's major cable, satellite and telco providers and more than 300 additional cable operators across the country. BTN2Go is the digital extension of BTN, delivering live and on-demand programming to computers, smartphones and tablets and also is accessible outside the U.S., Canada and the Caribbean via BTN2Go International.

On June 11, 2010, the Big Ten Council of Presidents/Chancellors (COP/C) approved a formal membership application by the University of Nebraska, expanding the conference to 12 institutions. Nebraska officially joined the Big Ten Conference on July 1, 2011.

The conference expanded its footprint further in 2012 when the COP/C approved formal membership applications from the University of Maryland and Rutgers University on November 19 and 20, respectively. Maryland and Rutgers became official Big Ten members on July 1, 2014, giving the conference almost 9,500 students participating in intercollegiate athletics and more than 11,000 participation opportunities on 350 teams.

In the fall of 2013, the Big Ten opened a new conference headquarters and meeting center in Rosemont, III. The newly constructed building is located 10 minutes from O'Hare Airport and has been designed to fully service the needs of more than 350 meetings annually for Big Ten and CIC related committees and coaches groups. The new headquarters also features an interactive digital museum - the Big Ten Experience – which opened to the public on June 7, 2014, and brings the conference's storied academic and athletic history to life. For more information on the Big Ten Experience, go to bigten.org.

In June 2014, the Big Ten opened a second office in New York City, featuring both office and meeting space in Midtown Manhattan. Three Big Ten staff members are based in the New York City office to provide expanded coverage and service, while other conference and institutional administrators utilize the space as necessary when conducting business on the East Coast. The Big Ten and its member institutions also have access to satellite office space in Washington, D.C.

Delany and his staff work to meet the educational needs of students competing in intercollegiate athletics to allow them to excel in all areas of their lives. The conference office manages 28 different championships and tournaments, offers legislative and compliance services, oversees the production and distribution of nearly 1,400 events annually, provides staff services to coaching and administrative personnel and services media and fans interest for information on the Big Ten Conference.

More than 120 years after its inception, the Big Ten remains a national leader in intercollegiate athletics on and off the field. Big Ten programs have combined to win more than 450 team and 1,800 individual national championships, consistently taking home individual honors for athletic and academic accomplishments and fulfilling the Big Ten's mission of academic achievement and athletic success.

BIG TEN COMMUNICATIONS STAFF

Assistant Commissioner-Communications	Jason Yellin
Assistant Commissioner-Public Affairs	Kerry Kenny
Director-Communications	Brett McWethy
Director-Communications	Adam Augustine
Associate Director-Communications	Chris Masters
Assistant Director-Communications	Bryson Jones
Robert Hammel Communications Intern	Megan Rowley

CONTACT THE BIG TEN OFFICE

5440 Park Place Rosemont, IL 60018 Phone: (847) 696-1010 | Fax: (847) 696-1150 | bigten.org

MEDIA INFORMATION

The 2017 Nebraska Women's Gymnastics media guide is designed to assist the media in its coverage of Husker gymnastics. Additional information, including releases and photographs, may be obtained by contacting the Communications Office at (402) 472-2263.

MEDIA SERVICES

Meet notes and media guides will be provided before each meet. Final results will be available following each meet in the press room. A communications representative will be in the working media room on the south side of the Devaney Center until all writers have filed.

COMMUNICATIONS OFFICE

The University of Nebraska Communications Office is located in The Tom and Nancy Osborne Athletic Complex, which is at the north end of Memorial Stadium. The Osborne Complex is approximately one mile from the Devaney Center. Address: Nebraska Communications Office, One Memorial Stadium, P.O. Box 880123, Lincoln, NE, 68588-0123. Phone: (402) 472-2263.

PUBLICATIONS

The Nebraska Communications Office is one of the best programs in the nation at producing award-winning media guides for its 24 varsity sports.

INTERVIEWS

All media requests for interviews with Nebraska gymnasts should be directed to James Hajek at least one day in advance. Gymnasts are usually available for telephone interviews early afternoons and evenings. The best time for in-season interviews is after practice at the Mabel Lee Hall practice gym. With advance notice, interviews can be arranged for other hours. Interviews with Coach Dan Kendig should be coordinated through James Hajek of the Communications Office at (402) 472-7776.

MEDIA PARKING

Parking for the media is located next to and across the street from the Bob Devaney Sports Center in a portion of Lot 52. Enter on 14th Street and follow to the west side of Devaney Center.

DEVANEY CENTER DIRECTIONS

The Bob Devaney Sports Center is located on the west edge of Nebraska's Innovation Campus. To reach it from the Lincoln Municipal Airport, turn right on Northwest 12th Street as you drive out of the airport. Northwest 12th Street becomes Cornhusker Highway, which intersects with 14th Street. Exit south on 14th Street off Cornhusker Highway. Travel to Military Avenue and turn left. Continue a half mile and enter Innovation Campus. Take the first right turn before the Devaney Center and follow the access road to Lot 4 on the South Side of the arena. From Omaha's Eppley Airfield, follow the signs to downtown Omaha and I-480. Take I-480 West to I-80, then take I-80 West approximately 60 miles to I-180. Exit South on I-180, then exit East to Cornhusker Highway and follow the instructions above.

POST-MEET INTERVIEWS

Nebraska gymnasts and coaches are generally available on the gym floor immediately following the presentation of team and individual event awards.

PRESS ROW LOCATION

Press row for most Nebraska gymnastics meets is located on the north sideline of the gym floor.

MEDIA WORK ROOM

The Devaney Center media work room is located off the hallway at the southeast corner of the arena. The press room opens one hour before each meet.

TELEPHONE/INTERNET ACCESS

Nebraska provides telephones, ethernet lines and a wireless connection in the Bob Devaney Sports Center media work room.

PHOTOGRAPHERS

All working photographers in the Bob Devaney Sports Center must display their working credentials. No flash or strobe photography is allowed.

MEDIA OUTLETS

ASSOCIATED PRESS

909 N. 9th Street, Suite 104 Omaha, NE 68114 Phone: (402) 391-0031 Fax: (402) 391-1412 Web: ap.org

LINCOLN JOURNAL STAR

926 P Street Lincoln, NE 68508 Phone: (402) 473-7431 Fax: (402) 473-7291 Web: journalstar.com

OMAHA WORLD-HERALD

14th & Dodge Omaha, NE 68102 Phone: (402) 444-1000 Fax: (402) 344-3343 Web: omaha.com

DAILY NEBRASKAN

University of Nebraska 20 Nebraska Union Lincoln, NE 68588 Phone: (402) 472-1765 Fax: (402) 472-1761 Web: dailynebraskan.com

KOLN-TV (CBS, CHS. 10/11)

40th & W Lincoln, NE 68503 Phone: (402) 467-9720 Fax: (402) 467-9208 Web: kolnkgin.com

KLKN-TV (ABC, CH. 8) 3240 South 10th Lincoln, NE 68502 Phone: (402) 434-8000 Fax: (402) 436-2236 Web: klkntv.com

KETV (ABC, CH. 7)

27th & Douglas Omaha, NE 68131 Phone: (402) 978-8958 Fax: (402) 978-8931 Web: ketv.com

WOWT (NBC, CH. 6)

3501 Farnam Omaha, NE 68131 Phone: (402) 233-7940 Fax: (402) 346-6740 Web: wowt.com

KPTM (FOX, CH. 42)

4625 Farnam Omaha, NE 68132 Phone: (402) 554-4286 Fax: (402) 554-4292 Web: kptm.com

NEBRASKA ETV (PBS, CH. 12)

1800 No. 33rd Street Lincoln, NE 68583 Phone: (402) 472-3611 Fax: (402) 472-5347 Web: net.unl.edu

<u>KLIN (1400 AM)</u>

4343 O Street Lincoln, NE 68510 Phone: (402) 475-4567 Fax: (402) 474-8011 Web: klin.com

ESPN (590 AM)

10714 Mockingbird Omaha, NE 68127 Phone: (402) 573-0590 Web: am590espnradio.com

KLMS (1480 AM)

3800 Cornhusker Hwy. Lincoln, NE 68504 Phone: (402) 466-1234 Fax: (402) 467-4095 Web: espn1480.com

KFOR (1240 AM)

3800 Cornhusker Hwy. Lincoln, NE 68504 Phone: (402) 466-1234 Fax: (402) 467-4095 Web: kfor1240.com

KOZN (1620 AM)

5011 Capitol Suite, #300 Omaha, NE 68132 Phone: (402) 951-1620 Fax: (402) 342-7041 Web: 1620thezone.com

KRNU (90.3 FM)

University of Nebraska 201 Andersen Hall Lincoln, NE 68588 Phone: (402) 472-3054 Fax: (402) 472-8597 Web: krnu.unl.edu

HUSKERS ILLUSTRATED

7755 S. 23rd St Lincoln, NE 68512 Phone: (402) 474-4355 Fax: (402) 474-5132 Web: huskersillustrated.com

BIG RED REPORT

401 N. Coddington Ave. Lincoln, NE 68528 Phone: (402) 476-5006 Fax: same as phone Web: bigredreport.com

HAIL VARSITY

1201 Calvert St., Suite 22490 Lincoln, NE 68542 Phone: (402) 613-2177 Web: hailvarsity.com

ATHLETIC DEPARTMENT DIRECTORY

FORMATION	UNIVERSITY ADMINISTRATION (4)	· · · · · · · · · · · · · · · · · · ·
	President: Hank M. Bounds, Ph.D.	
lig	Chancellor: Ronnie D. Green	
: Heather Brink	Faculty Athletics Representative: Josephine Potuto, J.D	
Viller	ATHLETIC ADMINISTRATION	
Office Phone:		
	Director of Athletics: Shawn Eichorst	
Office Address:	Executive Associate A.D./Development, Ticketing & Events: Marc Boehm	
Office Address.	Executive Associate A.D./Academics: Dennis Leblanc	
(40	Executive Associate A.D./Administration & Senior Woman Administrator: Pat Logsdon	472-3011
648	Executive Associate A.D./Performance & Strategic Research: Steve Waterfield	472-3011
nications: Keith Mann	Executive Associate A.D./Chief Financial Officer: John Jentz	
72-0237	Senior Associate A.D./Facilities & Capital Planning: Bob Burton	
Contact: James Hajek	Senior Associate A.D./Ticketing, Premium Seating & Strategic Engagement: Diane Menden	
72-7776	Senior Associate A.D./Compliance: Jamie Vaughn	
-6852		
rs.com	Senior Associate A.D./Marketing & Communications: David Witty	
402) 472-2005	Senior Associate A.D./Life Skills & N Club: Keith Zimmer	
255:	Associate A.D./Athletic Medicine: Lonnie Albers, M.D.	
	Associate A.D./Community, Governmental & Charitable Relations: Chris Anderson	472-7771
im	Associate A.D./Student-Athlete Recruitment and Experience: Chris Brasfield	
	Associate A.D./Facilities & Events: Butch Hug	
123	Associate A.D./Capital Planning & Construction: John Ingram	
	Assistant A.D./Ticketing: Holly Adam	
	Assistant A.D./Strength and Conditioning: Boyd Epley	
ISTRATION		
	Assistant A.D./Facilities: Eric Haynes	
unds, Ph.D.	Assistant A.D./HuskerVision: Shot Kleen	
Green	Assistant A.D./Communications: Keith Mann	
tative: Josephine Potuto, J.D.	Assistant A.D./Creative & Emerging Media: Kelly Mosier	
Shawn Eichorst	Assistant A.D./Compliance: Laure Ragoss	472-2042
	Assistant A.D./Marketing & Fan Experience: Jason Rathe	
OF REGENTS	ACADEMIC PROGRAMS AND STUDENT SERVICES	
	Associate Directors of Academic Programs: Katie Jewell, Kim Schellpeper	
	Coordinator of Student-Athlete Development: Alvin Banks	
3	Academic Counselors: Sheri Hastings, Caleb Hawley, Mike Nieman	
e	Learning Specialists: Andrea Einspahr, Denise Howell, Joann Ross	472-4611
	Assistant Academic Counselors: Kalli Brannagan, Shannon Guy	472-4611
e	ATHLETIC MEDICINE	00) 470 0074
c Cearney		
	Chief of Staff: Robert Dugas, MD	
ion	Associate Director of Athletic Medicine/Head Athletic Trainer: Jerry Weber	
IT REGENTS	Head Football Athletic Trainer: Mark Mayer	472-2276
II KEGENIS	Women's Gymnastics Athletic Trainer: Tom Dufresne	
ska-Medical Center	Asst. Athletic Trainers: Brad Brown, Jolene Emricson, Drew Hamblin, Marcia Kennedy,	
a-Kearney	Lisa Loewenstein, R.J. Pietig, Ashley Rudolph, Jeff Rudy, Julie Tuttle, Tyler Weeda	472-2276
raska-Lincoln	Orthopaedists: David Clare, MD; Justin Harris, MD	
a-Omaha	•	
a-Omana	COMMUNICATIONS	02) 472-2263
TMENT CORE VALUES	Senior Associate Communications Director/Operations: Jeff Griesch	
INILIAT CORE VALUES	Senior Associate Communications Director: Shamus McKnight	
	Associate Communications Directors: Jeremy Foote, Matt Smith	
	Assistant Communications Director: Nate Pohlen	
	Communications Interns: Connor Stange, Erica Nett	
	Communications interns. Common Stange, Enca Vertaination Communications Graduate Assistant/Women's Gymnastics Contact: James Hajek	
	Director of Photography: Scott Bruhn	
ENT MISSION STATEMENT	Communications Administrative Support Associate: Vicki Capazo	
ENT WISSION STATEWENT	DIGITAL COMMUNICATIONS(4	02) 472-4647
iversity of Nebraska Athletic	Director of Creative & Emerging Media: Andy Wenstrand	
our student-athletes, coaches,	Digital Media Content Producer: Ridge Barber	
our student-atmetes, coaches,	Digital Content Assistant: Chris Walsh	
the second states and southers		
in every decision and action	Graphic Design Assistant: Laura Leffler	
ng TRUST with others	FACILITIES & EVENT MANAGEMENT	02) 472-1000
ch person we encounter	Director of Athletic Events: Matt Davidson	
ose through TEAMWORK	Director of Athletic Facilities (Devaney Center): Randy Gobel	
o student-athletes, co-workers,	Event Management Specialists: Derek Bond, Tim Henrichs, Andy Moser, Kale Terrill	
of Nebraska	Lvent Management Specialists. Derek bolid, hin Heinicits, Andy Moser, Kale Termin	
	HUSKERVISION	
	Executive Director of Video Production: Kirk Hartman	472-4645
	Broadcasting Engineer: Scott Guthrie	
	Video Services Coordinator: Mike Hodges	
	Video Production Coordinator: Amanda Holzwarth	
	Video Production Specialists: Tyler Bassinger, Kevin Raguse, Bridget Nelson, Keegan Wilson.	
	STRENGTH & CONDITIONING/HUSKER POWER	02) 472-3333
	Director of Strength and Conditioning Performance Research: Mike Arthur	
	Head Football Strength Coach: Mark Philipp	
	Women's Gymnastics Strength Coach: Dan Ridenour	
	Assistant Strength Coaches: Jamie Belt, Andrew Ervin, Brian Kmitta, Darren Mustin, Lucas Nov	
	Jon Pfeifer, Rusty Ruffcorn, Tim Wilson	
	Director of Sports Nutrition: Lindsey Remmers	

Head Coach: Dan Kend Associate Head Coach Assistant Coach: Dan N Women's Gymnastics (402) 472-3808 Women's Gymnastics 203 NU Coliseum Lincoln, NE 68588-0 Assistant A.D./Commu Office Phone: (402) 42 Women's Gymnastics Office Phone: (402) 4 Cell Phone: (402) 943 Email: jhajek@husker Communications Fax: (4 **Communications Addre** One Memorial Stadiu P.O. Box 880123 Lincoln, NE 68588-0 Huskers.com

TEAM IN

ADMIN

President: Hank M. Bo Chancellor: Ronnie D. (**Faculty Athletics Represent** Director of Athletics:

BOARD

Timothy Clare, Lincoln Hal Daub, Omaha Howard Hawks, Omaha Bob Phares, North Platte Jim Pillen, Columbus Robert Schafer, Beatric Kent Schroeder, J.D., K Bob Whitehouse, Papill

STUDEN

Daniel Cloonan, Nebras Rachel Flaugh, Nebrask Spencer Hartman, Nebr Patrick Davlin, Nebraska

ATHLETIC DEPAR

- Integrity
- Trust
- Respect
- Teamwork
- Loyalty

ATHLETIC DEPARTM

The mission of the Un Department is to serve o staff and fans by:

- Displaying INTEGRITY
- Building and maintainir
- Giving **RESPECT** to ead
- Pursuing unity of purpo - Maintaining LOYALTY to

fans and the University o



2017 SEASON PREVIEW

The Nebraska women's gymnastics team returns to action in 2017 looking to return to the NCAA Super Six for the first time since 2014. The Cornhuskers return 10 letterwinners from last year's team that finished eighth overall, and complement the deep group of upperclassmen with five talented newcomers.

NU must replace six-time All-American Hollie Blanske, but three All-Big Ten performers return in 2017.

"I think our outlook is kind of the same as it is year in and year out: to take things one meet at a time," Nebraska Coach Dan Kendig said. "I think we've just got to focus on each and every practice, each and every week, and try to do things to maximize our ability and worry about what we need to do. I believe that, obviously, unless outside circumstances occur, injuries or who knows what, we'll be where we need to be at the end of the year."

The Huskers schedule features the alwaystough Big Ten slate in addition to a nonconference visit to defending NCAA champion Oklahoma. The Huskers will host four meets at the Devaney Center this season, including the NCAA Lincoln Regional on April 1.

TALENTED NEWCOMERS COMPLEMENT STRONG GROUP OF RETURNERS

The Big Red roster features a good mix of upperclassmen and fresh faces in 2017. Two seniors and three juniors will look to provide leadership and experience to the team this season, while three sophomores will try to take the next step. Three redshirt freshmen and four true freshmen will look to break into the lineups for the first time in hopes of helping Nebraska back to the NCAA Championships this season.

Seniors Jennie Laeng and Ashley Lambert plan to provide leadership to the Huskers in 2017 in addition to their prominent roles in multiple lineups. One of Nebraska's most consistent performers as a junior, Laeng earned second-team All-Big Ten honors after winning 12 individual event titles in 2016. A second-team All-American on floor in 2015, Lambert battled injuries as a junior, but still managed to post career highs on bars and beam last season. Lambert is a strong vaulter who became the first Husker to hit perfect 10s on the same event in back-to-back weeks when she scored a pair of 10s on vault in 2015.

Three talented juniors will also be featured in Nebraska's lineups, with each possessing all-around experience. Grace Williams earned first-team All-Big Ten honors in 2016, earning 13 individual event titles, including Big Ten and NCAA Regional co-championships on beam. Williams performed in the all-around in 11 of 13 meets last season, posting career highs on three events and in the all-around. She figures to anchor Nebraska's beam lineups in 2017. Danielle Breen came on strong as an all-arounder in the second half of 2016, earning six individual event titles including a pair of all-around crowns. She was named second-team All-Big Ten for her efforts, which included a second-place finish in the all-around at the Big Ten Championships. Breen posted career highs on all four events and in the all-around as a sophomore.

Abbie Epperson joins the Huskers in 2017 as a



Seniors Ashley Lambert (left) and Jennie Laeng (right) look to lead Nebraska back to the NCAA Championships in 2017.

transfer from Maryland, where she was a two-time NCAA Regional qualifier. She will be eligible to compete as a junior this season, and figures to be featured in multiple lineups. Epperson has strong Husker ties, as both of her parents were Husker gymnasts, and her brother, Austin, is a senior on the Nebraska men's gymnastics team.

Three Huskers return as sophomores, looking to take the next step in 2017. Sienna Crouse put forth strong performances as the season went along, earning Big Ten all-championship team honors for her performance on bars at the conference meet. She also tied for third on floor at the NCAA Iowa City Regional, helping Nebraska earn a berth in the NCAA Championships. Crouse is a strong candidate on vault, bars and floor in 2017 and could see action as an allarounder. Catelyn Orel was the lone freshman to compete on all four events and in the all-around in 2016, and picked up her first event title as a Husker in the process. Orel could see action on all four events and in the all-around again as a sophomore. Megan Schweihofer competed on vault and beam in every meet as a freshman, and looks to reach new heights in 2017. Schweihofer won three individual event titles last season, and posted the top vault score for Nebraska at the NCAA Regional. She figures to fit into both lineups as a sophomore, and will be looked upon to be an all-around contributor as well.

Three Huskers redshirted last season and look to break into the lineups in 2017. Kelli Chung was sidelined by an elbow injury in 2016, but is healthy and could contribute on multiple events as a redshirt freshman. Two others, Megan Kuo and Kami Shows, saw exhibition action last season. Kuo earned a pair of midseason exhibition spots on beam, and is in strong consideration for multiple lineups in 2017. Shows performed in exhibition twice on bars and once on beam last season, and is in the running to fit into those lineups as a redshirt freshman.

Four freshmen will join the Nebraska program this season hoping to contribute to an NCAA

Championship run in 2017. Sierra Hassel joins the Huskers from Johnston, Iowa, and could break into multiple lineups as a freshman. Taylor Houchin, from Republic, Mo., comes to Nebraska following an impressive club career in which she won the all-around title at the J.O. National Championships in 2016. She is in the running to see action on all four events as a freshman and has all-around potential for this season and beyond. Alexa Clark is a freshman from Golden, Colo., and will look to provide strong depth on each event this season. Laura Oh, from Shoreview, Minn., will also look to add depth to the Husker lineups in 2017.

Head coach Dan Kendig returns for his 24th season at the helm of the program, looking to lead his team back to the NCAA Championships for a 19th time. He will be joined by associate head coach Heather Brink, the 2000 NCAA allaround and vault champion, who is in her second year in her current role and sixth as a member of the Nebraska staff. Assistant coach Dan Miller also returns for his sixth year at Nebraska. Kendig oversees the bars squad, while Miller is in charge of vault and floor and Brink coaches the beam lineup.

SCHEDULE HIGHLIGHTED BY NCAA REGIONAL

NU's schedule is highlighted by four home events, including the NCAA Lincoln Regional in early April. The Huskers open the season on Jan. 15, hosting Big Ten rival Penn State. The meet is a part of the Tumble N Rumble, as the Nebraska wrestling team will welcome Michigan to the Devaney Center.

The Huskers will then hit the road to face Rutgers on Jan. 21 in a quadrangular meet with Brown and West Chester. The following week, NU will face defending Big Ten champion Michigan at the Crisler Center in Ann Arbor, Mich. The Huskers knocked off the third-ranked Wolverines by a score of 196.775-196.550 in a dual meet last season at the Devaney Center.

In early February, the Huskers will travel to Norman, Okla., to take on former Big Eight rival

HUSKERS HAVE SIGHTS SET ON SUPER SIX IN 2017

and defending national champion Oklahoma. Denver and Texas Woman's University also will compete at the quadrangular meet, which takes place Feb. 3.

That same weekend, the Huskers will return home to face Big Ten foe Iowa on Feb. 5.

The Huskers will travel to Minnesota on Feb. 11 to take on the defending Big Ten regular-season champion Golden Gophers. The following week, NU will head to St. Charles, Mo., for a quad meet with Lindenwood, Brown and Seattle Pacific, scheduled for Feb. 17.

The 27th-annual Masters Classic will take place on Feb. 25, as the Huskers welcome California, Southeast Missouri and Utah State. The Golden Bears finished seventh nationally last season, while the Huskers took down Utah State in a quad meet in 2016. NU has not faced Southeast Missouri since 1997. It will also be the final home meet of the season, as Nebraska will honor seniors Laeng and Lambert for their contributions to the program as part of its Senior Night celebration.

NU will travel to Champaign, Ill., on March 11 for the B1G Five qualifier, as the Huskers will battle with Illinois, Maryland, Michigan State and Ohio State for seeding in the next week's Big Ten Championships. The 2017 Big Ten Championships are set for March 18 in New Brunswick, N.J.

NCAA Regional competition is set for April 1. Lincoln is one of six campus sites that will host an NCAA Regional in 2017. NU last hosted a regional in the 2005 season. The top three teams from each regional will qualify for the NCAA Championships, which take place April 14-15 in St. Louis.

NEBRASKA LOOKS TO VAULT TO NEW HEIGHTS IN 2017

The Huskers return most of their talented vault lineup from last season, but must find a way to replace Blanske's strong and consistent scores on the event. Laeng and Lambert should be mainstays in the vault lineup this season, with Laeng posting four vault titles last season and Lambert owning a pair of 10s on the event in her career. Breen and Williams will also be in the vault lineup this season. Breen didn't vault in competition until the Masters Classic last February, but proceeded to win the event and post solid scores the rest of the way. Schweihofer figures to slot into the vault lineup as well, but the final spot is up for grabs. Orel gained valuable experience on vault last season, while Chung or one of the other talented freshmen could be featured in the lineup in 2017. Blanske won first-team All-America honors and the Big Ten championship on vault in 2016, but the Huskers should field a strong vault lineup once again.

"The optimistic thing for us going into this season is, we simply have more bodies and more depth on vault this season," Miller said. "This summer, the girls have put forth a great effort, so as they say, 'so far so good,' and we'll see how that carries through. Right now, simply having more bodies and an attitude of wanting to improve and willing to upgrade their tumbling and their vaulting is pretty exciting for me as a coach."

NU'S BARS SQUAD WILL BE SOLID AGAIN

Uneven bars will again be a strong area for the Huskers, with multiple veterans on the event returning in 2017. Laeng should lead the way on bars, as she is healthy from an injury she suffered on the event at the NCAA Championships last season. She was the co-champion on bars at the 2015 Big Ten Championships. Breen, Crouse, Lambert and Orel are strong contenders for the bars lineups in 2017, as each scored above 9.85 last season. Orel posted the Huskers' top bars score at the NCAA Championships. Williams has the potential to be among Nebraska's best bar workers, but her recovery from offseason shoulder surgery could keep her out of the bar lineups in 2017. Williams was in the bar lineups in every meet in 2016. The Huskers must look to replace the consistency of Blanske and Madison McConkey, but Epperson, Schweihofer and Shows could slot into the bars lineups at different points this season. Hassel and Houchin also bring strong bars experience from their club careers.

"We lost two bar workers to graduation, but having said that, I believe there's more depth on bars right now than we've had in a while," Kendig said. "I think at the end of the day, we'll have six pretty good bar workers. Even with some of the injuries we've had, I still feel like our depth is pretty good on bars."

HUSKERS HOPE TO DAZZLE ON BEAM THIS SEASON

The Huskers were one of the top beam squads in the country last season, and the potential is there for NU to have another strong beam lineup in 2017. The Huskers must replace the solid routines that Blanske and McConkey gave throughout their careers, but Williams and Breen should pick up the slack, with each scoring above 9.90 in 2016. Williams earned eight individual event titles on beam a season ago, while Breen picked up three beam titles of her own. Laeng, Orel and Schweihofer figure to fit into the beam lineups this season, and Lambert and Epperson bring experience in the event. Kuo and Shows both provided exhibition routines on beam last season, and the quartet of freshmen should provide valuable depth on the event this season.

"Beam has been consistently probably the event with the most depth on it on a yearly basis," Brink said. "We lost Maddie and Hollie, and having that maturity and experience is going to be something that we have to look to fill. How that develops this season is going to be how the ball gets rolling this year, and hopefully we start out on a strong foot and beam can be the event that can help make a difference."

HUSKERS LOOK TO FINISH STRONG ON FLOOR

The Huskers' floor lineup is packed with potential heading into the 2017 season. Gone is Blanske, who won two All-America awards on floor in her career, but seven Huskers who provided floor routines return in 2016 and multiple newcomers could contribute as well. Lambert was an All-American on floor in 2015, but injuries hampered her success in 2016. She looks to bring a powerful routine to the lineup this season. Williams and Laeng each earned event titles on floor last season, while Breen, Orel, Schweihofer and Crouse return experience on the event. Epperson is also a strong contender on the event, as are each of the four freshmen.

"It will be nice having Ashley back in the lineup her senior year," Miller said. "She's very explosive, very powerful on floor. She's got a great routine, gets the crowd energized, so if we can keep her healthy, I think that's going to be a great asset. We lost Hollie, but the team is working hard and I think the transition is going to be good. Hopefully we'll have a great floor crew this year."



Nebraska's junior class of (from left to right) Danielle Breen, Grace Williams and Abbie Epperson will bring leadership and experience to multiple lineups for the Big Red in 2017.

GUIDE TO WOMEN'S GYMNASTICS

Six gymnasts from each team compete on each of the four events. The team score is obtained by adding the five highest scores on each event. Common deductions are landing deductions. One tenth is taken away for each step that the gymnast takes, while half a tenth is taken for a small hop, and two tenths are deducted for a large hop, step or jump. Other deductions include bent arms, legs, toes or leg separation. Falls that occur are deducted five tenths each time. Finally, a gymnast can receive a neutral deduction on balance beam and floor exercise. Neutral deductions are one tenth and are received for being over time on beam and floor and for stepping out of bounds on the floor exercise. They occur each time a gymnast violates these rules. Each event, with the exception of vault, has a series of four (bars), five (beam) and four (floor) special requirements (SRs), and omission of any of these requirements results in a two tenths deduction from the start value.

START VALUES

Start value for college: 9.5, extra .5 earned through bonus

- All judges determine start value
- It is not mandatory that the start values agree

BONUS

Special Connections

- Achieved through unique and difficult combinations
- Special connections have a value of 0.10 or 0.20.
- Bonus points for special connections will be awarded only for good technical presentation

Additional "D/E"

- A maximum of 0.40 may be awarded as bonus points for additional "D/E"
- Additional "D" elements will receive 0.10 bonus points
- Additional "E" elements will receive 0.20 bonus points

VAULT

Vault requires speed, quickness and explosive power. Unlike the other events, each vault has its own start value. Deductions are taken from the start value for technical errors in the pre-flight (approach), the block (the rise from the horse), the post-flight (height and distance from the horse) and the landing. Each gymnast will perform only one vault, but has a maximum of three attempts to go over the vault table one time.

Special Requirements

- Must touch the vault table with both hands
- Must land on feet first

UNEVEN BARS

A bars routine must contain at least two bar changes for the first two SRs. A bar change is when the gymnast moves from the high bar to the low bar or vice versa. It must also contain two release moves. A release move is defined as when the gymnast lets go of the bar with both hands and flips or twists and regrasps either bar. Uneven bar routines must contain change of direction that is at least 180 degrees or more for the fourth SR. The final SR is a dismount. A bar routine must contain at least 10 skills.

Special Requirements

- At least two bar changes
- \bullet Two flight elements (minimum of two different "C" elements or a "D" and "B")
- One element with LA (longitudinal axis) turn, minimum of "C"
- A "C" dismount

BALANCE BEAM

A gymnast works to move on the beam like they would when performing on the floor. The beam is 16 feet long, four feet high and four inches wide. Performing on the beam requires precise movement and intense concentration. A beam routine cannot be more than 90 seconds. The first SR a beam routine must contain is a tumbling series. It must also contain a dance series of two leaps and/or jumps, one of which must have a value of "C" or higher. The gymnast must complete a turn of at least 360 degrees for the third SR. The fourth SR is a leap with large amplitude, which may be part of the dance series or on its own. Finally, the gymnast must dismount the beam as the final SR.

Special Requirements

- One acro series with a minimum of two flight elements (both must start and finish on the beam; one element must be a "C" with or without hand support)
- One dance series of two or more elements (one element at least "C" or higher)
- Minimum of 360 degree turn no hand support permitted
- One leap, jump or hop requiring a 180 degree split (front or side)
- "C" dismount or "B" dismount preceded by and directly connected to any "C" element (acro/dance)

FLOOR EXERCISE

Floor exercise is a combination of dance and tumbling to music on a 12 meter by 12 meter space. The duration of a floor routine should be between 70 and 90 seconds. A floor routine must contain at least two tumbling passes (first SR), one of which contains two saltos (second SR). It must also contain three different saltos within the two tumbling passes (third SR). The final SR is that the routine contains a dismount commensurate with the rest of the routine.

Special Requirements

- One tumbling series with two saltos, same or different
- Three different saltos within the exercise
- Dance series with a minimum of two elements (one "C" element or higher)
- "C" dismount or "B" dismount preceded by and directly connected to any "C" element (acro/dance



THIS IS NEBRASKA



THIS IS NEBRASKA GYMNASTICS

ebraska gymnastics has built a reputation as one of the nation's elite programs. The Huskers are one of only seven teams to qualify for the Super Six Finals at least 10 times in the last 23 seasons.

The Huskers have won 14 conference titles in the past 23 years, while advancing to the NCAA Championships 18 times during that span. Overall, NU has won 23 conference titles and qualified for 24 NCAA Championships.

But winning titles is just a small part of Nebraska's all-around success. Husker gymnasts have captured 15 CoSIDA Academic All-America honors and have won the most prestigious academic honors the NCAA has to offer - including the NCAA Today's Top Ten Award and the AAI Award.

Husker gymnasts are also outstanding citizens who regularly volunteer their time to give back to the community and prepare for success in life after sports.

The 2011 Nebraska women's gymnastics team (main photo) finished fourth at the 2011 NCAA Championships in Cleveland, Ohio, tying the highest finish in school history.

The 2012 Nebraska women's gymnastics team (top right) captured the Big Ten championship in its first season as a conference member.

The 2014 Huskers (middle right) captured the Big Ten regular-season championship, before finishing sixth at the 2014 NCAA Championships in Birmingham, Ala.

Emily Wong (bottom right) captured CoSIDA Academic All-America honors for the Huskers in 2013 and 2014. Wong was also an 11-time All-American for Nebraska.

Richelle Simpson (bottom middle) made history in 2003 when she became Nebraska's second NCAA all-around champion and first NCAA floor champion, while leading the 2003 Huskers to a fourth-place finish at the NCAA Championships.

In 2000, Heather Brink (bottom left) became Nebraska's first NCAA all-around champion and Nebraska's second NCAA vault champion.



HOME OF THE HUSKERS



HEAD COACH DAN KENDIG



The all-time winningest women's gymnastics coach in program history, Nebraska Head Coach Dan Kendig enters his 24th season as the head coach of the Huskers in 2016. Since 1994, Kendig squads have combined to win two Big Ten team championships, one Big Ten regular-season team championship, nine Big 12 team championships and three Big Eight team championships. Under Kendig, the Huskers have made 18 NCAA Championships appearances and have qualified for 11 NCAA Super Six finals. He has coached 142 All-Americans and five individual national champions.

23 SEASONS AS NEBRASKA'S HEAD COACH, MAKING HIM THE LONGEST-TENURED WOMEN'S GYMNASTICS COACH IN PROGRAM HISTORY

CONFERENCE TEAM TITLES IN THE BIG EIGHT, BIG 12 AND BIG TEN

INDIVIDUAL NATIONAL CHAMPIONS

142 ALL-AMERICA AWARDS


INDIVIDUAL CONFERENCE CHAMPIONS

"Nebraska Gymnastics has and always will be an incredibly strong and exceptional program. I'm forever thankful and proud to have gotten the chance to be a small part of its history. There was an incredible hospitality and friendliness that came with being part of the Husker family. The support that was given to me by my coaches, teammates, athletic staff, academic staff and the community throughout my years there was unparalleled to anything else I've ever experienced."

> Richelle Simpson, 2005 NCAA Top Eight Award Winner

COACHING STAFF





CHAMPIONSHIP FACILITIES


From training facilities to competition venues, Nebraska's athletic facilities are second-to-none across the collegiate landscape. From Memorial Stadium to Pinnacle Bank Arena and the Bob Devaney Sports Center, Huskerstudentathletes have the benefits of training and competing in some of the nation's finest facilities. Fans around the country follow the Huskers with amazing passion across all sports. In 2015-16, Nebraska finished second in the nation in attendance across its seven primary team sports, attracting more than 1.3 million fans to its home stadiums and arenas. Overall, 10 of Nebraska's sports ranked among the top-15 nationally in attendance in 2015-16.

MEMORIAL STADIUM





N NEBRASKA WOMEN'S GYMNASTICS N





HENDRICKS TRAINING COMPLEX



SID AND HAZEL DILLON TENNIS CENTER



HAWKS FIELD AT HAYMARKET PARK PINNACLE BANK ARENA

NATIONAL POWERS





Ryan Boldt helped the Huskers advance to the 2016 NCAA Tournament. The two-time CoSIDA Academic All-American was chosen in the second round of the 2016 MLB Draft by the Tampa Bay Rays. Tierra Williams earned a trio of All-America awards in 2016. She finished fifth in the triple jump at the NCAA Indoor and Outdoor Championships. She also swept the Big Ten indoor and outdoor titles in the triple and long jumps. Nick Percy captured the 2016 NCAA discus crown. The twotime All-American from Ventnor, England, also won the Big Ten discus title to help the Husker men sweep the Big Ten indoor and outdoor championships. MJ Knighten claimed first-team All-America honors at third base while helping the Nebraska softball team advance to the 2016 NCAA Regional final. Knighten hit .376 with 21 homers and 60 RBIs in 55 games.

Julia Bond earned first-team All-America honors by leading the Nebraska bowling team to an NCAA runner-up finish in 2016. Bond was the Most Outstanding Bowler in powering NU to the 2015 NCAA team title.

BIG TEN LEADERS

DE 2016 MEN'S INDOOR TRACK & CHAMPINS

The Nebraska men's track and field team swept the Big Ten indoor and outdoor titles, giving the Big Red their first sweep since 2004. A total of 19 Huskers combined for 24 All-America awards in men's and women's track and field in 2016.



YNON

TJ Dudley (184 pounds) took second at the 2016 NCAA Wrestling Championships. NU's Male Athlete of the Year, Dudley helped the Huskers to eighth place for their 20th top-10 team finish in history. Kadie Rolfzen captured first-team All-America honors as an outside hitter while leading the Nebraska volleyball team to the 2015 NCAA title. Rolfzen, a three-time All-American, was Nebraska's Female Athlete of the Year. Shavon Shields earned secondteam All-Big Ten honors after averaging 16.8 points and 5.1 rebounds in 2015-16. Nebraska's Male Student-Athlete of the Year, Shields was a two-time first-team CoSIDA Academic All-American.

NEBRASE

3

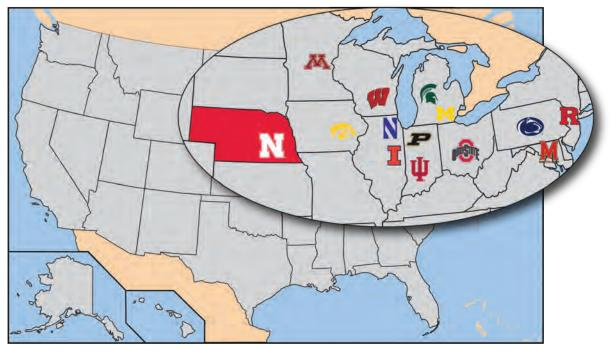
A six-time All-American and twotime Big Ten champion for the Nebraska women's gymnastics team in her career, Hollie Blanske took third on vault at the 2016 NCAA Championships to help the Huskers finish eighth.

NATION'S BEST FANS

Nebraska was the only NCAA Division I program to rank in the top 15 nationally in attendance in football and men's basketball in 2015-16. In fact, Nebraska ranked in the top 15 in attendance across 10 sports and drew well over 1.3 million fans in 2015-16.

VOLLEYBALL	1 ST
M. GYMNASTICS	2ND
BASEBALL	8 тн
WRESTLING	10 TH
FOOTBALL	11 ™
M. BASKETBALL	11 [™]
W. BASKETBALL	12 тн
SOCCER	13 [™]
W. GYMNASTICS	15 [™]
SOFTBALL	15 ^{тн}

BIG TEN EXPANDS NATIONAL EXPOSURE




On July 1, 2011, the University of Nebraska became an official member of the Big Ten Conference, increasing the Big Ten's membership to 12 institutions for the first time in conference history. The addition of Nebraska marked the Big Ten's first expansion since Penn State joined the conference in June of 1990. The nation's oldest conference continued to grow with the addition of Maryland and Rutgers in the summer of 2014. The Big Ten Conference is a union of 14 world-class academic institutions – who share a common mission of research, graduate, professional and undergraduate teaching and public service. The conference's 100-plus years of history, strong tradition of competitive intercollegiate athletic programs, vast and passionate alumni base, and consistent leadership in innovations position the Big Ten and its entire community firmly on the Big Stage.

The Big Ten has sustained a comprehensive set of shared practices and policies that enforce the priority of academics and emphasize the values of integrity, fairness and competitiveness in all aspects of its student-athletes' lives, with the ultimate goal of ensuring that each individual has the opportunity to live a Big Life.

Big Ten Conference Highlights

- Big Ten universities provide approximately \$200 million in direct financial aid to nearly 9,500 student-athletes on 350 teams across 42 sports.
- The Big Ten sponsors 28 official conference sports, 14 for men 14 for women, including the debut of lacrosse in 2015.
- Big Ten programs have combined to win more than 450 team and 1,800 individual national championships
- Big Ten leads all conferences in Academic All-Americans with over 1,600, including more than 45 in 2015-16
- Nearly 1,550 Big Ten student-athletes and coaches have participated in the Olympics, winning at least 500 medals, including nearly 270 gold.
- The Big Ten leads all conferences with more than 5.7 million living alumni and 520,000 students.



Big Ten Women's Gymnastics Facts

- Nebraska won back-to-back Big Ten titles in 2012 and 2013. In its first season of conference competition in 2012, the Huskers snapped Michigan's streak of five straight Big Ten women's gymnastics crowns. Nebraska became just the third school since 1991 to win a Big Ten women's gymnastics team title, joining Michigan (19) and Minnesota (3).
- In 2016, Nebraska finished second in the Big Ten before qualifying to NCAA Regionals in Iowa City, Iowa and the NCAA Championships in Fort Worth, Texas.
- In 2012, Nebraska's Dan Kendig was named the Big Ten Coach of the Year in the Huskers' inaugural conference season, while Jessie DeZiel captured Big Ten Freshman-of-the-Year honors. In 2013, Emily Wong won her second straight Big Ten all-around title, before being named Big Ten Gymnast of the Year in 2014.
- In its sixth season in the Big Ten, Nebraska will be one of 10 conference schools competing in women's gymnastics, including Illinois, Iowa, Maryland, Michigan, Michigan State, Minnesota, Ohio State, Penn State and Rutgers.
- Michigan leads the league all-time (dating back to 1982) with 22 team crowns, while Minnesota (5), Ohio State (5), Nebraska (2) and Illinois (1) have also claimed top honors. Iowa, Maryland, Michigan State, Rutgers and Penn State have never won Big Ten women's gymnastics titles.
- At least one Big Ten Conference team has finished among the top 10 teams at the NCAA Championships for 22 consecutive seasons (since 1992). Michigan owns 20 top-10 NCAA finishes over the past 21 years, including a Big Ten-best tie for second in 1995. Penn State has added six top-10 showings over the past 25 years, including a fourth-place finish in 1992. Nebraska took eighth at the NCAA Championships in 2016.
- Nebraska leads the Big Ten with 24 all-time NCAA Championship appearances. Michigan (23), Penn State (8), Ohio State (7), Illinois (5), Iowa (3), Michigan State (2) and Minnesota (2), have also represented the Big Ten at the NCAA Championships.

BIG TEN NETWORK



The Big Ten Network brings unprecedented coverage to women's athletics across the conference, including Nebraska women's gymnastics. The Chicago-based network is also bringing increased national exposure to Nebraska student-athletes, like Grace Williams (pictured above), across all sports.

Big Ten Network



Headquartered in Chicago, the Big Ten Network is the first internationally distributed television network dedicated to covering one of America's premier collegiate conferences.

With more than 400 live sports events, and virtually all of them in high definition, the Big Ten Network is the ultimate destination for Big Ten

fans and alumni across the country. The network is on the air 24 hours a day, 365 days a year.

The network is available to an estimated 60 million households. The network is carried by all major cable, satellite and telecommunications providers and BTN2Go is also available on smartphones, tables and the internet.

Big Ten Network Facts

- The Big Ten's media agreements with BTN, ABC/ESPN, CBS, FOX and NBC Sports Network provide the conference with more than 1,200 events that are produced and distributed nationally on an annual basis.
- In 2006, the Big Ten created the first national conference-owned television network devoted to the athletic and academic programs of a single conference. The Big Ten Network launched on Aug. 30, 2007, and became the first new network in cable or satellite television history to reach 30 million homes in its first 30 days.
- Since the current media agreements began in 2007-08, every home football and men's basketball game has been produced while women's basketball has received more coverage than any other conference.
- The Big Ten's new media agreements have resulted in the broadcast of nearly 1,200 events nationally and regionally on an annual basis, compared to 300 events in the final year of the previous agreements.

"The Big Ten gives our gymnasts amazing opportunities to strive for excellence both in competition and in the classroom. The quality of gymnastics in the Big Ten Conference keeps getting stronger and stronger. We are excited about the potential of our team in such a tradition-rich conference."

Nebraska Head Coach Dan Kendig

ATHLETIC MEDICINE



ATHLETIC MEDICINE

Providing expert care to more than 600 Husker student-athletes, Nebraska features one of the most well-trained and highly skilled athletic medicine staffs in the country. Under the guidance of Director of Athletic Medicine Dr. Lonnie Albers, Head Athletic Trainer and Physical Therapist Jerry Weber, the 2016-17 Nebraska athletic medicine staff consists of five doctors, 14 full-time athletic trainers, seven graduate assistant athletic trainers, two full-time in-house athletic psychologists and sports psychiatry consultants who work directly with student-athletes.

Nebraska's medical facilities have long been among the nation's best, and NU's athletic medicine center within the Tom and Nancy Osborne Athletic Complex will keep the Huskers on the front line of technology for decades to come. In addition to Nebraska's North Stadium facility, Haymarket Park, the Bob Devaney Sports Center, Pinnacle Bank Arena and the Nebraska Soccer and Tennis Complex all feature athletic medicine areas. The Devaney Center's Athletic Medicine facility underwent an extensive expansion as part of the Hendricks Training Complex addition in 2011.


CARING FOR HUSKERS



Nebraska uses advanced equipment to help athletes recondition after injury.



Nebraska's Athletic Medicine Center features a hydrotherapy area that includes a three-level laned pool. The Hydroworx 1000 Treadmill Pool is equipped with two cameras underwater for evaluation and assessment.



The hot and cold plunge tanks in the Holthus Family Hydrotherapy area help the Huskers recover after workouts and injuries.



Nebraska's on-site medical services for student-athletes rank among the nation's best. Dr. Lonnie Albers, Head Athletic Trainer Jerry Weber (pictured) and the Athletic Medicine staff have their own X-ray equipment at Memorial Stadium.


ACADEMIC SUCCESS

Nebraska increased its nation-leading total of CoSIDA Academic All-America awards to 325, adding five Huskers in 2015-16. Senior guard Shavon Shields (Olathe, Kan., Biological Sciences) earned his second consecutive first-team Academic All-America award in men's basketball before being named Nebraska's Male Student-Athlete of the Year. Shields (pictured right with Director of Athletics Shawn Eichorst) was also a member of the Allstate NABC Good Works Team for his outstanding community service. He was joined by Nebraska Female Student-Athlete-ofthe-Year Mattie Fowler (Tucson, Ariz., Finance) as a first-team Academic All-American in 2015-16. Fowler (pictured below) was the President of the Nebraska Student-Athlete Advisory Board in 2014-15. She and Shields were Nebraska's Big Ten Medal of Honor winners in 2015-16.

The Nebraska men's track and field team continued its extraordinary run of CoSIDA Academic All-America success with three-time first-team honoree Levi Gipson (Lincoln, Neb., Nutrition, Exercise and Health Science) and fellow first-team award winner Cody Rush (Grand Island, Neb., Nutrition Science). Rush, who earned second-team CoSIDA Academic All-America accolades in 2014, joined baseball outfielder Ryan Boldt (Red Wing, Minn., Nutrition Science) as a two-time honoree. Boldt also earned thirdteam recognition in 2015.

Graduation is the ultimate achievement, and 109 Husker student-athletes earned undergraduate and graduate degrees in three commencement exercises at Pinnacle Bank Arena in 2015-16.





A lotator 109 Nebraska student-anteres earned then degrees in 2015-10, including ozini May 2010, 39 in December 2015 and eight in August 2015. Jessie DeZiel (above left) earned her bachelor's degree as a nutrition, exercise and health science major from Nebraska in May of 2016. A nine-time All-American, DeZiel was Nebraska's Female Student-Athlete of the Year in 2015. Desiré Stephens (above right) earned her degree from Nebraska in December of 2015 after majoring in advertising and public relations. The Omaha, Neb., native was a Big Ten Distinguished Scholar and a Nebraska Heart & Soul Award winner as one of the most committed Huskers across all sports to community service.

HONORING ACHIEVEMENT



Eight Huskers earned Outstanding Scholar Awards in 2015-16. The seniors with 3.900 GPAs or better were Melanie Blum (Track and Field), Michaela Cunningham (Swimming and Diving), Levi Gipson (Track and Field), Lane Hovey (Football), Ryan Irick (Men's Gymnastics), Katie Kraeutner (Soccer, pictured above), Ethan Lottman (Men's Gymnastics) and Cody Rush (Track and Field).



In 2015-16, 109 Huskers earned their college degrees including senior track and field standout Levi Gipson. Gipson became just the second three-time first-team CoSIDA Academic All-American across all sports at Nebraska, while adding prestigious NCAA and Big Ten Postgraduate scholarships worth a total of \$15,000. Gipson was also a seven-time All-American.



Nebraska student-athletes regularly earn prestigious postgraduate scholarships from the Big Ten and NCAA. That tradition continued in 2015-16, as two-time CoSIDA Academic All-American Cody Rush earned a \$10,000 Wayne Duke Postgraduate Scholarship from the Big Ten before claiming an NCAA Postgraduate Scholarship worth \$7,500. Rush was also an 11-time All-American on the track.



Junior outfielder Ryan Boldt earned his second CoSIDA Academic All-America award in 2016, after helping the Nebraska baseball team to the NCAA Tournament. Boldt, who was a member of the Golden Spikes Award Midseason Watch List, was a second-round pick of the Tampa Bay Rays in the 2016 Major League Baseball Draft.

2015-16 ACADEMIC HIGHLIGHTS

325 All-Time CoSIDA Academic All-Americans (leads nation across all sports)
107 Football CoSIDA Academic All-Americans (leads all sports, all time)
37 Volleyball CoSIDA Academic All-Americans (leads all women's sports, all time)
30 Softball CoSIDA Academic All-Americans (No. 3 among all women's sports, all time)
43 Men's & Women's Track & Field/Cross Country CoSIDA Academic All-Americans (leads nation since CoSIDA added team in 2002)

Five CoSIDA Academic All-Americans in 2015-16 (4 first-team, 1 third-team)

First Team: Mattie Fowler (Softball) Levi Gipson (Men's Track & Field) Cody Rush (Men's Track & Field) Shavon Shields (Men's Basketball) Third Team: Ryan Boldt (Baseball)

NCAA Postgraduate Scholarships (\$7,500) Levi Gipson (Men's Track & Field) Cody Rush (Men's Track & Field)

Wayne Duke Postgraduate Scholarship (\$10,000) Cody Rush (Men's Track & Field)

Big Ten Postgraduate Scholarships (\$7,500 each) Melanie Blum (Women's Track & Field) Levi Gipson (Men's Track & Field)

Arthur Ashe Jr. Sports Scholars Award (31)

Oladapo Akinmoladun (Men's Track & Field), Paula Andrie (Women's Track & Field), Lia Baldo (Soccer), Alexandra Bilunas (Swimming & Diving), Julia Bond (Bowling), Jasmine Cincore (Women's Basketball), Kristen Dowell (Women's Track & Field), Jordan Ehly (Swimming & Diving), Jerald Foster (Football), Francesca Giganti (Swimming & Diving), Briana Holman (Volleyball), Danielle Jones (Women's Track & Field), Harrison Jordan (Football), Mackenna Maddox-Herr (Women's Tennis), Gazmine Mason (Bowling), Sydney Miramontez (Soccer), Sanjaya Roy (Men's Gymnastics), Givens Price (Football), Christian Sanderfer (Men's Track & Field), Tristen Sharp (Women's Track & Field), Shavon Shields (Men's Basketball), Morgan Smith (Women's Track & Field), Rachel Theriot (Women's Basketball), Toni Tupper (Women's Track & Field), Kevin Williams (Football), Tierra Williams (Women's Track & Field), Aaron Wong (Men's Golf), Dedrick Young (Football).

Male Student-Athlete of the Year

Shavon Shields, Men's Basketball Female Student-Athlete of the Year

Mattie Fowler, Softball

Big Ten Medal of Honor Winners Mattie Fowler (Softball) Shavon Shields (Men's Basketball)

- Big Ten Sportsmanship Award Winners Austin Wilson (Wrestling)
- Tierra Williams (Women's Track & Field) Herman Team GPA Award Winners
- Men's Tennis Team (3.418 GPA) Women's Swimming & Diving Team (3.581 GPA)

Life Skills Award of Excellence Team Winners Baseball Volleyball

- **685 Nebraska Scholar-Athlete Honor Roll Selections** Fall (356), Spring (329) (3.0 GPA or above)
- **209 Academic All-Big Ten Selections** (Letterwinner with a 3.0 GPA or above)
- 109 Husker Graduates
- 8, August 2015; 39, December 2015; 62, May 2016
- 91 Perfect 4.0 GPA Semesters
- Fall (38), Spring (53)
- 67 Nebraska Big Ten Distinguished Scholars 3.7 GPA or better, 2015-16



THE ACADEMIC EXPERIENCE



@HUSKERSWGYM





N NEBRASKA WOMEN'S GYMNASTICS N

"What's so special about Nebraska is the people and the staff at the University of Nebraska truly care for people and want them to succeed," she said. "They surround you like family, celebrating each individual, and will provide many tools and resources for you to achieve your academic and athletic goals. Realizing the importance of individuals working together as a team, they teach and support you in becoming a better version in yourself."

Heather Brink, 2000 Honda Award Winner 2016 Nebraska Athletics Hall of Fame Inductee

The athletic academic unit, located in the Dick and Peg Herman Family Student Life Complex, provides personal and academic support to ensure that student-athletes will get the most out of their years as Huskers. Featuring one of the most innovative and comprehensive academic support systems in the country, Nebraska is dedicated to helping its student-athletes become outstanding leaders in their chosen fields. The academic support team is composed of 14 full-time staff members and is certified by the National Association of Academic Advisors for Athletics (N4A).

ACADEMIC COUNSELING

Seven academic counselors, three learning specialists and two assistant academic counselors are in place to monitor daily academic progress, receive consistent course feedback, assist with the advising/registration process and monitor continuing eligibility and progress toward graduation.

TUTORIAL SUPPORT

A tremendous resource for all academic abilities, unlimited tutorial support from approximately 120 tutors on staff is available from day one up to college graduation in all subject areas. The tutorial program is certified as a model tutoring program by the College Reading and Learning Association.

STUDY HALL

Nebraska's study hall program is housed in the D.J. Sokol Enrichment Center within the Student Life Complex. Student-athletes attend a supervised, flex-time study hall that features day, evening and weekend hours. Student-athletes are required to complete a specific number of study hours each week as determined by their academic counselor and/or coach. Additional performance-based or tutor-based study hall also may be determined by the academic counselor.

MENTORING

Academic support staff serve as mentors to all incoming student-athletes and a select group of returning student-athletes. Student-athletes meet with their mentor weekly to develop time management skills, gather and report academic progress information, and discuss academic success strategies.

EDUCATIONAL ASSESSMENTS

Assessments are administered upon the request of the student-athlete, academic counselor, or coach. Learning specialists are available to administer and score informal assessments, which include a reading comprehension and a writing assessment. When more in-depth assessments are necessary, referrals are made to a consulting psychologist who conducts the assessments. If it is determined a student-athlete has a learning disability or another medical condition that impedes the student from reaching their academic potential, appropriate accommodations are implemented by the Office of Services for Students with Disabilities.

STUDENT-ATHLETE ORIENTATION

Each new student-athlete attends an orientation at the beginning of their academic career. Student-athletes are introduced to staff, faculty, administrators, and a variety of resources that help facilitate the transition into college while enhancing awareness of support services in the Athletic Department and across campus.

PERSONAL COUNSELING

Student-athletes will find a supportive and caring environment at Nebraska. Transitional issues, stress management, time management, academic focus and problem resolution are all addressed in a proactive manner throughout the year. If necessary, counseling referrals are also made to designated practitioners.

COMPUTER RESOURCES

The Herman Student Life Complex has two computer labs for student-athletes. The Scott Technology Center features two tech tables for use on group computer projects and group study sessions. Additionally, each student-athlete is provided a laptop for use throughout their academic career at Nebraska.

Top: The grand entrance to the Dick and Peg Herman Family Student Life Complex welcomes student-athletes to Memorial Stadium. The entrance highlights the achievements of many current student-athletes across all sports, while also featuring the trophies won by Nebraska's nation-leading 17 NCAA Top Ten Award winners.

Bottom left: Construction was completed in the fall of 2010 on the Nebraska Student Life Complex, which nearly tripled the size of NU's previous academic space. The Dick and Peg Herman Family Student Life Complex also features a new technology center and a dedicated Life Skills area and the Papik Computer lab (left).

STUDENT-ATHLETE LIFE

In May of 2016, 20 Husker student-athletes, a Nebraska letterwinner alum and and four staff members participated in a service trip abroad to the Dominican Republic. The Huskers spent time with members of the community of Las Pajas to create a local sports court and create a mural at a community center.

In August of 2014, the NCAA Division I Board of Directors restructured the way member institutions and conferences, including the Big Ten, govern themselves. Nebraska has a great history and tradition of providing unmatched benefits and support to student-athletes. However, this change in governance, and subsequent legislation, paved the way for Nebraska to enhance the benefits and experiences for student-athletes. A few examples of these enhanced benefits are:

- All scholarship student-athletes across all sports have their scholarship calculated based on the full cost of attendance.
- Each student-athlete is offered an Apple MacBook Air laptop computer to enhance their learning opportunities.
- Nebraska has increased resources and support in all academic and performance related areas including but not limited to Academic Services, Life Skills, Athletic Medicine, Athletic Training, Strength and Conditioning, Nebraska Athletic Performance Laboratory, Nutrition and Dining Services (Training Table) and Sports Analytics.
- Nebraska created the first-known Post-Eligibility Opportunity (PEO) program, where every studentathlete graduate who has exhausted their athletic eligibility has the opportunity to pursue (with Nebraska support) an internship, participate in a study abroad program or attend graduate school.



HUSKERS FOR LIFE

Nebraska Associate Head Coach Heather Brink was inducted into the Nebraska Athletics Hall of Fame in 2016. A two-time NCAA Champion, Brink earned 11 All-America honors as a Husker and was the recipient of the 2000 Honda Award as the nation's top female collegiate gymnast.



RED CARPET EXPERIENCE

Nebraska gymnasts Megan Schweihofer (left) and Grace Williams (right) pose together on the red carpet at Nebraska's "A Night at the Lied," the annual academic and life skills awards banquet in April of 2016. Both Schweihofer and Williams were named to the Tom Osborne Citizenship Team for their work in the community in 2016.

EXPERIENCE THE WORLD

SERVICE TO A MUCH LARGER COMMUNITY

The Nebraska Life Skills program offered its second service trip abroad in 2016, taking 20 student-athletes to the Dominican Republic to help the community of Las Pajas. Student-athletes from across Nebraska's 24 varsity sports participated in the memorable trip.





SUCCESS IN COMPETITION, CLASSROOM, COMMUNITY

The Nebraska women's gymnastics team is committed to succeeding in the gym, in the classroom and in the community. The Huskers were honored for athletic, academic and community achievement at the Big Ten Championships Banquet, held at Nebraska's Memorial Stadium prior to the Big Ten Championships at the Bob Devaney Sports Center in March.

NEBRASKA LIFE SKILLS

Regarded as the premier and most comprehensive Life Skills program in college athletics, the Husker program is committed to providing proactive education, resources and support throughout college and beyond, promoting total person development and preparation for life after sports. Five full-time staff members coordinate a wide array of services benefiting Husker student-athletes.

PROACTIVE EDUCATION

The Life Skills team organizes several orientations aimed at acclimating student-athletes to college life. Additionally, all incoming student-athletes attend the fall semester Husker Life Seminar. This interactive class promotes responsible decision-making, personal brand, financial literacy, leadership, involvement and service.

INDIVIDUAL MEETINGS

Every Nebraska student-athlete is assigned a Life Skills Coordinator who arranges individual meetings during the academic year to enhance personal and career development. The meetings help student-athletes identify a career focus and implement a plan to increase career marketability.

CAREER COMMITMENT

Annually, Nebraska Life Skills organizes a Student-Athlete Career, Networking Night and other career events aimed at connecting Huskers with companies desiring competitive, hard-working, accountable candidates. Athlete Network and Husker Hire Link provide opportunities to explore career opportunities across the country.

COMMUNITY OUTREACH

Nebraska student-athletes readily accept the role-model challenge, giving more than 2,500 hours annually to impact 25,000 across Nebraska. Outreach events include hospital visits, mentoring, school assemblies, statewide rallies (including the Sportsmanship 4 Life Pep Rally, Make-A-Wish, NFL Play 60 and Husker Heroes.

LEADERSHIP

Nebraska Life Skills provides student-athletes with opportunities to enhance leadership skills while distinguishing themselves from the competition. Studentathletes can participate in the Student-Athlete Advisory Committee, Uplifting Athletes or Husker Distinction Council. UNL offers more than 600 recognized student organizations allowing athletes to collaborate with campus leaders for common goals. Nebraska Life Skills funds and coordinates an annual one-week service abroad trip that allows 20 student-athletes to work toward a common goal while enriching cultural competencies.

RECOGNITION

In 2015-16, a record 347 Husker student-athletes were named to the Tom Osborne Citizenship Team for completing a minimum of six service projects in the calendar year. A host of other recognition opportunities at the institutional, Big Ten and NCAA levels that all reflect the high ideals, character and servant leadership nurtured through community involvement also are available.

POST-ELIGIBILITY OPPORTUNITIES

Effective December 2015 and beyond, student-athletes who letter and graduate have a three-year window to benefit from one of three post-eligibility opportunities (\$7,500 each). Upon completion of required seminars, graduates can either study abroad, complete an internship or begin graduate school within the University of Nebraska system.

DIVERSITY AND INCLUSION

The Life Skills program is responsible for all Diversity and Inclusion initiatives for Husker Athletics. The first Diversity and Inclusion Summit occurred in January of 2016 and reached all student-athletes and staff with a message of acceptance and unity.

WELCOME TO LINCOLN

One of the nation's largest 75 cities, Lincoln features many of the benefits of an urban setting and is only minutes away from the scenic beauty and wide open spaces of America's Heartland. The third-largest city in the Big Ten, Lincoln enables Nebraska student-athletes to enjoy the benefits of city life while residing in a community which is widely regarded as one of the top places to live in the United States.



LINCOLN'S NATIONAL RANKINGS

- Happiest U.S. City (LiveScience)
- Healthiest U.S. City (Center for Disease Control)
- Best Sport City (The Sporting News)
- Lowest Unemployment Rate (Bureau of Labor)
- Best Cities for Families (Child Magazine)
- No. 1 Overall Wellbeing (Gallup)
- No. 1 Quality of Life (State University of New York)
- No. 2 City in Quality of Life (Gallup)
- No. 7 Cleanest Air (CNN)
- No. 7 City for Business & Careers (Forbes)
- No. 8 Most Secure Places to Live (Sperling's)
- No. 8 Wallet Wellness/Affordability (WalletHub)
- Top 10 College Town (Relocate America)



Some of the artists who have played Pinnacle Bank Arena to huge crowds since it opened in 2013 include Katy Perry (pictured above), Jay-Z, Justin Bieber, Kenny Chesney, Lil' Wayne, Jason Aldean, Pink, Miranda Lambert, Paul McCartney, Blake Shelton, Pearl Jam and Carrie Underwood.

N NEBRASKA WOMEN'S GYMNASTICS N -





OMAHA, NEBRASKA

Nebraska's largest city, Omaha and its metro-area, is less than an hour's drive from Lincoln and has a population of approximately 900,000. Omaha is home to TD Ameritrade Park, the NCAA College World Series and the world-renowned Henry Doorly Zoo.

PROMINENT PEOPLE, NEBRASKA TIES

• Grover Cleveland Alexander, Major League Baseball Hall of Fame pitcher • Fred Astaire, dancer and actor • Max Baer, boxer • Marlon Brando, Academy Award-winning actor • William Jennings Bryan, U.S. Secretary of State, U.S. Representative, Democratic Party nominee for president 1896, 1900, and 1908



• Warren Buffett, investor; Forbes Magazine's 2008 Richest Man in the World • Richard N. Cabela, entrepreneur, founder of Cabela's sporting store • Johnny Carson, comedian • Joba Chamberlain, Major League Baseball pitcher • Dick Cheney, 46th U.S. Vice-president



• Adam DeVine, actor • Brian Duensing, Major League Baseball pitcher • Henry Fonda, Academy Award-winning actor • Bob Gibson, Major League Baseball Hall of Fame pitcher, St. Louis Cardinals



• Alex Gordon, Major League Baseball All-Star, Gold Glove winner, 2015 World Series Champion, Kansas City Royals · Amy Heidemann, Karmin lead singer · Marg Helgenberger, actress · Peter Kiewit, contractor, investor and philanthropist · Jaime King, actress · Ted Kooser, Poet Laureate of the United States and Pulitzer Prize winner · Larry the Cable Guy, comedian · Tyronn Lue, Head Coach, 2016 NBA Champion Cleveland Cavaliers · Malcolm X, civil rights leader · Nick Nolte, actor, producer · Alexander Payne, Academy Award-winning Director · Edwin Perkins, inventor of Kool-Aid, philanthropist · Andy Roddick, tennis star, 2003 U.S. Open Champion · Gale Sayers, Football Hall of Fame running back, Chicago Bears · Hilary Swank, two-time Academy Award-winning actress · Jack Sock, 2016 Olympic Mixed Doubles Gold Medalist



· Gabrielle Union, actress · James Valentine, Maroon 5 guitarist · Tony Watson, Major League Baseball All-Star, Pittsburgh Pirates

UNIVERSITY OF NEBRASKA

The University of Nebraska was chartered by the Nebraska Legislature in 1869 as the state's public university and land-grant institution. Founded in Lincoln, the University of Nebraska was expanded in 1968 into a state educational system now comprising four campuses under the guidance of a Board of Regents and a central administration. Nebraska, which joined the Big Ten Conference in 2011, is a member of the Big Ten Academic Alliance, a consortium of Big Ten universities and the University of Chicago, which has generated unique opportunities for students and faculty by sharing expertise, leveraging resources and collaborating on programs.

Discover more about the University of Nebraska at unl.edu



BIG TEN ACADEMIC ALLIANCE (BTAA)

As a member of the Big Ten, the University of Nebraska-Lincoln (UNL) is a member of the Big Ten Academic Alliance (BTAA), formerly the Committee on Institutional Cooperation, which is the academic consortium of the universities in the Big Ten Conference. The consortium was renamed on June 29, 2016. The BTAA includes all 14 Big Ten Institutions and the University of Chicago. The Big Ten Academic Alliances and the institutions together have annual research expenditures topping \$10.2 billion — more than the Ivy League and the University of California System combined — and they educate a total of nearly 600,000 students with approximately 50,000 full-time faculty members.

٩

HEF

111 3

99

UNIVERSITY OF NEBRASKA MISSION

As a land-grant university there are three primary missions of the University: teaching, research and service. UNL is the state's primary intellectual center providing leadership throughout the state through quality education and the generation of new knowledge.

UNL COLLEGES

- Agricultural Sciences and Natural Resources
- Architecture
- Business Administration
- Education and Human Sciences
- Engineering
 Hixson-Lied Fine and Performing Arts
- Journalism and Mass Communications
- Law

UNIVERSITY OF NEBRASKA

The University of Nebraska-Lincoln Van Brunt Visitors Center welcomes current, former and future Huskers to campus on a daily basis.

 70
 MASTERS PROGRAMS

 135
 UNL HAS STUDENTS FROM
135 COUNTRIES, AS WELL AS ALL 50 STATES

 149
 UNDERGRADUATE MAJORS

 611
 RECOGNIZED STUDENT ORGANIZATIONS

 25,897
 UNL ENROLLMENT (FALL, 2016)

 1944,6200
 LIVING ALUMNI

UNIVERSITY OF NEBRASKA

- NATIONAL RANKINGS • Rated among Top 100 Top National Universities (U.S. News & World Report)
- Rated among Top 50 Public National Universities (U.S. News & World Report)
- Rated among top 100 Best Values in Public Colleges (Kiplinger's Personal Finance)
- No. 2 Best Online MBA Programs for Veterans (U.S. News & World Report)
- No. 2 Best Online Graduate Education Programs for Veterans (U.S. News & World Report)
- No. 6 Best Online MBA Programs (U.S. News & World Report)
- No. 11 Best Online Graduate Education Programs (U.S. News & World Report)
- No. 17 Speech-Language Pathology Grad Schools (U.S. News & World Report)
- No. 20 Best College for Veterans (U.S. News & World Report)

2017 HUSKERS





HONORS & AWARDS

- Second-Team All-Big Ten (2016)
- Big Ten Co-Champion (2015: UB)
- Big Ten All-Championship Team (2015: UB; 2016: UB)
- Big Ten Co-Gymnast of the Week (1/11/16)
- Big Ten Event Specialist-of-the-Week (2/1/16)
- NACGC/W Scholastic All-American (2014, 2015, 2016)
- Big Ten Distinguished Scholar Award (2016)
- Academic All-Big Ten (2015, 2016)
- Nebraska Scholar-Athlete Honor Roll
- (Fall 2013, 2014, 2015; Spring 2014, 2015, 2016) • Nebraska HERO Leadership Award (2015)
- Tom Osborne Citizenship Team (2014, 2015, 2016)

CAREER HIGHS

VAULT

9.90 (2 times, last at Masters Classic, 3/1/15) BARS

9.95 (at Big Ten Championships, 3/21/15) BEAM

9.90 (2 times, last at Penn State, 1/16/16) FLOOR

9.925 (at B1G Five, 3/12/16)

ALL-AROUND 39.350 (at Arizona State, 1/8/16)

2017 (OUTLOOK)

"Jennie's been a great competitor for us for three years now. She's done a great job on all four events, and I think she's ready for this year and plans to have a great senior season." – Head Coach Dan Kendig

Jennie Laeng returns to Nebraska looking to cap her career by leading the Huskers back to the NCAA Championships in 2017. A strong all-around performer as a junior, Laeng will look to provide leadership and experience to the young Huskers as one of two seniors on the team in addition to her role as an allarounder.

2016 (JUNIOR)

Following a strong sophomore campaign, Laeng pushed through to compete as an allaround performer in her junior season. She was a consistent contributor on vault and was

N NEBRASKA WOMEN'S GYMNASTICS N —

JENNIE LAENG 5-7 | SENIOR | WEST MIDDLESEX, PENNSYLVANIA | OLYMPIC DREAMS

able to provide strong scores on uneven bars, balance beam and floor exercise for the Big Red in 2016, earning second-team All-Big Ten honors.

She was at her best to begin the season at Arizona State, winning each event and hitting a career-high score of 39.350 to win her first all-around title. She was named Big Ten Co-Gymnast of the Week on Jan. 11 for her performance.

Known for her beautiful uneven bars routine, Laeng earned Big Ten all-championship team accolades for her 9.90 bar routine at the championships. She produced career highs on beam with scores of 9.90 twice throughout the season and on floor with a 9.925 routine at the B1G Five meet in Columbus, Ohio.

Laeng was also named Big Ten Event Specialist of the Week on Feb. 1 after winning vault and bars titles in helping Nebraska take down third-ranked Michigan.


She continued her strong work outside of the gym, earning NACGC/W Scholastic All-America honors for a third time. Laeng also earned a Big Ten Distinguished Scholar Award in 2016. She was named academic AllBig Ten for the second-consecutive season, and was a member of the Nebraska Scholar-Athlete Honor Roll both semesters. Laeng also grabbed a spot on the Tom Osborne Citizenship Team for the third consecutive year.

2015 (SOPHOMORE)

Coming off a strong freshman campaign, Laeng provided the Huskers with solid routines to boost them to a top-10 national finish. As a three-event specialist, Laeng consistently contributed strong scores across the board and was especially prominent on bars.

At the 2015 Big Ten Championships, Laeng took home her first conference crown after posting a career-high 9.95 routine on bars. She also earned Big Ten all-championship team accolades, the only Husker to achieve such an honor. A strong vaulter, Laeng posted personal bests of 9.90 in the leadoff position twice in 2015. She also tallied a season-best 9.875 on beam twice.

Laeng continued to provide leadership in the classroom and the community in 2015,



earning the Nebraska HERO Leadership Award for outstanding service. Laeng was also one of six Huskers to earn NACGC/W Scholastic All-America honors in 2015. She was named academic All-Big Ten for the first time, in addition to earning spots on the Nebraska Scholar-Athlete Honor Roll both semesters and the Tom Osborne Citizenship Team in 2015.

2014 (FRESHMAN)

Laeng provided a surprising spark to the Husker lineup during the 2014 season. She started her freshman campaign outside of every Husker lineup and finished the season competing as a three-event specialist on vault, bars and beam. In her collegiate debut against Michigan, Laeng took second place on bars behind All-American Emily Wong by hitting a 9.875 and remained in the rotation for the rest of the season.

Laeng showed her prowess on bars early in the year, as she became one of the Huskers' most consistent performers on the event by

scoring a 9.80 or better seven times throughout the season. In addition, Laeng competed in the all-around competition three times, earning her best performance at the Big Ten Quad with a 39.325 to boost the Huskers' efforts to claim the Big Ten regular-season conference title.

She contributed important floor routines as well, recording her season-high 9.85 against Arkansas in the final home meet. Laeng capped her freshman season at the Super Six Finals where she notched a personal-best 9.90 on beam.

In the classroom, Laeng earned NACGC/W Scholastic All-America honors, and she earned a spot on the Nebraska Scholar-Athlete Honor Roll in the fall and spring semesters. She was also named to the inaugural Tom Osborne Citizenship Team for her work in the community.

BEFORE NEBRASKA

Laeng joined the Huskers after training with Olympic Dreams Gymnastics under coaches Gary and Dawn Toussaint. At the 2011 Junior Olympic National Invitational Laeng had a breakout performance taking the vault (9.575) and beam titles (9.575). Those titles as well as strong performances on floor and bars gave her the all-around title with a score of 37.100. Laeng was also the 2012 state bars champion in Pennsylvania. A competitor at the 2012 Junior National Championships, Laeng posted her best all-around score of 37.425.

PERSONAL

Laeng was born on June 2, 1995 in Sharon, Pa. She is the daughter of Jack and Joni Laeng, and has one sister, Jacalyn, and one brother, Scotty. In high school, she was a part of the National Honor Society, Honor Roll, Environmental Science Club and Student Council. Jennie is majoring in psychology and is a three-time NACGC/W

N NEBRASKA WOMEN'S GYMNASTICS N

Scholastic All-American. She earned a Big Ten Distinguished Scholar Award in 2016 and is a two-time academic All-Big Ten selection. Laeng is a six-time member of the Nebraska Scholar-Athlete Honor Roll. She earned a Nebraska HERO Leadership Award in 2015 and is a three-time member of the Tom Osborne Citizenship Team.

..........



- Second-Team All-American (2015: FX)
- Second-Team All-Big Ten (2015)
- Big Ten Event Specialist of the Week (1/26/15, 2/23/15)
- Academic All-Big Ten (2015, 2016)
- Nebraska Scholar-Athlete Honor Roll
- (Fall 2013, 2014; Spring 2015) • Tom Osborne Citizenship Team (2014, 2015, 2016)

CAREER HIGHS

VAULT 10.00 (2 times, last at Rutgers, 1/24/15)

BARS 9.875 (vs. Utah State, 3/6/16)

BEAM 9.825 (2 times, last at Masters Classic, 2/27/16)

FLOOR 9.95 (at UCLA, 2/21/15) ALL-AROUND

39.375 (vs. Penn State, 1/17/15)

2017 (OUTLOOK)

"I get the impression Ashley's on a mission. I feel like she's stepped up in a lot of areas. We're looking forward to a really good year from her. She's one of the most talented kids we've had walk on campus, and I think she's prepared to take that and put all the ingredients in to make that talent really come through and shine this year." – Head Coach Dan Kendig

Ashley Lambert returns to Nebraska with hopes of leading the Big Red back to the NCAA Championships as a senior in 2017. The All-American will look to provide leadership as one of two seniors on the team this season. She is a contender to see action on all four events and in the all-around in 2017.

2016 (JUNIOR)

After a record-breaking sophomore season, Lambert battled injuries and adversity in her junior campaign. Lambert achieved career highs on uneven bars with a score of 9.875 and on balance beam with scores of 9.825 twice in her junior season.

Continuing her strong work in the

N NEBRASKA WOMEN'S GYMNASTICS N —

ASHLEY LAMBERT 5-0 | SENIOR | NEWPORT NEWS, VIRGINIA | WORLD CLASS GYM

classroom and the community, Lambert earned academic All-Big Ten honors for the second consecutive season, and she was named to the Tom Osborne Citizenship Team for a third time.

2015 (SOPHOMORE)

After battling injuries and illnesses as a freshman, Lambert erupted to a standout year in her sophomore campaign with the Huskers. She captured second-team All-America honors on floor for her 9.90 performance at the NCAA Championships, placing sixth overall in the second semifinal. A powerful vault and floor competitor, Lambert contributed scores on all four events throughout the season, including appearances in the all-around at the beginning of the year. She vaulted to a 9.80 or better in every meet of the season, never missing a meet in 2015 on the way to second-team All-Big Ten honors.

Lambert etched her name in Nebraska's record books as she became the first Husker to record a 10.00 on vault since 2011. Lambert was a member of the vault lineup that put together a 49.750 team score against Penn


State to break the school record and claim the No. 1 vault ranking in the country.

At the Rutgers quad meet, Lambert broke another record as she stuck a perfect 10.00 on vault for the second week in a row. She became the first Nebraska gymnast to post 10s on a single event in back-to-back weeks. She was named Big Ten Event Specialist of the Week after her second perfect 10.00 at Rutgers for the week of Jan. 26. She was also named Big Ten Event Specialist of the Week on Feb. 23 after notching a career high 9.95 on floor to tie for the event title at UCLA. In postseason competition, Lambert tied for third at the NCAA Ames Regional with her stellar 9.90 floor performance.

She was named academic All-Big Ten and earned spots on the Nebraska Scholar-Athlete Honor Roll in both semesters. She was also named to the Tom Osborne Citizenship Team in 2015.

2014 (FRESHMAN)

Lambert came on strong for the Huskers in the first five meets of the season, showing tremendous consistency on vault. She scored



a 9.775 or higher in those five meets. Lambert took home the vault title at Iowa in late January, notching a strong 9.90 mark.

She also made her debut on floor at the lowa meet, hitting a strong performance to record a 9.80 on the event. After falling to illness mid-season, Lambert was limited to practice only, but remained on reserve for both the vault and floor lineups for the rest of the season.

In the classroom, she earned a spot on the Nebraska Scholar-Athlete Honor Roll in the fall. She was also named to the inaugural Tom Osborne Citizenship Team for her work in the community in 2014.

BEFORE NEBRASKA

Lambert competed for World Class Gymnastics in Newport News, Va., under the coaching of Tami Harrison and Troy Miller. The five-time Junior Olympic National Qualifier took home the beam title at the 2013 J.O. Nationals. At the 2013 regional meet, she posted a 9.60 on beam and a 9.825 on floor, taking home both titles and giving her a second-place finish in the all-around with a score of 38.425. In 2012, she notched a fifthplace finish in the all-around competition and a second-place finish on floor at regionals.

PERSONAL

Lambert was born on March 4, 1995 in Springfield, Va. Lambert is the daughter of Steve and Tonia Lambert and has one sister, Alyssa, and one brother, Steve. Lambert was on the honor roll all four years in high school and graduated with honors. She was also heavily involved in the culinary club in high school. She is majoring in advertising and public relations and is a two-time academic All-Big Ten selection. She has claimed three spots on both the Nebraska Scholar-Athlete Honor Roll and the Tom Osborne Citizenship Team.



• Second-Team All-Big Ten (2016)

- Big Ten All-Championship Team (2016: AA, UB)
- NACGC/W Scholastic All-American (2015, 2016)
- Big Ten Distinguished Scholar Award (2016)
- Academic All-Big Ten (2016)
- Nebraska Scholar-Athlete Honor Roll
- (Fall 2014, 2015; Spring 2015, 2016)
- Big Ten Sportsmanship Award (2016)
- Tom Osborne Citizenship Team (2015, 2016)

CAREER HIGHS

VAULT 9.90 (at Big Ten Championships, 3/19/16) BARS

9.90 (at Big Ten Championships, 3/19/16)

BEAM

9.925 (at B1G Five, 3/12/16) FLOOR

9.90 (at B1G Five, 3/12/16)

ALL-AROUND

39.500 (at Big Ten Championships, 3/19/16)

2017 (OUTLOOK)

"You can depend on her to do whatever you ask her to do, knowing that she'll follow through. She'll sacrifice herself for the good of the team, and I think Dani's confidence has really grown throughout her first two years. I think she's ready to have a breakout year." – Associate Head Coach Heather Brink

After emerging as one of Nebraska's top all-around performers in the second half of her sophomore season, Danielle Breen returns to Nebraska with hopes of leading the Huskers back to the NCAA Championships. Breen will compete on all four events and looks to provide leadership and experience to the Huskers as a junior.

2016 (SOPHOMORE)

Breen made a leap forward as one of Nebraska's top all-around performers in her sophomore season, earning second-team All-Big Ten honors. She continued to shine on uneven bars and balance beam, while adding stellar performances on vault and floor exercise. Breen hit career-highs on all

N NEBRASKA WOMEN'S GYMNASTICS N —

5-4 JUNIOR AMES, IOWA TRIAD GYMNASTICS

four events and in the all-around during the 2016 season. She contributed 44 routines throughout the season, hitting 43 of them.

Breen earned a spot on the Big Ten allchampionship team on uneven bars and in the all-around for her performances at the Big Ten Championships. She placed second in the all-around at the Big Ten Championships with her career-high score of 39.500.

In her first-career all-around performance, Breen scored a victory with a 39.475 at the Masters Classic. The Ames, Iowa, native recorded six individual event titles on the season, including two all-around titles.

A standout outside of the gym, Breen earned her second consecutive NACGC/W Scholastic All-America honor in 2016. She was Nebraska's recipient of the 2016 Big Ten Sportsmanship Award and she was named academic All-Big Ten as one of 12 winter honorees to sport a 4.0 GPA. Breen also earned a prestigious Big Ten Distinguished Scholar Award. She was named to the Nebraska Scholar-Athlete Honor Roll both semesters and the Tom Osborne Citizenship Team for her work in the community in 2016.

2015 (FRESHMAN)

Breen opened up her Husker career as a strong two-event specialist on bars and beam. She saw action on both events in every meet of the season, setting the tone for the rest of the lineups in the leadoff position. Her consistency helped steady the Huskers throughout the season in arguably the sport's two toughest events.

A beautiful beam worker, Breen tallied a season-high score of 9.85 twice, including at the Big Ten Championships. She also posted a 9.875 on bars at the Big Ten Championships, helping the Huskers to their season-best bar total of 49.475.

At the NCAA Ames Regional on April 4, Breen grabbed a spot on the podium for bars after tying for third with a 9.85 mark.

BEFORE NEBRASKA

Breen competed for head coaches Tom and Donna Moretti at Triad Gymnastics Club in Iowa. A level 10 gymnast, she was a fourtime J.O. National Championship qualifier from 2011 to 2014. At the 2014 J.O. National Championships, Breen was a medalist on all four events and in the all-around, placing third on vault, fourth on bars, fifth on beam and fifth on floor to earn second overall in the allaround competition. Breen was also the 2014 Iowa state all-around champion and Region 4 beam champion. In 2013, she collected two Region 4 titles, as she was named the vault and beam champion.

PERSONAL

Breen was born on March 14, 1996, in Ames, Iowa, and is the daughter of Pat and Amy Breen. She has a brother, Jackson, and a sister, Carly. A 2014 honor graduate of Gilbert High School, Breen was a four-year academic letterwinner and a two-time winner of the Academic Excellence Award. She is majoring in accounting, and is a two-time NACGC/W Scholastic All-American. Breen was named academic All-Big Ten in 2016. She earned a Big Ten Distinguished Scholar Award and a Big Ten Sportsmanship Award as a sophomore in

RIG

2016. Breen is a four-time member of the Nebraska Scholar-Athlete Honor Roll and a two-time member of the Tom Osborne Citizenship Team.

N NEBRASKA WOMEN'S GYMNASTICS N

5-2 JUNIOR ALLEN, TEXAS METROPLEX GYMNASTICS

2017 (OUTLOOK)

"We're excited Abbie's here. I think she embraces the tradition and is excited to be a part of the University of Nebraska and our women's gymnastics team. She wants to win and she's going to be a team player and do whatever's asked of her, and she's going to step up when she needs to step up." – Associate Head Coach Heather Brink Abbie Epperson joins the Nebraska program as a transfer after spending two seasons at Maryland. Epperson will be eligible to compete in 2017, and looks to contribute to the Nebraska lineups immediately.

BEFORE NEBRASKA

Epperson competed for Maryland for two seasons before joining the Nebraska program. She qualified for the 2016 NCAA Athens Regional as a sophomore, finishing seventh on uneven bars with a score of 9.85. She was named the Big Ten Event Specialist of the Week on Feb. 2, 2015, after winning the bars title at Iowa with a career-high 9.90. She also qualified for an NCAA regional on bars as a freshman, tying for 12th. Epperson tied for fifth on vault at the 2015 Big Ten Championships with a score of 9.90. She

trained at Metroplex Gymnastics in Allen, Texas, for coaches Marnie Futch

and Gina Logan. She was a two-time J.O. National Championships qualifier, finishing fourth on both bars and floor in 2014. Epperson finished third in the all-around at the 2014 Region 3 Championships. At the 2014 Texas State Championships, Epperson took second place on bars, beam and in the all-around.

PERSONAL

The daughter of Mike and Lisa (McCrady) Epperson, Abbie was born on March 17, 1996. Epperson graduated from Allen High School in 2014 and is majoring in criminology and criminal justice at Nebraska. She was named academic All-Big Ten in 2016. Her mother Lisa competed for the Nebraska women's gymnastics team (1988-91), winning All-Big Eight honors all four seasons. She also won the Big Eight all-around title in 1989 and 1991, and Big Eight bars and floor titles in 1990. Her father Mike competed for the Nebraska men's gymnastics team (1985-89). Abbie has one brother, Austin, who is a senior on the Nebraska men's gymnastics team. Austin was a first-team All-American on floor exercise in 2016.



HONORS & AWARDS

Big Ten Event Specialist of the Week (2/2/15)
Academic All-Big Ten (2016)

CAREER HIGHS (AT MARYLAND)

VAULT 9.90 (at Big Ten Championships, 3/21/15)

BARS

9.90 (at Iowa, 1/30/15)

BEAM 9.85 (3 times, last at B1G Five, 3/12/16)

FLOOR

9.85 (2 times, last at Big Ten Championships, 3/19/16)

ALL-AROUND

38.975 (at Minnesota, 1/16/16)



- First-Team All-Big Ten (2016)
- Big Ten All-Championship Team (2016: UB, BB)
- NCAA Iowa City Regional Co-Champion (2016: BB)
- Big Ten Co-Champion (2016: BB)
- Big Ten Freshman of the Week (2/23/15, 3/2/15)
- Academic All-Big Ten (2016)
- Nebraska Scholar-Athlete Honor Roll (Fall 2014; Spring 2015, 2016)
- Tom Osborne Citizenship Team (2015, 2016)

CAREER HIGHS

VAULT 9.90 (at B1G Five, 3/14/15)

BARS 9.925 (vs. Utah State, 3/6/16)

BEAM 9.95 (vs. Michigan, 1/29/16)

FLOOR 9.925 (at lowa, 2/6/16) ALL-AROUND

39.500 (vs. Michigan, 1/29/16)

2017 (OUTLOOK)

"Grace is one of the fiercest competitors you'll ever meet, due to her confidence. She goes to a meet and she believes she is going to win whatever event she's in. It's a great example to have in the gym." – Assistant Coach Dan Miller

Grace Williams returns to Nebraska hoping to lead the Huskers back to the NCAA Championships as a junior in 2017. One of NU's top all-around performers, Williams will also look to take on an increased leadership role this season.

2016 (SOPHOMORE)

After an outstanding freshman campaign, Williams solidified her spot as one of Nebraska's top all-around competitors as a sophomore. She earned eight beam titles throughout the 2016 season and achieved career highs on three events and in the allaround.

Williams was named first-team All-Big Ten and earned a spot on the Big Ten allchampionship team on uneven bars and

N NEBRASKA WOMEN'S GYMNASTICS N —

GRACE WILLIAMS 5-1 JUNIOR LINDEN, MICHIGAN | TWISTARS USA

balance beam. She was the Big Ten beam co-champion and the co-champion on beam at the NCAA Iowa City Regional to help the Huskers to their 24th NCAA Championships appearance.

Williams hit 49 of 53 routines and earned 13 total event titles, reaching career-high scores on uneven bars and floor exercise with scores of 9.925. She also scored a nearperfect 9.95 balance beam routine to help the Huskers to an upset of third-ranked Michigan, becoming the first Husker to hit a 9.95 or better on beam since 2014. She also earned a career-high all-around score against Michigan, hitting a 39.500.

A standout in the classroom, Williams earned academic All-Big Ten honors in 2016 and claimed a spot on the Nebraska Scholar-Athlete Honor Roll in the spring. Williams was also named to the Tom Osborne Citizenship Team for her work in the community.

2015 (FRESHMAN)

Williams began her Husker career with a splash as one of Nebraska's steady trio of all-around performers. As a freshman, she captured four event titles with two coming on beam. She was named Big Ten Freshman of the Week in back-to-back weeks after stellar all-around performances late in the season.

One of NU's most consistent beam workers, Williams competed on the event in all but one meet in 2015. She picked up her season-high 9.925 on beam against Penn State to capture the first event title of her career. The Linden, Mich., native notched a season-best 9.90 on floor at the Rutgers quadrangular, while also tallying a 9.90 on bars at the Masters Classic.

In the latter half of the regular season, Williams proved herself as a strong all-around competitor, posting a solid 39.375 at the Masters Classic. Her career-best 9.90 on vault came at the B1G Five meet. In the postseason, Williams demonstrated her consistency in the all-around, earning a spot on the bars podium at the NCAA Ames Regional after tying for third with a 9.85.

She got off to a great start in the classroom, earning spots on the Nebraska Scholar-Athlete Honor Roll in both the fall and spring semesters of her freshman season. She was also named to the Tom Osborne Citizenship Team in 2015.

BEFORE NEBRASKA

Williams trained under coaches John and Kathryn Geddert at Twistars USA for five years. A Level 10 gymnast, Williams was a three-time J.O. National Championships qualifier with three all-around crowns to her name. She had an amazing showing at the 2014 J.O. National Championships as she finished first on bars in addition to top-10 finishes on vault, beam and floor, rounding

> out her third all-around national title. In 2011, Williams took home the Nastia Liukin Supergirl Cup after finishing first on beam and floor.

PERSONAL

The daughter of Rob and Amy Williams, Grace was born on March 26, 1996 in Adrian, Mich. She has two brothers, Jordan and Cameron.

Williams graduated from Brighton High school in 2014 and was a fourtime time letterwinner in academics. She is majoring in elementary education and special education and is a three-time member of the Nebraska Scholar-Athlete Honor Roll. Williams was named academic All-Big Ten in 2016. She is a twotime member of the Tom Osborne Citizenship Team.

5-3 | SOPHOMORE | FARGO, NORTH DAKOTA | AMERICAN GOLD GYMNASTICS

2017 (OUTLOOK)

"As a freshman last year, she was one of the ones that really shined the whole season, to the point where she was really solid on three events for us. She has the goal to do all four events this year. When she puts her mind to something, I think good things can happen. I'm excited for what she's going to bring this year. You can see right now the confidence she has heading into the season." – Head Coach Dan Kendig

After a strong start to her Husker career as a freshman, Sienna Crouse returns to Nebraska with hopes of taking the next step as a sophomore. Crouse is a candidate on all four events after competing as a three-event specialist in 2016.

2016 (FRESHMAN)

Crouse proved to be a solid performer in the Husker lineup during her freshman season. After battling injuries early in the year, Crouse became a three-event specialist on vault, uneven bars and floor exercise.

At the 2016 Big Ten Championships, Crouse hit a career-high 9.90 uneven bar routine, earning her a spot on the Big Ten allchampionship team after tying for third. She also posted a career-high 9.875 score on floor exercise at the Big Ten Championships. She achieved a career-high 9.80 twice throughout the season on vault, including at the last home meet of the season against Utah State.

At the NCAA Championships, Crouse contributed important routines to help the Huskers finish eighth in the country. She put up the second-highest floor score for the Huskers with a 9.8625, only .0125 behind teammate Hollie Blanske.

Crouse got off to an excellent start in the classroom, as she earned NACGC/W Scholastic All-America honors in 2016. She earned a spot on the Nebraska Scholar-Athlete Honor Roll in the spring semester. Crouse was also recognized for her work in the community of Lincoln as she was named to the Tom Osborne Citizenship Team in 2016.

BEFORE NEBRASKA

Crouse completed a successful club career at American Gold Gymnastics under coaches Whitney Beck and Greg Gulbranson in Fargo, N.D. A two-time J.O. National Qualifier and a nine-time regional qualifier, Crouse captured the regional bars title at the 2015 Region 4 Championships in Green Bay, Wis. At the 2015 J.O. National Championships, Crouse tied for sixth place on bars and finished 12th in the all-around. Crouse was a 2015 North Dakota state champion in the all-around and on vault, bars and beam. She took home the silver on bars at the 2014 J.O. Nationals. Crouse chose Nebraska over Missouri and Southern Utah.



HONORS & AWARDS

- Big Ten All-Championships Team (2016: UB)
- NACGC/W Scholastic All-American (2016)
- Nebraska Scholar-Athlete Honor Roll (Spring 2016)
- Tom Osborne Citizenship Team (2016)
- J.O. National Championships Qualifier (2014, 2015)
- Region 4 Champion (2015: UB)
- North Dakota State Champion (2015: AA, V, UB, BB)

CAREER HIGHS

VAULT 9.80 (2 times, last vs. Utah State, 3/6/16) BARS 9.90 (at Big Ten Championships, 3/19/16) FLOOR 9.875 (at Big Ten Championships, 3/19/16)

PERSONAL

The daughter of Mike and Jodi Crouse, Sienna was born on Dec. 26, 1996. She has one brother, Tyler. Crouse attended Fargo South High School, where she graduated in the spring of 2015. Crouse has not yet declared a major. She earned NACGC/W Scholastic All-America honors in 2016. She was a member of the Nebraska Scholar-Athlete Honor Roll in spring of 2016. Crouse was also named to the Tom Osborne Citizenship Team in 2016.



- NACGC/W Scholastic All-American (2016)
 Nebraska Scholar-Athlete Honor Roll
- (Fall 2015; Spring 2016)
- Tom Osborne Citizenship Team (2016)
- J.O. National Championships Qualifier (2012)
- Missouri State Champion (2014: V; 2015: BB)

CAREER HIGHS

VAULT 9.80 (vs. Michigan, 1/29/16) BARS

9.925 (vs. Utah State, 3/6/16) BEAM

9.775 (at lowa, 2/6/16) FLOOR

9.875 (2 times, last vs. Minnesota, 2/12/16)

ALL-AROUND 39.250 (vs. Michigan, 1/29/16)

2017 (OUTLOOK)

"She has a great performance level. If you watch her in a meet, she stands out. There's something different about her if you just watch her, even if you're not a regular gymnastics fan. You see something just very special and sharp. She brings a lot to the table for this team." – Assistant Coach Dan Miller

Following a strong freshman campaign, Catelyn Orel returns to Nebraska looking to take the next step as a sophomore. A candidate on all four events and in the allaround, Orel should see action on bars, beam and floor exercise in hopes of helping the Huskers return to the NCAA Championships in 2017.

2016 (FRESHMAN)

Orel posted a strong start to her career as a freshman, competing and providing depth on all four events throughout the year. Orel earned her first event title against Utah State in the final home meet of the season with a careerhigh 9.925 on uneven bars. She also took

N NEBRASKA WOMEN'S GYMNASTICS N -

CATELYN OREL 5-3 | SOPHOMORE | BLUE SPRINGS, MISSOURI | GAGE

11th out of the 60 competitors that competed on bars at the Big Ten Championships with a score of a 9.875.

Orel scored a personal best on vault with a 9.80 and in the all-around with a 39.250 to help the Huskers knock off third-ranked Michigan on Jan. 29. A solid floor performer, Orel hit a career-high 9.875 twice on floor throughout the season and hit a solid 9.775 on balance beam against Iowa on Feb. 2.

At the NCAA Championships Orel stepped up, contributing the highest bars score for the Huskers with a 9.8375. Orel also provided a solid floor score and added to the beam lineup to help the Huskers finish eighth at the championships.

She got off to a great start in the classroom and in the community, earning NACGC/W Scholastic All-America honors as a freshman. She grabbed spots on the Nebraska Scholar-Athlete Honor Roll in both of her first two semesters, and was a member of the Tom Osborne Citizenship Team in 2016

BEFORE NEBRASKA

Orel trained at Great American Gymnastics Express (GAGE) in Blue Spings, Mo., under world-renowned coaches Al Fong and Armine Baratyan, who have helped produce a number of successful elite-level and Olympic gymnasts. Orel, a 2012 J.O. National Championships qualifier, captured the 2015 Missouri state title on beam while finishing second on bars and third on floor. She also won the Missouri state vault title in 2014, while finishing in the top three on each event and in the all-around. Orel finished eighth on bars at the 2014 Region 4 Championships.

PERSONAL

The daughter of Jodie and Dan Orel, Catelyn was born on June 20, 1997. She has one brother, Patrick. Orel graduated from Blue Springs South High School in Blue Springs, Mo., in 2015. She has not yet declared a major. She earned NACGC/W Scholastic All-America honors in 2016. Orel is a two-time member of the Nebraska Scholar-Athlete Honor Roll, and she was named to the Tom Osborne Citizenship Team in 2016.

......

N NEBRASKA WOMEN'S GYMNASTICS N

5-0 SOPHOMORE CHINA, MICHIGAN | HUNT'S GYMNASTICS ACADEMY

2017 (OUTLOOK)

"I thought she did a great job on three events last year. She's made some major strides this summer in how she's trained and how much stronger she's gotten, and I feel like she's ready to come out and have a tremendous sophomore season in all four events. I feel like she's ready to have a real breakthrough season." – Head Coach Dan Kendig

Following a strong freshman season, Megan Schweihofer (pronounced SHWYhof-er) looks to take the next step as a sophomore. A three-event specialist as a freshman, Schweihofer should see action on vault, balance beam and floor exercise and is a candidate on all four events.

2016 (FRESHMAN)

Schweihofer became a strong two-event specialist in the latter half of the season to help the Huskers finish eighth nationally. She proved to be a consistent beam worker throughout the season earning two titles on the event and posting a career-high 9.925 at the B1G Five meet. Schweihofer averaged above a 9.80 on both vault and balance beam for the 2016 season.

Schweihofer also shined on vault, leading the way for the Huskers with a score of 9.85 at the NCAA Iowa City Regional to help the team earn its 24th NCAA Championships appearance. She also earned her first title on the event against Rutgers, scoring her careerhigh of 9.90.

She saw action on floor exercise at the beginning of the season, producing a careerhigh 9.875 against Michigan. She also earned an exhibition spot on uneven bars at Nebraska's annual Masters Classic.

Schweihofer got off to an excellent start in the classroom, earning NACGC/W Scholastic All-America honors as a freshman. She was named to the Nebraska Scholar-Athlete Honor Roll in the spring semester, and she earned a spot on the Tom Osborne Citizenship Team for her work in the community in 2016.

BEFORE NEBRASKA

Prior to her arrival to Nebraska, Schweihofer trained under coach Shannon Hunt at Hunt's Gymnastics Academy in Harrison Township, Mich. Schweihofer was a two-time J.O. National Championships qualifier with multiple state championship titles under her belt. At the 2013 J.O. Nationals, Schweihofer took ninth in the allaround, with top-10 finishes on vault (fifth) and beam (sixth). She earned Region 5 titles in 2014 on beam and in 2012 on vault. She was also a Michigan state champion on vault and beam in 2014. As a senior, Schweihofer captured three consecutive all-around crowns before suffering a shoulder injury mid-season. Schweihofer chose Nebraska over Michigan and Pittsburgh.

PERSONAL

Born on Oct. 9, 1997, Schweihofer is the daughter of Ray and Laura Schweihofer and has one sister, Wendy. She was a four-year honor roll student at St. Clair High School, where she graduated summa cum laude in 2015. Schweihofer is majoring in accounting, and earned NACGC/W Scholastic All-America honors in 2016. She was named to



HONORS & AWARDS

NACGC/W Scholastic All-American (2016)

- Nebraska Scholar-Athlete Honor Roll (Spring 2016)
- Tom Osborne Citizenship Team (2016)
- J.O. National Championships Qualifier (2013, 2014)
- Region 5 Champion (2012: V; 2014: BB)
- Michigan State Champion (2014: V, BB)

CAREER HIGHS

VAULT 9.90 (vs. Rutgers, 1/23/16) BEAM 9.925 (at B1G Five, 3/12/16) FLOOR 9.875 (vs. Michigan, 1/29/16)

the Nebraska Scholar-Athlete Honor Roll in the spring of 2016. Schweihofer was also named to the Tom Osborne Citizenship Team in 2016.





- Nebraska Scholar-Athlete Honor Roll (Fall 2015; Spring 2016)
- Tom Osborne Citizenship Team (2016)
 Region 1 Championships Qualifier
- (2014, 2015)

2017 (OUTLOOK)

"Kelli's got a great work ethic. She works hard. Unfortunately, she had an untimely injury last year right before the season started, but she's healthy now and I think she's going to continue to work hard, and she has the drive and the desire to do well." – Head Coach Dan Kendig

Healthy after suffering an injury that kept her from competing in 2016, Kelli Chung looks to provide depth and break into the lineups as a redshirt freshman.

2016 (REDSHIRT)

Chung trained on all four events as a freshman, but suffered a preseason elbow injury that kept her from contributing her gymnastics in the 2016 season.

Chung got off to an excellent start outside the gym, as she was named to the Nebraska Scholar-Athlete Honor Roll in both of her first two semesters. She was also named to the Tom Osborne Citizenship Team for her work in the community in 2016.

BEFORE NEBRASKA

Chung trained at Gym-Max in Costa Mesa, Calif., under coaches Jenny and Howie Liang alongside fellow Husker Megan Kuo. A level 10 gymnast and two-time regional qualifier, Chung captured two vault titles and one bars title during her club career. At the 2015 Southern California State Championships, Chung tied for sixth on vault. She earned third place on beam at the 2014 state meet. Chung took eighth on vault at the Region 1 Championships in both 2014 and 2015.

PERSONAL

The daughter of Kevin and Sandra Chung, Kelli was born on March 18, 1997. She has one sister, Ashley, and two brothers, Kasey and Corey. Chung graduated from Torrance

KELLI CHUNG 5-1 | REDSHIRT FRESHMAN | TORRANCE, CALIFORNIA | GYM-MAX

High School in 2015 and is majoring in biological sciences at Nebraska. She is a twotime member of the Nebraska Scholar-Athlete Honor Roll and she was named to the Tom Osborne Citizenship Team in 2016.

N NEBRASKA WOMEN'S GYMNASTICS N

5-3 REDSHIRT FRESHMAN | ARCADIA, CALIFORNIA | GYM-MAX

2017 (OUTLOOK)

"Megan has beautiful lines in her gymnastics. She performs certain skills and it just looks effortless. If she can continue to work hard, that's going to up her chances of contributing this year." – Assistant Coach Dan Miller

Megan Kuo returns to Nebraska looking to break into the Husker lineups in 2017. Kuo (pronounced QUO) is a strong candidate to see action on beam and floor for NU this season.

Br

2016 (REDSHIRT)

Kuo redshirted in 2016. She provided depth to the balance beam lineup in her first season as a Husker, earning exhibition spots against Michigan and Minnesota on beam.

A standout outside of the gym, Kuo got off to a good start in the classroom as a freshman. She was named to the Nebraska Scholar-Athlete Honor Roll in the fall of 2015. Kuo was also named to the Tom Osborne Citizenship Team for her work in the community in 2016.

BEFORE NEBRASKA

Kuo trained under Jenny and Howie Liang with Husker teammate Kelli Chung at Gym-Max in Costa Mesa, Calif. A qualifier to the 2013 Level 9 J.O. Western Championships, Kuo won 10 beam titles throughouther club gym n astics career. Kuo captured

the beam title at the 2013 Level 9 Southern California State Championships. She competed mainly as a beam and floor specialist at Level 10 in 2015.

PERSONAL

Born on July 13, 1997, Megan is the daughter of Lee and Lisa Kuo. She has a twin sister, Jackie. Kuo graduated from Arcadia High School in 2015 and is majoring in education at Nebraska. She was named to the Nebraska Scholar-Athlete Honor Roll in the fall of 2015 and the Tom Osborne Citizenship Team in 2016.



HONORS & AWARDS

• Nebraska Scholar-Athlete Honor Roll (Fall 2015)

- Tom Osborne Citizenship Team (2016)
- Southern California State Champion (2013: BB)
- J.O. Western Championships Qualifier (2013)



- Nebraska Scholar-Athlete Honor Roll (Fall 2015; Spring 2016)
- Tom Osborne Citizenship Team (2016)
- J.O. National Championships Qualifier (2010, 2011, 2012)
- Region 1 Champion (2011: UB; 2012: UB)
- Southern California State Champion (2010: AA, UB, FX)

2017 (OUTLOOK)

"Kami is really working hard. I definitely think that she enjoys being a part of this program and wants to be able to contribute. She loves her teammates dearly and really, truly wants the best for this gymnastics program." – Associate Head Coach Heather Brink

Kami Shows returns to Nebraska looking to break into the lineups in 2017. The Winchester, Calif., native is in the running for spots in the uneven bars and balance beam squads this season.

2016 (REDSHIRT)

Shows redshirted in 2016. She provided strong depth for the Huskers in her first year, earning exhibition spots on bars and beam. She scored a strong 9.85 in exhibition on uneven bars against Utah State. Shows also competed in exhibition on balance beam at the Masters Classic.

A standout in the classroom, Shows earned spots on the Nebraska Scholar-Athlete Honor Roll in both the fall and spring semesters. She was also named to the Tom Osborne Citizenship Team for her work in the community.

BEFORE NEBRASKA

Shows competed for Southern California Elite Gymnastics Academy (SCEGA) under coaches Kathy Strate and Ryan Covo in Temecula, Calif. A three-time J.O. National qualifier, Shows completed a successful club gymnastics career with five years of experience at Level 10. She won two regional bar championships, capturing titles at the Region 1 Championships in 2011 and 2012. At the 2011 J.O. National Championships,

NEBRASKA WOMEN'S GYMNASTICS N -

KAMI SHOWS 5-5 | REDSHIRT FRESHMAN | WINCHESTER, CALIFORNIA | SCEGA

Shows finished in the top 10 on floor and in the all-around, while notching a sixth-place finish on bars in the 2012 championships. She won titles in the all-around and on bars and floor at the Southern California State Championships in 2010. In 2015, Shows competed as a bars and beam specialist after suffering an Achilles injury in 2014. She chose Nebraska over LSU, Missouri and Arizona.

PERSONAL

The daughter of Damon and Midori Shows, Kami was born on Sept. 24, 1997. She attended Vista Murrieta High School, where she graduated in the spring of 2015. Shows is majoring in child, youth and family studies, and is a two-time member of the Nebraska Scholar-Athlete Honor Roll. She was also named to the Tom Osborne Citizenship Team in 2016.



N NEBRASKA WOMEN'S GYMNASTICS N

EXA CI AR

5-3 | FRESHMAN | GOLDEN, COLORADO | COLORADO GYMNASTICS INSTITUTE

2017 (OUTLOOK)

"Alexa's been working hard. She's excited about being here. I know she wants to do a great job and I think she's working hard to make that happen. She'll be able to provide us with depth and that's something we're looking forward to from her." – Head Coach Dan Kendig



Alexa Clark joins the Nebraska program in 2017 with hopes of contributing to the Huskers as a freshman. The Colorado native is training on all four events, and looks to provide strong depth on each this season.

BEFORE NEBRASKA

Clark wrapped up a successful club career as a four-time Level 10 regional qualifier before joining the Nebraska program. She trained at Colorado Gymnastics Institute in Aurora, Colo., for coaches Vinicio Leira, Lindy Franzini and Sonia Leira. In 2016, Clark won Colorado state titles on balance beam, floor exercise and in the all-around. She placed second on the vault and third in the all-around at the 2015 Colorado State Championships. Clark chose Nebraska over Washington and Central Michigan.

PERSONAL

The daughter of Dan and Cheryl Clark, Alexa was born on July 23, 1998. She graduated from Golden High School in 2016. Alexa plans to major in nutrition, exercise and health science at Nebraska.



HONORS & AWARDS

Region 3 Championships Qualifier (2012, 2014, 2015, 2016)
Colorado State Champion (2016: AA, BB, FX)

SIERRA HASSEL

5-3 | FRESHMAN | JOHNSTON, IOWA | TRIAD GYMNASTICS

2017 (OUTLOOK)

"Sierra's talented. She's worked hard. I think she understands what it is she has to do to contribute. She's very conscientious



when she's in the gym training, and she doesn't avoid the things that she needs to do. I think she's got the ability to help us on all four events." – Head Coach Dan Kendig

Sierra Hassel enters her freshman year with hopes of contributing on all four events in 2017. She will look to add depth to the Huskers as they look to return to the NCAA Championships this season.

BEFORE NEBRASKA

Hassel trained at Triad Gymnastics in Ankeny, Iowa, under coaches Tom and Donna Moretti and was a club teammate of current Husker Danielle Breen. In 2016, Hassel won titles on beam and floor at the Gopher Invite. A three-time J.O. National Championships qualifier, Sierra finished second on uneven bars at the Level 10 Region 4 Championships in 2014, while finishing seventh in the allaround. She was a Region 4 champion on floor exercise in 2011.

PERSONAL

The daughter of Vince and Raquel Hassel, Sierra was born on Nov. 14, 1997. She has a twin sister, Sage, and two younger sisters, Logan and Mesa. Hassel graduated from Johnston High School in 2016. Sierra plans to major in accounting at Nebraska.



HONORS & AWARDS

- J.O. National Championships Qualifier (2011, 2012, 2014)
- Region 4 Champion (2011: FX)



- J.O. National Championships Qualifier (2011, 2013, 2014, 2015, 2016)
- J.O National Champion (2016: AA)
- Region 4 Champion (2015: UB; 2013: AA)
- Region 6 Champion (2014: AA, BB)
 Missouri State Champion (2016: AA, V, UB, BB, FX;
- Missouri State Champion (2010: AA, V, OB, DB, TA, 2015: AA, V, UB; 2011: UB)
 New York State Champion (2014: AA, V, BB)

HONORS & AWARDS • J.O. National Championships Qualifier (2016)

N NEBRASKA WOMEN'S GYMNASTICS N -

TAYLOR HOUCHIN 5-3 | FRESHMAN | REPUBLIC, MISSOURI | GOLD MEDAL GYMS

2017 (OUTLOOK)

"She's a very, very gifted athlete. I'm excited because her attitude is, 'How can I get better?' and she's bought in to what we're trying to do as a team." – Assistant Coach Dan Miller

Taylor Houchin (pronounced HOW-chin) comes to Nebraska looking to contribute immediately in 2017. The freshman from Republic, Mo., is training on all four events and hopes to add depth to the Huskers this season.

BEFORE NEBRASKA

Houchin trained under coach Cash McGowan at Gold Medal Gyms in Republic, Mo. Taylor won the all-around title at the 2016 J.O. Nationals, while finishing second on vault and third on beam. She is a two-time regional all-around champion and a five-time J.O. National Championships qualifier. In 2016, Taylor won each event and the all-around at the Level 10 Missouri State Championships. She was the 2015 Missouri state all-around, vault and bars champion, while winning the regional bars championship and finishing sixth on bars at the J.O. National meet. Houchin was a 2014 Level 10 Regional champion in the all-around and on beam, while winning the New York state all-around, vault and beam championships. She also won the 2013 Level 10 Regional all-around title and the 2011 Missouri state bars title.

PERSONAL

The daughter of Jenny and David Doke and Marty and Tracey Houchin, Taylor was born on Feb. 13, 1998. She has one brother, Zachary. Taylor graduated from Republic High School in 2016. She has not yet declared a major.



LAURA OH 5-0 FRESHMAN SHOREVIEW, MINNESOTA MIDWEST GYMNASTICS

2017 (OUTLOOK)

"I think that she is excited to be a part of the program. She has some individual goals for herself and really wants to help contribute to the team. We're excited for what she's going to bring to the team." – Associate Head Coach Heather Brink

Laura Oh joins the Nebraska program looking to contribute to the Big Red on multiple events as a freshman. The Shoreview, Minn., native is training on each event and hopes to provide depth to the Husker lineups this season.

BEFORE NEBRASKA

Oh trained at Midwest Gymnastics Center in Little Canada, Minn., under coach Jess Graba. A 2016 J.O. National qualifier, Oh finished in the top 10 on three events and in the all-around at the 2016 Minnesota State Meet. She finished sixth on floor at the 2015 Region 4 Championships and ninth on floor at the 2015 Minnesota State Meet. Oh also took ninth on beam at the 2014 Minnesota State Meet. She chose Nebraska over Minnesota, Iowa, Central Michigan, Penn, Air Force and Illinois.

PERSONAL

The daughter of Steve and Eunah Oh, Laura was born on June 10, 1998. She has two brothers, Ryan and Sean. Oh is a 2016 graduate of Mounds View High School. She has not yet declared a major.



COACHES & STAFF

N

HEAD COACH DAN KENDIG



- Two-Time NCAA Coach of the Year (1999, 2003)
- Big Ten Coach of the Year (2012)
- Seven-Time Big 12 Coach of the Yea
- (1997, 1998, 2000, 2003, 2007, 2009, 2011) • Three-Time Big Eight Coach of the Year (1994, 1995, 1996)
- Two-Time NCAA Regional Coach of the Year (2000, 2003)
- 18 NCAA Championships appearances
- 11 Super Six Finals appearances
- 142 All-Americans
- Two Big Ten Conference Team Championships
- One Big Ten Regular-Season Conference Championship
 Nine Big 12 Conference Team Championships
- Three Big Eight Conference Team Championships • 12 CoSIDA Academic All-Americans
- 97 NACGC/W Scholastic All-Americans

COACHING HISTORY

- Head Coach, Nebraska (1994-present)
- Head Coach, Cornell (1993)
- Head Coach, Indiana University of Pennsylvania (1984-92)
- Assistant Coach, Nebraska (1981-83)

• Assistant Coach, Kentucky (1978-80)

NU ALL-AMERICANS UNDER KENDIG

- Shelly Bartlett (1997: V, UB, AA)
- Hollie Blanske (2014: BB; 2015: FX, AA; 2016: V, FX, AA) Heather Brink (1997: V, AA; 1998: V; 1999: V, UB, FX, AA;
- 2000: V, UB, BB, FX, AA)
- Courtney Brown (1999: V, BB, FX)
- Gina Bruce (2001: V; 2003: V)
- Stephanie Carter (2006: FX)
- Erin Davis (2011: V, FX)
- Kim DeHaan (1996: UB; 1997: UB, FX)
- Jessie DeZiel (2012: V, FX, AA; 2013: V, AA; 2014: BB, AA; 2015: V, AA)
- Bree Dority-O'Callaghan (2001: UB)
- Kristi Esposito (2004: BB, AA; 2005: BB)
- Lora Evenstad (2010: V; 2011:FX)
- Jen French (2001: BB; 2003: FX)
- Janelle Giblin (2010: UB; 2011: V, AA; 2012: V, UB)
- Brittnee Habbib (2011: BB)
 Tami Harris (2001: UB; 2002: UB; 2003: V, FX)
- Julie Houk (2000: UB; 2001: UB; 2002: UB; 2003: UB)
- Kathryn Howard (2010: UB)
- Alecia Ingram (2001: AA, UB) A.J. Lamb (2000: FX; 2002: V, UB, AA; 2003: BB, FX, AA)
- Ashley Lambert (2015: FX)
- Libby Landgraf (2002: UB; 2003: UB, FX, AA; 2004: V, UB)
 Vanessa Meloche (2006: UB)
- Kassandra Nathe (2010: UB)
- Misty Oxford (1997: V, BB, FX, 1999: FX, AA) • Emily Parsons (2005: V, BB, FX, AA; 2006: V, FX, AA; 2007: V, FX; 2008: UB, BB)
- Amy Ringo (2000: FX)
- Jamie Saas (2004: BB)
- Jamie Schleppenbach (2011: V; 2014: BB) • Maria Scaffidi (2011: UB)
- Richelle Simpson (2002: V, UB, BB, AA; 2003: V, UB, BB, FX, AA)
- Brittany Skinner (2010: V; 2011: BB)
- Desiré Sniatynski (2005: UB; 2006: UB; 2007: UB; 2008: UB)
- Maddie Steinauer (2011:BB)
- Kylie Stone (2006: V; 2009: UB)
- Joy Taylor (1995: UB) Nicole Wilkinson (2000: BB)
- Emily Wong (2011:UB; 2012: BB, FX, AA; 2013: V, FX, BB, AA; 2014: BB, FX, AA) Tricia Woo (2006: BB, FX; 2007: BB)
- Michele Zabawa (2004: V; 2005: UB; 2006: UB; 2007: V, UB)

DAN KENDIG HEAD COACH | 24TH SEASON | KENTUCKY (1979) TWO-TIME NCAA COACH OF THE YEAR (1999, 2003)

When Nebraska Head Coach Dan Kendig was hired in 1993, his goals were to return the Nebraska gymnastics program to national prominence and to have Nebraska in a position to win a national title, while also maintaining the highest standards of academic excellence for Husker student-athletes.

Kendig has not only accomplished those goals, but made them a standard for excellence in his 23-year tenure, as Nebraska is considered among the nation's elite in both the gym and the classroom.

In the 23 seasons of the existence of the NCAA Super Six Finals, Nebraska is one of only seven programs, along with Alabama, Florida, Georgia, Michigan, UCLA and Utah to qualify for 10 or more team finals, and the Huskers have earned NCAA Championship berths in 15 of the past 18 years. Under Kendig, 40 NU gymnasts have combined to earn 142 All-America honors since 1995, more than 15 times NU's previous total during the program's first 18 seasons.

At the conference level, the results are equally as impressive. Nebraska has won 15 conference titles during Kendig's tenure, including an unprecedented six straight Big Eight/Big 12 crowns from 1994 to 1999. In addition, Nebraska has had at least one individual conference champion in each of the past 20 seasons and 10 all-around champions, while seven gymnasts have been conference newcomers of the year.

Since Kendig arrived at NU, his teams have compiled an outstanding 545-207-4 (.721) record, including a 358-79-2 regular-season record and a 187-128-2 postseason mark. He has also earned national, regional or conference coachof-the-year honors in 10 of the past 20 seasons.

Twelve of Nebraska's 15 CoSIDA Academic All-America awards in women's gymnastics have come under Kendig, while he has also guided two NCAA Woman of the Year finalists -- Shelly Bartlett in 1997 and Richelle Simpson in 2005. In addition, Kendig coached Joy Taylor when she became the 1996 CoSIDA Academic All-American of the Year, as well as Simpson, who was recognized with a 2005 NCAA Top Eight Award. Kendig has guided numerous other academic all-conference and NACGC/W Scholastic All-America honorees in his time at Nebraska.

For his accomplishments with the Husker gymnastics program, Kendig was honored by his peers as the NCAA Coach of the Year in 1999 and 2003.

ANOTHER CHAMPIONSHIPS APPEARANCE IN 2016

Kendig led Nebraska to another successful season in 2016, which culminated with an eighth-place finish at the NCAA Championships. The Huskers finished the season with a record of 31-12, including a record of 23-4 in the regular season. NU appeared at the NCAA Championships for the 24th time in program history, and the 18th time under Kendig. The Huskers posted a team score of 195.775 to finish fifth in their NCAA semifinal. Hollie Blanske earned three All-America honors at the national meet, including first-team honors on vault and second-team honors on floor exercise and in the all-around. Blanske ended her distinguished career as a six-time All-American. NU finished second at the Big Ten Championships in Lincoln with a score of 196.900, with Blanske taking the vault title and Grace Williams winning the beam crown. Four Huskers were named All-Big Ten and six Huskers earned academic All-Big Ten honors in 2016. Nebraska was also recognized by the NCAA for achieving an Academic Progress Rate (APR) in the top 10 percent nationally across all women's gymnastics teams.

THE FIRST DECADE: SETTING A STANDARD

Kendig's first decade at Nebraska produced its share of memorable moments, including nine conference titles, eight NCAA Championships appearances and the NACGC academic team title in 1995.

In his first season as head coach in 1994, Kendig led the Huskers to their first Big Eight title since 1990, while earning conference coach-of-the-year honors. Seven gymnasts, including Kim DeHaan, who was selected the Big Eight Newcomer of the Year, earned all-conference honors, and Nebraska's fourth-place regional finish was its best in four years.

In 1995, Nebraska continued to move toward national prominence. Behind conference titles from Martha Jenkins and DeHaan, Nebraska repeated as Big Eight champions. At the Midwest Regional held in Lincoln, NU finished second, allowing the Huskers to return to nationals for the first time since 1990. The Huskers placed 11th at the NCAA Championships, and Taylor became the sixth Husker in school history to earn All-America honors, placing 15th on bars.

Kendig's 1995 squad also earned considerable praise in the classroom. Nebraska was named NACGC academic gymnastics team champions, compiling a 3.561 team grade-point average, while seven Huskers were named to the Big Eight Academic Honor Roll, including Nicole Duval, who earned first-team CoSIDA Academic All-America honors, and Taylor, who was named a secondteam CoSIDA Academic All-American.

The 1996 Huskers closed the book on the Big Eight with a dominating performance at the final conference meet. Kendig was named Big Eight Coach of the Year for the third straight season, and NU won its 12th and final Big Eight title. Individually, DeHaan and Taylor combined to win all four individual event titles, marking the first time that NU swept all four crowns at the conference meet. Taylor also won the all-around, while Misty Oxford was named Big Eight Newcomer of the Year.

After advancing to the NCAA Championships for the second straight season, the Huskers barely missed a bid to the Super Six by the slimmest of margins -- .025 of a point -- finishing 10th. DeHaan earned All-America honors on bars by finishing 11th. The 1996 squad also boasted a pair of first-team CoSIDA Academic All-Americans in Taylor and DeHaan, marking the third straight season NU had at least one academic All-American. Taylor, who was selected as the CoSIDA Academic All-American of the Year, and DeHaan both sported perfect 4.0 GPAs.

In 1997, Kendig's Huskers rewrote the record book, setting school records on each apparatus in posting a 22-2 regular-season mark, NU's best record in seven years. The Huskers, behind seven all-conference selections, captured the inaugural Big 12 title, as Shelly Bartlett won the allaround title and two event titles, while Heather Brink tied Bartlett for the bars crown and was selected as the Big 12 Newcomer of the Year.

After finishing third at regionals, the Huskers recorded one of the most memorable moments in school history at the NCAA Championships in Gainesville, Fla. After missing the Super Six Finals the previous year, the Huskers claimed a berth in the team championship by hitting all 24 routines in the preliminary session, forcing a tie with top-ranked Utah. Nebraska won the tiebreaker, which was the score of the sixth gymnast in each event, 234.725-234.350, to make its first appearance in the Super Six Finals in program history. The Huskers finished sixth, as Bartlett, Brink, Oxford and DeHaan captured 10 All-America awards.

In 1998, NU posted a 14-4 regular-season mark and won its fifth straight league title to mark the first time in Big 12 history a women's gymnastics team had won five titles in a row. Nebraska also paced the Big 12 in the classroom, as eight gymnasts earned academic All-Big 12 honors, including seven first-team honorees. Courtney Brown, Laura Ohlendorf and Oxford were named NACGC Scholastic All-Americans

In 1999, Nebraska enjoyed one of the most successful seasons in program history, going 26-10, winning the Big 12 title and qualifying for the NCAA Championships. NU returned to the Super Six and finished sixth overall, as Brink, Oxford and Brown earned eight All-America honors. In addition, four gymnasts captured Scholastic All-America honors, while all 10 student-athletes who were eligible for academic all-conference honors earned first-team or honorable-mention accolades.

The 2000 season was a special one for Kendig and the Huskers, as Nebraska celebrated its program's silver anniversary season with a 36-9 record, the first regional title since 1983 and a fourth-place finish at the NČAA Championships, equaling the best finish in school history. NU was ranked as high as third nationally, and set numerous team and individual school records. Individually, Heather Brink won the NCAA all-around and vault titles

N NEBRASKA WOMEN'S GYMNASTICS N

and became the first Husker gymnast to win the Honda Award, emblematic of the nation's top gymnast.

The Huskers reached new heights in 2001, smashing the school total team score record by more than three quarters of a point with a 197.750. NU topped the previous record team score seven times that year, highlighted by a commanding performance at the Big 12 Championships, where Nebraska set school records on bars (49.725) and team away scores (197.650).

In 2002, the Huskers finished with a 23-8 record, a fifth Big 12 title, a third consecutive regional title and a fifthplace finish at the NCAA Championships. NU's 2002 team excelled in the classroom as well, earning a team GPA of 3.4015.

Kendig's 2003 squad, arguably the strongest team Nebraska has ever produced, finished with a 27-4 overall record, a sixth Big 12 title, a fourth consecutive regional title and a fourth-place finish at the NCAA Championships at the Devaney Center. The Huskers set school team records on vault, floor and total scores with a stellar 198.300 against Iowa State. Simpson captured the NCAA all-around and floor titles to lead a group of seven gymnasts who earned a total of 16 All-America honors, the most awards Nebraska has received in a single year.

THE NEXT CHAPTER OF SUCCESS

Kendig entered his second decade as the Husker head coach in 2004, and NU compiled a 15-9-1 record and a second-place finish at the NCAA Southeast Regional in Lincoln. NU traveled to its sixth consecutive NCAA Championships, where the Huskers finished in 10th place. Four gymnasts earned first- and second-team All-America awards at the NCAA Championships - Libby Landgraf (V, UB), Jamie Saas (BB), Kristi Esposito (AA, BB) and Michele Zabawa (V). Gina Bruce earned NU's only perfect 10.0 score of the season on vault against Missouri on Jan. 31.

In 2005, NU followed up with a sixth-place finish at the NCAA Championships, working through adversity with the loss of an injured Simpson in the postseason. Four gymnasts grabbed seven All-America awards, as Emily Parsons came away with first-team honors on floor and second-team accolades in the all-around, beam and vault. Esposito was a first-team honoree on beam, while Zabawa and Desiré Sniatynski earned second-team recognition on bars. Simpson, a nine-time All-American, was honored as the AAI Award winner, making her the first Nebraska gymnast to accomplish such a feat. Simpson was also named Nebraska's Female Student-Athlete of the Year, was honored with the NCAA Top Eight Award.

The 2006 season saw the Huskers go 26-11-1 in a fifth-place NCAA Championships finish. On the first day of national championship competition, NU finished first in its preliminary session for the program's best opening performance since 2003. Seven Huskers took home 10 All-America awards to close the year, with Parsons leading the way with first-team honors on vault, floor and the all-around. Tricia Woo was a first-team honoree on floor and a second-team winner on beam, while Vanessa Meloche took home first-team accolades on bars. Zabawa and Sniatynski also earned second-team All-America status on bars, while Stephanie Carter and Kylie Stone were named to the second team on floor and vault, respectively.

Nebraska gave a strong finish to the 2007 season at the NCAA Championships in Salt Lake City, Utah, placing sixth in the team competition and taking away an overall record of 26-12 on the year. Four Huskers earned six Allhonorsat the event, while three competitors America qualified for individual event finals. Nebraska's appearance at the NCAA Championships was its ninth in a row and 18th overall. Parsons continued her dominance through her junior year, as she was named a first-team All-American on vault and floor exercise, bringing her career total to nine All-America awards. Woo earned first-team All-America honors on beam, giving her a career total of three All-America nods. Zabawa was the third Husker to take firstteam All-America honors, being named to the vault team, and also earning a second-team spot on bars. In addition, Sniatynski garnered second-team All-America status on bars for the third consecutive year.

In 2008, Kendig led the Huskers to a third-place finish at the NCAA Southeast Regional in their 25th straight NCAA postseason appearance and a 13-9 overall record. Two Huskers earned three All-America honors and qualified for event finals at the NCAA Championships. Parsons captured a first-team nod on beam and second-team recognition in the all-around and Sniatynski also garnered first-team AllAmerica honors on bars. Additionally, Woo captured her first Big 12 title on beam.

In 2009, Kendig's Husker squad made a third-place showing at the NCAA Southeast Regional in their 26th straight NCAA postseason appearance. Junior Kylie Stone tallied the second All-America award of her career at the NCAA Championships in Lincoln. Throughout the season, the Huskers saw strong performances from veteran leaders as well as a glimpse of a bright future with NU's strong freshman class. As a result of the accomplishments of his team, Kendig was named the 2009 Big 12 Coach of the Year.

Nebraska gave a strong finish to the 2010 season at the NCAA Championships in Gainesville, Fla., placing seventh in the team competition and taking away an overall record of 23-8 on the year. Six Huskers earned seven All-America honors at the event, while two competitors (Lora Evenstad and Brittany Skinner) qualified for individual event finals. Nebraska's appearance at the NCAA Championships was its 19th overall in program history.

Kendig and the Huskers posted another strong season in 2011, finishing with a 22-12 record overall. Kendig guided the Huskers to a fourth-place showing at the NCAA Championships, matching their best finish in school history. Nine Huskers earned 11 All-America honors at the event, while seven competitors (Erin Davis, Janelle Giblin, Jamie Schleppenbach, Maria Scaffidi, Emily Wong and Evenstad) qualified for individual event finals. In NU's final season in the Big 12 Conference, Kendig was honored as the 2011 Big 12 Coach of the Year, the seventh such accolade of his career. He also guided the Huskers to their ninth Big 12 Championship - and the first since 2007.

Nebraska put together another outstanding season under Kendig's leadership in 2012, posting a 24-7 record. The Huskers qualified for the NCAA Championships where the team notched an eighth-place finish. Three Huskers garnered a total of eight All-America honors, and all three All-Americans (Jessie DeZiel, Wong and Giblin) qualified for the individual event finals. Nebraska's appearance at the NCAA Championships was its 21st overall in program history. In Nebraska's first season of competition in the Big Ten Conference, Kendig guided the Big Red to the Big Ten Championship, while five Huskers earned All-Big Ten honors. In recognition of his work in the gym

throughout the season, Kendig was named the 2012 Big Ten Coach of the Year.

Kendig continued his impressive coaching career in 2013, as the Huskers captured another Big Ten Conference title and six All-America awards at the NCAA Championships, finishing with an overall record of 19-5. The Huskers qualified for NCAA postseason competition for the 29th time in program history, finishing third at the NCAA Morgantown Regional. The 2013 squad posted three of the highest team scores in school history throughout the year while consistently being ranked as one of the nation's top-10 squads.

Under Kendig's coaching Nebraska earned its third consecutive conference title at the 2013 Big Ten Championships where the Huskers posted their conference championship record score of 197.800. Emily Wong captured her second consecutive Big Ten all-around title, and the team hit an event high 49.725 score on the vault with four gymnasts tying for top honors. Nebraska sent three competitors to the 2013 NCAA Championships in Wong, Jessie DeZiel and Brittany Skinner. Wong placed third overall in the all-around competition and 10th on vault. Wong also took home four All-American awards, while DeZiel pulled down two.

The 2014 season was an exciting one for Kendig and the Huskers, as Nebraska battled its way into the Super Six Finals for the 11th time in school history. NU finished the season with a 27-11 overall record and the Big Ten Conference regular season title. Four Huskers took home seven All-America honors at the NCAA Championships, as DeZiel came away with first-team honors on beam and second-team in the all-around. Blanske and Schleppenbach both added first-team honors on beam, while Schleppenbach finished third overall at the event finals. Wong tacked on three honors, finishing eighth on floor, 14th on beam and fifth in the all-around competition.

Under Kendig's leadership, Wong capped one of the most successful seasons by a Nebraska gymnast in school history. Through the regular season she captured 32 event titles, including 10 all-around crowns. Wong was the 2014 AAI Award winner, an honor given annually to the nation's top gymnast on the basis of athleticism, academic excellence and civic responsibility.

In 2015, NU compiled its best season winning percentage in four seasons with a 28-9 record. Nebraska earned its 17th NCAA Championships bid under Kendig, finishing the season with a 15-1 regular-season record, an eight-place finish at the NCAA Championships and three All-Americans. Blanske earned first-team All-America honors on floor after earning a berth into the event finals, finishing 11th overall. Blanske also grabbed second-team accolades in the all-around. DeZiel closed out her collegiate career with a bang, taking home first-team honors in the all-around with a sixth-place overall finish and a second-team award on vault. Ashley Lambert garnered her first career All-America accolades after a record-setting season, earning second-team honors on floor.

KENDIG'S HUSKER CONNECTION

Kendig's ties to Husker gymnastics date back to 1981, when he served as an assistant under Judy Schalk for three seasons. In his first stint at Nebraska, the Huskers won two Big Eight titles and made NCAA appearances in 1982 and 1983. The 1983 squad was one of only five NU squads in school history to win an NCAA regional.

In 1983, Kendig became the head coach at Indiana University of Pennsylvania, where he stayed until 1992. His teams captured NCAA Division II national titles in 1988 and 1989, won six regional titles and produced 37 All-Americans.

During the 1993 season, Kendig served as head coach at Cornell, where he coached three academic All-Americans. Kendig, who earned a bachelor's degree in physical education from Kentucky in 1979, then returned to his NU roots after the 1993 season. At that time, he also became an instructor at the Woodward Gymnastics Camp in Woodward, Pa. In his 25 years at Woodward, Kendig has advanced from an instructor to a program director to a master staff instructor.

KENDIG YEAR-BY-YEAR

KENDIG YEA				
Year School			Overall	Pct.
	versity of Pen		15-4	.789
	versity of Pen		9-7	.563
	versity of Pen		15-9	.625
	versity of Pen		15-13	.536
	versity of Pen		17-10	.630
	versity of Pen		15-10	.600
	versity of Pen		13-11	.542
	versity of Pen		5-17	.228
	<u>versity of Pen</u>	nsylvania	5-21	<u>.193</u>
Total Nine Years			109-102	.517
1993 Cornell			4-10-1	.409
Total One Year			4-10-1	.409
1994 Nebraska	14-5	3-3	17-8	.680
1995 Nebraska	19-4	6-5	25-9	.727
1996 Nebraska	19-3	6-5	25-8	.758
1997 Nebraska	22-2	6-9-1	28-11-1	.713
1998 Nebraska	14-4	2-4	16-8	.667
1999 Nebraska	19-2	7-8	26-10	.722
2000 Nebraska	25-5	11-4	36-9	.800
2001 Nebraska	18-1	8-6-1	26-7-1	.779
2002 Nebraska	14-2	9-6	23-8	.742
2003 Nebraska	20-1	12-3	32-4	.889
2004 Nebraska	9-5-1	6-4	15-9-1	.600
2005 Nebraska	11-5	10-8	21-13	.618
2006 Nebraska	14-5-1	12-6	26-11-1	.684
2007 Nebraska	16-4	10-8	26-12	.723
2008 Nebraska	10-4	3-5	13-9	.591
2009 Nebraska	11-4	5-3	16-7	.696
2010 Nebraska	15-3	8-5	23-8	.742
2011 Nebraska	9-7	13-5	22-12	.647
2012 Nebraska	12-2	12-5	24-7	.774
2013 Nebraska	12-2	7-3	19-5	.613
2014 Nebraska	13-2	8-9	27-11	.710
2015 Nebraska	15-1	13-8	28-9	.757
2016 Nebraska	23-4	8-8	31-12	.721
Total 23 Years	358-79-2	187-128-2	545-207-4	.721
Career 33 Years	471-191-3	187-128-2	658-319-5	.668



COACHING HISTORY

- Associate Head Coach, Nebraska (2015-present)
- Coach, Nebraska School of Gymnastics (2006-present)
- Assistant Coach, Nebraska (2011-2015)
- Coach, Arizona Sunrays Gymnastics (2001-2006)
 Student Coach, Nebraska (2001)

- ALL-AMERICANS UNDER BRINK
- Hollie Blanske (2014: BB; 2015: FX, AA; 2016: V, FX, AA)
- Jessie DeZiel (2012: V, FX, AA; 2013: BB, AA; 2014: BB, AA; 2015: V, AA)
- Janelle Giblin (2012: V, UB)
- Ashley Lambert (2015: FX)
- Jamie Schleppenbach (2014: BB)
- Emily Wong (2012: BB, FX, AA; 2013: V, BB, FX, AA; 2014: BB, FX, AA)

N NEBRASKA WOMEN'S GYMNASTICS N —

ASSOCIATE HEAD COACH | SIXTH SEASON | NEBRASKA (2001)

Heather Brink enters her second season as Nebraska's associate head coach and her sixth season as a member of the Husker coaching staff. An 11-time All-American at NU, Brink is the Huskers' beam coach and assists with floor choreography and has numerous responsibilities including recruiting, travel accommodations and academics.

She has not only helped develop one of the most talented beam squads in the nation during her tenure on Nebraska's staff, but Brink has also demonstrated unprecedented leadership in and out of the gym. With over 30 years of gymnastics experience, Brink plays an important role in recruiting, program development and team building. Her dedication to the rich program tradition is unparalleled, as she looks to continue leading the Huskers to success in the years to come.

In 2016, Brink's first season as associate head coach, Nebraska finished eighth nationally with a record of 31-12. The Huskers' beam squad was among the strongest in the country, ranking in the top-10 for most of the season. Grace Williams captured eight beam titles on the season, including the Big Ten beam title. Brink also helped Hollie Blanske to first-team All-America honors on vault and second-team All-America honors on floor exercise and in the all-around.

In 2015, Brink helped guide the Huskers to an eighthplace national finish and a third-place finish at the Big Ten Championships. Nebraska's beam lineup posted a season-high score of 49.475 at the B1G Five qualifier, while the Huskers captured six individual beam titles on the season. Brink was instrumental in helping to develop Blanske, Jessie DeZiel and Ashley Lambert into All-America performers in the 2015 season.

Brink helped Nebraska's beam lineup to a recordbreaking performance at the 2014 NCAA Championships, as the Huskers posted a 49.450 to secure their spot in the Super Six finals. In addition, Blanske, DeZiel, Jamie Schleppenbach and Emily Wong took home All-America honors on the event. NU collected nine event titles on beam including a Big Ten champion in Wong.

Brink contributed to Nebraska's continued success in 2013 as the Huskers claimed 13 beam titles including the Big Ten Championship beam title with Wong and Jennifer Lauer posting 9.90 scores. Wong went on to claim second-team All-America accolades on the event.

In her first season as an assistant with the Huskers in 2012, Brink helped coach Wong to first-team All-America honors on beam. Brink's assistance with NU's floor routines also guided DeZiel to first-team All-America honors and Wong to second-team honors on the event



BEFORE NEBRASKA

Brink, who competed for the Huskers from 1997 to 2000, permanently etched her name in the Nebraska record books by winning two national titles at the 2000 NCAA Championships in Boise, Idaho. Brink became the first Husker female to win an all-around national title and the second to win a vault national title in leading the Huskers to the Super Six Finals and a fourth-place national finish. Brink was selected as the Honda Award winner in 2000, representing the nation's top female collegiate gymnast. Brink owns the third-highest uneven bars score in program history and the eighth-highest allaround score. She became the first Husker gymnast to score a 10.0, and recorded three perfect scores during her senior season. She closed her collegiate career as one of the most decorated gymnasts in school history, earning two NCAA titles, 11 All-America awards, six regional titles and eight conference crowns. Brink was inducted into the University of Nebraska Athletics Hall of Fame in 2016.

PERSONAL

Prior to joining the Nebraska staff, Brink worked for Ameritas in Lincoln as a pension administration specialist. Brink is a 2001 graduate of Nebraska with a bachelor's degree in business administration and human resource management. Heather and her husband, Jon, have a two sons, Jaxon (10) and Hunter (5).



N NEBRASKA WOMEN'S GYMNASTICS N

DAN MILLER ASSISTANT COACH | SIXTH SEASON



Assistant coach Dan Miller enters his sixth season with the Nebraska women's gymnastics program in 2016-17. Miller coaches Nebraska's vault and floor squads.

In 2016, Miller helped lead Nebraska to another NCAA Championships appearance, while guiding the vault and floor squads to unprecedented success. Miller helped guide Hollie Blanske to three All-America awards in 2016, including first-team honors on vault and second-team honors on floor exercise and in the all-around. Blanske also won the Big Ten vault championship under Miller's watch, with a 9.975 routine that tied Nebraska's conference championship record.

Miller guided the Husker vault and floor squads to new heights during the 2015 season, helping NU to an eighth-place national finish. Under Miller's leadership, the Huskers set a program record on vault against Penn State with a whopping 49.750 score. In addition, an incredible seven members of NU's deep vault team earned or tied career highs throughout the season. Ashley Lambert helped break vaulting records of her own after becoming the first gymnast in program history to earn perfect 10.0s on a single event in backto-back weeks.

Miller also provided key guidance in the postseason throughout 2015. Blanske earned first-team All-America honors on floor after earning a berth into the event finals, finishing 11th overall at the NCAA Championships. Blanske also grabbed second-team accolades in the all-around, the first of her career. Jessie DeZiel closed out her collegiate career with a bang, taking home firstteam honors in the all-around with a sixth-place overall finish and a second-team award on vault. Lambert garnered her first career All-America accolades after a record-setting season, earning second-team honors on floor. Thanks to Miller's leadership, Nebraska spent most of the season among the top-10 on both vault and floor nationally.

Miller guided Nebraska's vault and floor lineups to great success in 2014, aiding NU in compiling a 27-11 overall record. Several Huskers posted career highs on vault and floor, continually setting the bar high all the way into postseason competition. DeZiel captured NACGC/W regular-season All-America honors, while Emily Wong collected her third consecutive All-America award at the NCAA Championships.

Miller helped Nebraska's vault and floor lineups continue to dominate in 2013. At the Big Ten Championships, the Huskers posted four individual vault scores of 9.95 and a team high 49.725, which helped secure them the Big Ten conference title. Miller guided Brittany Skinner to her individual vault appearance at the NCAA Championships, while Wong and DeZiel earned All-America awards on their events.

During his first season at Nebraska in 2012, Miller guided DeZiel to first-team All-America honors on floor and second-team honors on vault. He also assisted in the development of Janelle Giblin, who earned firstteam honors on vault, and Wong, who earned secondteam honors on floor exercise. Under Miller's tutelage, the Huskers garnered a total of 15 floor titles and 14 vault titles throughout 2012.

BEFORE NEBRASKA

Before arriving at Nebraska, Miller served as owner and head coach for 12 years at Arena Gymnastics in Joliet, III. While at Arena, he coached over 50 Level 10 national qualifiers and 16 national team members. In addition, he guided six gymnasts to Level 10 all-around championships and qualified more than 20 gymnasts to Region 5 All-Star teams. With over 30 years of coaching experience, Miller saw more than 30 athletes receive full-ride scholarships.

In addition to his tenure at Arena, Miller served on the Region 5 Board and as the Region 5 Camp Director for over 10 years. He was honored six times as the Region 5 Junior Olympic Coach of the Year and was awarded the five-and 10-year service award from USA



COACHING HISTORY

- Assistant Coach, Nebraska (2011-present)
- Head Coach, Arena Gymnastics (1999-2011)
- Coach, Cincinnati Gymnastics (1994-1997)

ALL-AMERICANS UNDER MILLER

- Hollie Blanske (2014: BB; 2015: FX, AA; 2016: V, FX, AA)
- Jessie DeZiel (2012: V, FX, AA; 2013: BB, AA; 2014: BB, AA; 2015: V, AA)
- Janelle Giblin (2012: V, UB)
- Ashley Lambert (2015: FX)
- Jamie Schleppenbach (2014: BB)
- Emily Wong (2012: BB, FX, AA; 2013: V, BB, FX, AA; 2014: BB, FX, AA)

Gymnastics. Miller also served as a coach at Cincinnati Gymnastics for three years.

PERSONAL

Dan and his wife, Beth, have two sons: Brandon (14) and Kyle (12).





RUSSELL WARFIELD VOLUNTEER ASSISTANT COACH THIRD SEASON

Russell Warfield enters his third year as a volunteer assistant coach at Nebraska in 2016-17. Warfield assists with the Huskers' floor

choreography, tailoring each routine toward the specific athlete. NU is known nationally and for its outpaine floor soutines

throughout the Big Ten for its outgoing floor routines.

In 2016, Warfield helped lead the Huskers to another NCAA Championships appearance and a 31-12 overall record. He also helped guide Hollie Blanske, who was known for a powerful floor routine, to second-team All-America honors on floor exercise

In Warfield's first season with NU, he helped coach Blanske to first-team All-America recognition on floor, while Ashley Lambert captured second-team All-America honors on floor.

Warfield's background includes coaching and a lifetime of beautiful choreography and performing at multiple levels. A former collegiate gymnast, he boasts experience in coaching gymnasts at various clubs, universities, camps and clinics across the country. Warfield spent many years as a volunteer assistant coach with the University of Georgia as well as a year with UCLA. He has taught at multiple training camps including Woodward, Flipfest and Junior Olympic national training camps. He has choreographed some of the nation's best, including various J.O. national champions, 11 floor champions, Olympic, World Championships and Pan American Games competitors.

 $\dot{Warfield}$ is a native of Middletown, Ohio, and attended Ball State University.



JAKE JUNDT STUDENT MANAGER SECOND SEASON

Jake Jundt enters his second season with the Nebraska women's gymnastics program as the team's student manager. He brings a wealth of gymnastics experience as a competitor to the Nebraska program.

A former gymnast, Jundt competed for nine years with USA Gymnastics in addition to six years with Pioneer Gymnastics Academy and three years with Nebraska School of Gymnastics.

The son of Rob and Gloria Jundt, Jake hails from Lincoln, Neb. The Lincoln Pius X graduate has a brother, Derek, and a sister, Emily. He is majoring in mechanical engineering and is involved with the Formula SAE club.



ADMINISTRATIVE ASSISTANT NINTH SEASON

Karin Fusco joined the Nebraska Athletic Department in January of 2009. She serves as the administrative assistant for women's gymnastics, the men's and women's golf teams and the rifle program.

Prior to joining the Husker staff, Fusco owned her own business, K&S Medical Transcription, while serving as the office manager for KRL Psychological Services.

A Lincoln native, Fusco graduated from Southeast Community College with an associate's degree in word processing and secretarial technology with a medical specialization. She has two sons, Gage and Avery.



TOM DUFRESNE

ATHLETIC TRAINER 19TH SEASON NEBRASKA (1980)

Tom Dufresne enters his 19th year as head women's gymnastics physical therapist and athletic trainer in 2016-17, and serves as the athletic trainer responsible for women's golf, bowling and rifle.

Dufresne also assists in the coordination of rehabilitation for Nebraska's Olympic sports, including men's and women's tennis, volleyball, men's and women's track and field and softball.

A former head student athletic trainer at Nebraska, Dufresne joined the Husker athletic medicine staff as an assistant athletic trainer and physical therapist in 1997. He previously served as an assistant athletic trainer at UCLA for nine years before receiving his master's degree in physical therapy in 1991 at Samuel Merritt College in Oakland, Calif.

Originally from Ventura, Calif., Dufresne graduated from Nebraska in 1980. His brother, Mark, was a letterman on the NU football team in 1976 and 1977.

Tom and his wife, Iffat, have been married for 31 years.



DAN RIDENOUR STRENGTH COACH SECOND SEASON LUTHER COLLEGE (2012)

Dan Ridenour joined the Nebraska Athletic Department as a strength and conditioning intern in July 2015, working primarily with women's gymnastics, before being promoted to an assistant

strength and conditioning coach in July 2016. In his current position, Ridenour serves as the strength coach for the women's gymnastics team and the assistant strength coach for the track and field team. Ridenour is also the video coordinator for the entire strength and conditioning department.

Before Nebraska, Ridenour spent time at St. John's University in Jamaica, N.Y., from January 2015 to June 2015, as the graduate assistant for athletic performance, where he oversaw the strength and conditioning programs for women's volleyball, men's and women's golf and fencing. Additionally, he assisted with the women's soccer program.

Ridenour spent three months in 2014 as an athletic performance intern at the University of Memphis assisting with the Tiger football team. Prior, Ridenour served as the director of athletic training and program development for Spark Athletic in Kuwait City, Kuwait for one year. Additionally, Ridenour was an intern at the University of Minnesota, assisting with all Olympic sports along with football.

A native of Woodville, Ohio, Ridenour graduated with degrees in physical education and communication studies from Luther College in 2012. He was a running back on the Norse football team for three years and served on Luther's Leadership Council for two years. Ridenour transferred to Luther after spending one year at Capital University in Columbus, Ohio.



LINDSEY REMMERS DIRECTOR OF SPORTS NUTRITION EIGHTH SEASON WINTHROP (2005)

As a registered dietitian and board certified specialist in sports dietetics, Lindsey Remmers joined the Nebraska Athletic Department as a full-time staff member in 2008 and serves as the

director of sports nutrition.

In her role, Remmers works to help integrate healthy choices and optimal fueling into daily training routines for all of Nebraska's 24 varsity sports. She provides individual nutritional counseling that focuses on individual performance fueling strategies, hydration and proper supplementation, team nutrition education sessions, on-site and travel meal management, body composition analysis, and eating disorder prevention and counseling. Remmers also assists with the daily operations of the Training Table, administering the food labeling system and participating on the menu management team.

Previously, Remmers served as a volunteer intern for the nutrition staff in 2005, and was promoted to graduate assistant in 2006. She served as the associate director of sports nutrition for the Huskers from 2008 to 2011. Originally from Filley, Neb., she obtained her bachelor of science degree in human nutrition from Winthrop University in South Carolina, where she was also a member of the volleyball team. She helped Winthrop to a pair of conference championships as an athlete and another as a volunteer coach.

Remmers also serves on the Board of Directors for the Collegiate and Sports Dietitians Association. She earned her master's degree in health and human sciences, specializing in exercise science from the University of Nebraska in 2008.



<u>SHERI HASTINGS</u>

ACADEMIC COUNSELOR 11TH SEASON NEBRASKA (1987)

Sheri Hastings serves as an academic counselor at Nebraska. Hastings has been with the athletic department since August of 2006. She will serve as the academic counselor for women's gymnastics,

women's basketball, rifle, bowling and soccer during the 2016-17 academic year.

Before coming to Lincoln, Hastings served as a mathematics learning specialist for Student Support Services at UNL. Prior to that, she was a secondary mathematics teacher at Grand Island High School.

A Grand Island native, Hastings earned her bachelor's degree in secondary mathematics from UNL in 1987. Hastings continued her education at

Nebraska and earned a master's degree in educational psychology in 1995. Hastings and her husband, John, have three daughters, Megan, Kathryn and Abigail.



ASHLEY STONE LIFE SKILLS COORDINATOR SECOND SEASON WICHITA STATE (2010)

Ashley Stone joined the Nebraska Athletic Department as a Life Skills Coordinator in May of 2015. Stone came to athletics from the Nebraska Alumni Association where she served as the

Assistant Director for Student & Alumni Engagement, managing the career development program and advising the 1,400+ member student alumni association.

In the Life Skills department, Stone is responsible for coordinating the Post-Eligibility Opportunites Program and advising Inner Circle, an emerging leader group for second-year to fifth-year student-athletes. Additionally, Stone serves as the designated career counselor and assists with planning and communications for the N Club and various Life Skills and outreach events. Stone also serves as the Life Skills sport contact for football, wrestling, women's gymnastics and softball.

Stone earned her bachelor's degree in integrated marketing communications with a minor in sport management from Wichita State University in 2010 and her master's degree in educational administration with an emphasis in student affairs from the University of Nebraska in 2014.



JAMES HAJEK COMMUNICATIONS CONTACT SECOND SEASON WEBER STATE (2014)

James Hajek is in his second season as the communications contact for the Nebraska women's gymnastics and bowling programs. He joined the Nebraska Communications Office as a student-

assistant in August of 2015 after working as the associate director of broadcasting and media relations with the Los Angeles Dodgers rookieleague affiliate Ogden Raptors in 2015.

A native of Omaha, Neb., Hajek graduated from Weber State University in 2014 with a bachelor's degree in business administration. He was a center on the men's basketball team at Weber State for five seasons from 2010 to 2015 and participated in the 2014 NCAA Division I Men's Basketball Tournament. He is pursuing a master's degree in intercollegiate athletic administration at Nebraska.



KEITH ZIMMER

SENIOR ASSOCIATE A.D./LIFE SKILLS & N CLUB 30TH YEAR WAYNE STATE (NEB.) (1985)

In his 30th year serving Nebraska Athletics, Keith Zimmer leads Nebraska's Life Skills unit within the department. He also serves as the sports administrator for the swimming and diving

team, as well as the men's and women's golf programs. He also oversees all components of Nebraska's Letterwinners N Club. Zimmer also supervises and directs the department's diversity and inclusion initiatives for student-athletes and staff within the Life Skills program. In addition, Zimmer works closely with the College of Business Administration coordinating efforts with the Masters in Intercollegiate Athletics Administration Program.

Zimmer, who started at Nebraska in 1987, carries 30 years of life skills and student services experience and provides support to all current Nebraska student-athletes in addition to providing life skills guidance to alumni student-athletes.

Components of the Husker Life Skills program include individual studentathlete meetings, major life skills events, the Husker Life Seminar, community outreach, graduate school assistance and postgraduate scholarships. Life Skills annually coordinates an Involvement Fair, Student-Athlete Career Fair, Networking Night, the Senior Celebration, Night at the Lied recognition banquet, Diversity and Inclusion and Post-Eligibility Opportunities.

Zimmer, who worked in Nebraska's Academic and Support Services area from 1987 to 2006, while pioneering Nebraska's Life Skills program, is regarded as a national leader in the life skills area. He received one of the top honors in college athletics in September of 2006, when he was chosen for the Dr. Gene Hooks Award as the Life Skills Administrator of the Year. Zimmer has also served as an NCAA Life Skills trainer and is active with the National Consortium for Academics and Sport.

Zimmer oversees the Student-Athlete Advisory Committee and remains active in the Ventures In Partnership program, where student-athletes are integrated into various outreach initiatives with Lincoln Public Schools. Zimmer also pioneered the annual "School is Cool" Jam, which reached more than 100,000 middle-level students in the 12-year existence of the event.

He is an honorary member of the Golden Key National Honor Society and Mortar Board and has received the Chancellor's Award for Exemplary Service to Students.

Zimmer earned his bachelor's degree at Wayne State College and his master's in education from Springfield (Mass.) College. Zimmer and his wife, Michelle, have two sons, Logan and Caden.



PAT LOGSDON EXECUTIVE ASSOCIATE A.D./SWA 37TH YEAR NEBRASKA (1989)

A member of the Nebraska Athletic Department since 1979, Pat Logsdon serves as Executive Associate Athletic Director for Administration and is a member of NU's senior management team. She

is Nebraska's Senior Woman Administrator to the NCAA and the Big Ten Conference and serves on the Big Ten Sports Management Council.

Logsdon's duties include oversight on all administrative issues and operational functions of the Athletic Director's office. She also oversees the areas of Department Travel, including bowl and postseason travel, the Department's Gender Equity Plan, equipment and serves as a liaison to adidas.

In addition, Logsdon manages student-athlete end of season evaluations and exit interviews. She also serves as the sport administrator for volleyball, beach volleyball, softball and men's and women's gymnastics.

Previously, Logsdon spent 23 seasons in football operations, including six seasons as NU's director of football operations, the first female in Division I to serve in that capacity. She handled organization of all recruiting functions, supervised compliance activities and coordinated all football administrative operations, including travel and practice operations.

Logsdon earned a bachelor's degree in education from Nebraska.



Whitney Cave Assistant Ticketing & Engagement Manager



Chad Chiesa IT Operations Manager



Randy Gobel Director of Athletic Facilities (Devaney Center)



Jeff Griesch Senior Associate Communications Director/Operations



Brett Hansen Meet Scorer



Kirk Hartman Executive Director of Video Production



Butch Hug Associate A.D./ Facilities & Events



Chris Lofgreen Meet Announcer



Kale Terrill Event Management Specialist



Andy Wenstrand Director of Creative & Emerging Media



Heidi Wetherbee Assistant Director of Marketing & Fan Experience



Dr. Larry Widman Sports Psychiatrist





ADMINISTRATIVE EXPERIENCE

NEBRASKA (2013-PRESENT)

- Director of Athletics
- MIAMI (FLA.) (2011-12)

• Director of Athletics WISCONSIN (2006-11)

- Deputy Athletic Director (2009-11)
- Executive Associate Athletic Director (2007-09)
- Senior Associate Athletic Director (2006-07)

SOUTH CAROLINA (2004-06)

• Senior Associate Athletic Director

- WISCONSIN-WHITEWATER (1999-03)
- Director of Athletics

PERSONAL

- Education: B.B.A., Wisconsin-Whitewater (1990); Juris Doctorate, Marquette (1995)
- Family: Kristin (wife); Jack, Joseph and Bennett (children)

Shawn Eichorst was recruited and hired by the University of Nebraska in 2012 and quickly displayed an incredible passion for the University and for its student-athletes as well as the State of Nebraska. As the leader of a tradition-rich athletic program with 24 intercollegiate teams, 600-plus studentathletes and more than 325 full-time employees, Eichorst has relied on a strong value system and a student-centered approach to lead the department. Nebraska's primary mission is to provide student-athletes with the resources and support they need to be successful in academics, athletics and life. The health, safety and welfare of student-athletes are priority one and the essence of every decision made at Nebraska. Since Eichorst arrived in Lincoln, resources and services in every student-athlete support unit have been reviewed, improved and enhanced, including academics, athletic medicine, life skills, nutrition, sports psychology, strength and conditioning and performance/research (i.e. Nebraska Athletic Performance Laboratory (NAPL) and the Center for Brain, Biology and Behavior (CB3)).

Eichorst has continued to move Nebraska forward aggressively with several new initiatives to enhance the student-athlete experience. Beginning in the summer of 2015. Nebraska became the first athletic department in the country to offer laptop computers to every studentathlete and created a data analytics department. Husker student-athletes in all sports now receive four-year, full cost of attendance-based scholarships. Nebraska was also the first-known department of athletics to create a post-eligibility opportunity (PEO) program, where every Husker letterwinner who graduates and has exhausted his or her eligibility has an opportunity to pursue either an internship, study abroad or graduate school program valued at \$7,500. Nebraska was also one of the first institutions to create a spring service abroad trip, taking a team of student-athletes and staff to Guatemala in 2015 and to the Dominican Republic in 2016.

Eichorst is in high demand and has made more than 500 public appearances around the state and country and

N NEBRASKA WOMEN'S GYMNASTICS N ———

SHAWN EICHORST DIRECTOR OF ATHLETICS | FOURTH YEAR | WISCONSIN-WHITEWATER (1990)

his monthly radio show and "Connecting on Campus" online column provide opportunities to connect and share the incredible activities, initiatives and accomplishments happening at the greater University and in the department. As a member of the Chancellor's Senior Administrative Team, Eichorst maintains a strong connection and collaboration between the University and athletics.

A highly respected national leader, Eichorst was appointed in 2015 to the Division I Football Oversight Committee. Most recently, Eichorst was named co-chair of the NCAA Division I Football Recruiting ad hoc working group. He also serves on the Big Ten Conference Program and Budget Review Committee. Eichorst was the first Director of Athletics from any conference to visit the Big Ten Conference-based Academic Alliance (formerly known as the Committee on Institutional Cooperation) at its Champaign, III., headquarters. The Big Ten Academic Alliance is a highly successful academic-based consortium of 15 schools, including all 14 in the Big Ten Academic Alliance in several areas, including Digital Humanities and head injury research.

Under Eichorst, Nebraska extended its nation-leading total of CoSIDA Academic All-Americans to 325 and its nation-leading total of NCAA Top Ten Award winners to 17. More than 700 awards were presented at the 26th Annual Student-Athlete Awards Show—A Night at the Lied. In 2015-16, 109 student-athletes earned undergraduate or graduate degrees and the Big Ten Conference honored 209 Husker student-athletes with academic All-Big Ten awards. For the first time in school history, all Nebraska teams had an NCAA Academic Progress Rate (APR) of 960 or higher and the overall Graduation Success Rate (GSR) of 86 percent is the highest in program history. In addition, seven Husker teams (women's basketball, golf, gymnastics, softball, tennis and volleyball and men's tennis) had a GSR of 100 percent as reported in the fall of 2015.

During Eichorst's tenure, Nebraska has won three NCAA team Championships, increasing its total to 27. In 2012-13 and in 2014-15, the Nebraska women's bowling team earned the program's fourth and fifth NCAA titles, while the Husker volleyball team won the 2015 NCAA Championship, the program's fourth national title.

In 2016, the Husker men's track and field team swept the Big Ten Indoor and Outdoor Championships and 14 Nebraska teams competed in NCAA postseason action, including bowling, football, volleyball, women's swimming and diving, wrestling, softball, baseball, men's and women's gymnastics, rifle, and men's and women's indoor and outdoor track and field. In 2015-16, Nebraska produced 41 All-Americans who won 49 national awards, including 21 first-team honorees.

In 2013-14, Nebraska became one of only two NCAA institutions – and the first Big Ten program in history – to qualify for a football bowl game, and advance to NCAA postseason in the major team sports of volleyball, soccer, men's and women's basketball, baseball and softball. Additionally, Nebraska was the only institution to win a postseason game in six of those seven sports.

Nebraska's fan support continues to be unparalleled in college athletics. In 2015-16, top 15 national rankings for average attendance were reached across 10 sports—football, volleyball, men's and women's basketball, wrestling, soccer, softball, baseball and men's and women's gymnastics. Nebraska is the only school in the country to rank among the top 15 nationally in both football and men's basketball attendance and in volleyball and women's basketball. A tribute to loyal Husker fans, two sports lead the nation with consecutive home sellout streaks. Football had 347 consecutive sellouts and volleyball had 204 consecutive regular-season sellouts at the start of the 2016-17 season.

Under Eichorst's leadership, Nebraska continues to focus on improving its facilities and the game-day experience at all athletic venues. In August of 2015, Hibner Stadium and Barbara Hibner Field for soccer and the Sid and Hazel Dillon Tennis Center were completed. A new center-hung video board and sound system was installed in the Devaney Center in 2015 to improve the game-day experience for volleyball, wrestling and men's and women's gymnastics. In 2014, the largest wireless network system at a college football stadium in history was installed in Memorial Stadium, along with a state-of-the-art sound system. In the summer of 2013, Memorial Stadium expansion added the innovative NAPL inside East Stadium next to the Center for Brain, Biology and Behavior (CB3). That same year, Nebraska's men's and women's basketball teams became the primary tenants at Pinnacle Bank Arena, and the renovated Devaney Center became the home for Husker volleyball, wrestling and the men's and women's gymnastics programs.

Eichorst came to Nebraska after serving as Director of Athletics at Miami in 2011 and 2012. He hired legendary men's basketball coach Jim Larrañaga, who led Miami to the NIT Second Round in his first season and ACC regularseason and tournament titles as well as the NCAA Sweet 16 in his second. The women's basketball program posted its highest national ranking in school history (No. 5) and advanced to the Second Round of the NCAA Tournament. The Miami women's tennis team advanced to the NCAA Elite Eight for the fourth straight season, and the baseball team made its 40th consecutive NCAA appearance. The Hurricane women's soccer team posted its first NCAA Tournament win in school history, and the volleyball team made its third straight NCAA Tournament trip.


Before heading to Miami, Eichorst was the Deputy Athletics Director at Wisconsin. He was the Chief Operating Officer and oversaw the department's daily operations, as well as the men's basketball program under the direction of Director of Athletics and former Husker Barry Alvarez.

From 2004 to 2006, Eichorst served as the Senior Associate Athletics Director for Administration at South Carolina, overseeing the department's daily operations, as well as the football and baseball programs under legendary coaches Lou Holtz, Steve Spurrier and Ray Tanner, respectively.

From 1999 to 2003, Eichorst served as the Director of Athletics at Wisconsin-Whitewater, which produced four top 10-percent finishes in the NACDA Directors Cup, one NCAA team title and two NCAA runner-up finishes. The program also featured 11 CoSIDA Academic All-America selections.

A native of Lone Rock, Wis., Eichorst was an all-conference defensive back, three-time letterwinner and 1990 football team captain for the University of Wisconsin-Whitewater. He graduated magna cum laude in business from UW-Whitewater in 1990 and in 2015 was awarded the Distinguished Alumni Award for Professional Achievement. He earned a law degree from Marquette Law School in 1995, practiced law in Milwaukee until 1999 and is a past member of the State Bar of Wisconsin Board of Governors. He served as an assistant adjunct professor of law at Marquette, where he taught classes in sports law. He serves on the Marquette University National Sports Law Institute Board of Advisors and in 2006, Marquette awarded Eichorst the Sports Law Alumnus of the Year Award. He is also a graduate of the Sports Management Institute and serves on its Executive Committee

Shawn and his wife Kristin have three sons: Jack, Joseph and Bennett.



The Eichorst Family (from left): Jack, Joseph, Bennett, Kristin and Shawn

NEBRASKA ATHLETIC ADMINISTRATION



Chris Anderson Associate A.D./ Community, Governmental & Charitable Relations



Marc Boehm Executive Associate A.D./ Development, Ticketing & Events



Chris Brasfield Associate A.D./ Student-Athlete Recruitment and Experience



Bob Burton Senior Associate A.D./ Facilities & Capital Planning



John Jentz Executive Associate A.D./ Chief Financial Officer



Dennis Leblanc Executive Associate A.D./ Academics



Pat Logsdon Executive Associate A.D./ Administration & SWA



Diane Mendenhall Senior Associate A.D./ Ticketing, Premium Seating & Strategic Engagement



Jamie Vaughn Senior Associate A.D./ Compliance



Steve Waterfield Executive Associate A.D./ Performance & Strategic Research



David Witty Senior Associate A.D./ Marketing & Communications



Keith Zimmer Senior Associate A.D./ Life Skills & N Club

UNIVERSITY OF NEBRASKA DEPARTMENT OF ATHLETICS

One Memorial Stadium Lincoln, NE 68588 (800) 755-2565 (402) 472-4224

DIRECTORY

The area code for all numbers liste	d below is (402)
Main Athletic Department	
Academics	
Administration	
Athletic Development	472-3111; 1-800-8-BIG-RED
Athletic Medicine & Training	
Baseball	
Basketball, Men's	
Basketball, Women's	
Bowling	
Business & Finance	
Cheer Squads & Mascots	
Communications	
Community Relations	
Compliance	
Computing Services	
Concessions	
Digital Communications/Huskers.c	om 472-0342
Equipment	
Events	
Facilities	
Football	

Golf, Men's
Golf, Women's
Gymnastics, Men's
Gymnastics, Women's
Husker Team Shop
HuskerVision
Licensing
Life Skills
Lost & Found
Marketing
Rifle
Shipping & Receiving
Soccer
Softball
Strength & Conditioning
Tennis, Men's
Tennis, Women's
Ticketing & Engagement
Track & Field
Volleyball
Wrestling

MISSION STATEMENT

The mission of the University of Nebraska Athletic Department is to serve our student-athletes, coaches, staff and fans by:

- » Displaying INTEGRITY in every decision and action
- » Building and maintaining **TRUST** with others
- » Giving **RESPECT** to each person we encounter
- » Pursuing unity of purpose through TEAMWORK

» Maintaining LOYALTY to student-athletes, co-workers, fans and the University of Nebraska

UNIVERSITY OF NEBRASKA BOARD OF REGENTS



HANK M. BOUNDS, PH.D. UNIV. OF NEBRASKA PRESIDENT SECOND YEAR SOUTHERN MISSISSIPPI (1991)

On Jan. 12, 2015, the Board of Regents appointed lifelong educator Hank M. Bounds, Ph.D., as the seventh president of the University of Nebraska. Bounds began his tenure as president on April 13,

2015, bringing with him a demonstrated record of expanding opportunities for students, improving higher education outcomes and efficiencies, and building successful partnerships with policymakers, donors and business leaders.

Bounds grew up on a small farm in rural Mississippi, where his family raised hogs and cattle and he hauled hay. His service in the Army National Guard helped him pay for college, and he earned bachelor's and master's degrees from the University of Southern Mississippi and a doctorate from the University of Mississippi.

Bounds has devoted his 25-year career to helping change students' lives in the same way education opened doors in his own life. He began as a high school teacher, then rose to principal, superintendent and state superintendent before becoming Mississippi's commissioner of higher education in 2009. In that role, he oversaw a complex system of eight public universities including research universities, regional universities, an academic health science center, historically black institutions, a law center, a school of veterinary medicine and 200 institutes and centers. Together the system enrolled 85,000 students, employed 26,000 faculty and staff, and operated with a combined annual budget of \$4.5 billion, including \$500 million in research and development.

During every year of Bounds' tenure as commissioner, student enrollment and degrees awarded by the institutions in the Mississippi system increased, by a total of 13.3 percent and 11.4 percent, respectively. He advocated with legislative leadership for improved faculty compensation and providing greater opportunities for students. He also provided oversight for private fundraising in excess of \$250 million per year.

Bounds worked with the Board of Trustees to implement a performance-based allocation model that distributed funds equitably and rewarded universities for operating efficiently and achieving attainment outcomes. He designed an efficiencies plan that saved more than \$90 million, an internal audit function, and a comprehensive diversity initiative that led to increased diversity among Mississippi faculty, staff and students.

Bounds also worked with partners to increase educational attainment in Mississippi, including a Center for Education Innovation focused on improving learning opportunities for disadvantaged children. Bounds created an office to foster relationships among university researchers, business and industry, and economic developers. He was tapped by the business community to chair a major statewide initiative to create an action plan to improve Mississippi's competitive position.

Bounds brings this experience to the University of Nebraska, which he believes can serve as a catalyst for change and growth in the lives of students and people in the state and around the world. He is working to make the University of Nebraska a giant in higher education—for the benefit of the state, the country and the world.

Bounds holds faculty appointments in the College of Education and Human Sciences at the University of Nebraska-Lincoln and in the Colleges of Education at the University of Nebraska at Omaha and the University of Nebraska at Kearney. He and his wife, Susie, are the parents of a son, Will, and a daughter, Caroline. They reside in Lincoln, Nebraska.



The Board of Regents consists of eight voting members elected by district for six-year terms, and four non-voting student Regents, one from each campus, who serve during their tenure as student body president. The board supervises the general operations of the university, and the control and direction of all expenditures. The board also includes a corporation secretary who manages all records including agendas, minutes, notices, policies and bylaws. Those documents can be found on the web at nebraska.edu/board/.



The board meets regularly, primarily in Lincoln but also in Omaha and greater Nebraska. Persons wishing to provide information to the board or to appear before it should contact: Corporation Secretary, University of Nebraska, Varner Hall, 3835 Holdrege, Lincoln, NE 68583.



Timothy Clare Lincoln



Bob Phares North Platte



Kent Schroeder, J.D. Kearney



Patrick Davlin Nebraska-Omaha



Omaha

ŀ



Howard Hawks Omaha



Jim Pillen Columbus

Bob Whitehouse

Omaha

Rachel Flaugh

Nebraska-Kearnev



Robert Schafer Beatrice



Daniel Cloonan Nebraska-Medical Center



Spencer Hartman Nebraska-Lincoln



RONNIE GREEN

FIRST YEAR VIRGINIA TECH (1983)

Ronnie Green assumed full authority as the University of Nebraska-Lincoln's 20th chancellor on May 8, 2016. Prior to being named chancellor, Green served for

NEBRASKA'S CHANCELLORS

1871-1876 1876-1882 1884-1889	_	Allen R. Benton Edmund B. Farfield
	—	Estancia d D. Establish
1884-1889		Edmund B. Fameld
		Irvin J. Manatt
1891-1895	—	James H. Canfield
1895-1899	—	George E. MacLean
1900-1908	—	E. Benjamin Andrews
1908-1927		Samuel Avery
1927-1938		E.A. Burnett
1938-1946	_	Chauncey S. Boucher
1947-1953	_	R.G. Gustavson
1953-1954	—	John K. Selleck
1954-1968	—	Clifford Hardin
1968-1971	—	Joseph Soshnik
1972-1975	—	James H. Zumberge
1975-1976	_	Adam C. Breckenridge
1976-1980	—	Roy A. Young
1980-1981	_	Robert H. Rutford
1981-1991	—	Martin A. Massengale
1991-1991	—	Jack Goebel
1991-1995	_	Graham B. Spanier
1995-1996	—	Joan R. Leitzel*
1996-2000		James Moeser
2000-2001	_	Harvey S. Perlman*
2001-2016	—	Harvey S. Perlman
2016-present	_	Ronnie Green
* Interim Char	cellor	

six years as the Harlan Vice Chancellor of the Institute of Agriculture and Natural Resources. In this role, he also jointly served as the Vice President for Agriculture and Natural Resources of the University of Nebraska system. Since 2015, Green also was UNL's Senior Vice Chancellor for Academic Affairs, the institution's chief academic officer and responsible authority in the absence of the chancellor.

Green was raised on a mixed beef, dairy, and cropping farm in southwestern Virginia. He received bachelor and master's degrees in animal science from Virginia Tech and Colorado State University, respectively. His doctoral program was completed jointly at the University of Nebraska and the USDA-ARS U.S. Meat Animal Research Center in animal breeding and genetics in 1988.

Green has served on the animal science faculties of Texas Tech University and Colorado State University, and as the national program

leader for animal production research for the USDA's Agricultural Research Service and executive secretary of the White House's interagency working group on animal genomics within the National Science and Technology Council where he was one of the principal leaders in the international bovine, porcine, and ovine genome sequencing projects. Prior to returning to NU, Green served as senior global director of technical services for Pfizer Animal Health's animal genomics business.

Green has published 130 refereed publications and abstracts, nine book chapters and 56 invited symposia papers; and has delivered invited presentations in 43 U.S. states and 21 countries around the world. He is a past-president of both the American Society of Animal Science and the National Block and Bridle Club, and has served in a number of leadership positions for the U.S. Beef Improvement Federation, National Cattlemen's Beef Association, National Pork Board, Federated Animal Science Societies and the National Research Council. He was named a fellow of ASAS in 2014 and, in 2015, a fellow of the American Association for the Advancement of Science, the world's largest general scientific society.

Ronnie and best friend Jane are the proud parents of four children: Justin, a UNL political science student and political journalist in Washington, D.C.; Nate, a UNL business administration graduate and current UNL law student; Kelli, a UNL student majoring in advertising, public relations and global studies; and Regan, a UNL student majoring in pre-inclusive early childhood education.





JOSEPHINE POTUTO, J.D. FACULTY ATHLETICS REPRESENTATIVE 19TH YEAR RUTGERS' DOUGLASS (1967)

Josephine (Jo) R. Potuto, the Richard H. Larson Professor of Constitutional Law, has been Nebraska's faculty athletics representative (FAR) at the NCAA and

NEBRASKA'S FACULTY REPS In 2002, Potuto was named Outstand

1931-1946	— T.J. Thompson
1947-1958	— Earl Fullbrook
1959-1964	— Charles S. Miller
1965-1968	— Merk Hobson
1969-1970	— John R. Davis
1971-1982	— Keith L. Broman
1982-1997	— James O'Hanlon
1997-present	– Josephine Potuto

In 2002, Potuto was named Outstanding Faculty Athletics Representative by the All-American Football Foundation. From 2008-09 to 2011-12 she was president of the 1A FAR (FARs from FBS institutions). Among her NCAA positions, Potuto spent nine years (the maximum) on the NCAA Division I Committee on Infractions (chair her last two years). She was one of three Big 12 Conference representatives on

the NCAA Division I Management Council, and served on the NCAA Men's Gymnastics Championship Committee and an NCAA-wide (all divisions) committee to advise NCAA staff on student-athlete issues and educational programming for coaches, staff, and student-athletes.

A sports law expert, Potuto regularly lectures and consults on sports issues in general and NCAA processes in particular. She is an expert witness in litigation involving sports issues. She testified before the House Subcommittee on the Constitution regarding due process in NCAA infractions hearings.

In recent years, she has appeared in media reports in the New York Times, Los Angeles Times, USA Today, Washington Post, CBSSports.com, the Chronicle of Higher Education, and Insider Higher Ed among others. She has presented to the Knight Commission on Intercollegiate Athletics, the National Association of College and University Attorneys, the Association of Public and Land Grant Universities, the Texas Commission of Higher Education, NCAA regional conferences, law conferences and law firms, NACDA, and to universities and law colleges, including the Universities of Istanbul, Washington, Maryland, Oklahoma, Santa Clara, Arizona State, Baltimore, and Mississippi.

Potuto is a past adviser to the Uniform Law Commissioners Committee to draft a sports agent statute, has drafted rules governing search and seizure and hearings for the Nebraska Racing Commission, and also has written on issues of gender equity in college athletics. She has authored numerous articles on sports law issues. She just completed articles on NCAA treatment of student-athlete violations and on NCAA and Olympic treatment of athlete violations (co-authored with an Olympic arbitrator).

Potuto delivered the 2012 Chancellor's Distinguished Lecture. She serves on the senate's intercollegiate athletics committee. She is a past member of the UNL academic senate and also served on Nebraska's NCAA site certification steering committee.

Potuto teaches constitutional law, procedure, federal jurisdiction, and sports law. She has been a visiting professor of law at the University of Arizona, Rutgers University, the Cardozo College of Law at New York's Yeshiva University, the University of Oregon, the University of North Carolina, and Seton Hall University. She has worked as an assistant prosecutor in both the Essex and Morris County (N.J.) prosecutor's offices.

Potuto was project director and a drafter of the Uniform Law Commissioners Sentencing and Corrections Act, as well as the drafter for the Nebraska Supreme Court Committee to Draft Criminal Jury Instructions. She is the author of three books. She was elected to membership in the American Law Institute, the Nebraska State Bar Foundation, and the Douglass Society.

Potuto earned her bachelor's degree in journalism at Rutgers' Douglass College, and her master's degree in English literature at Seton Hall. She earned her juris doctorate at the Rutgers Law College.

She is a member of the bars of Nebraska and New Jersey and is admitted to practice before the U.S. Supreme Court, the U.S. Court of Appeals for the Third Circuit, and the U.S. District Courts for Nebraska and New Jersey.

DEANDRE HOPKINS / WIDE RECEIVER



ALPHABOUNCE SEAMLESS DESIGN. LIMITLESS PERFORMANCE.

GRACE WILLIAMS

DANIELLE BREEN

Weenthown

ABBIE EPPERSON

PENN STATE NITTANY LIONS (Lincoln, Neb. | Sunday, Jan. 15 | 1 p.m.)

GENERAL INFORMATION

TEAM INFORMATION

RUTGERS SCARLET KNIGHTS (at New Brunswick, N.J. | Saturday, Jan. 21 | 6 p.m.)

GENE	
Location	New Brunswick, N.J.
Enrollment	
Conference	Big Ten
Nickname	Scarlet Knights
	Scarlet
Arenas	Livingston Recreation Center
	Rutgers Athletic Center
Capacity	
President	Dr. Robert L. Barchi
Director of Athle	etics Patrick Hobbs
SWA	Kate Hickey

IEAW	
Head Coach	Louis Levine (Sixth Year)
Alma Mater	Michigan, 2002
Record at School .	
Office Phone	(848) 932-1545
Assistant Coaches.	Danielle D'Elia (Third Year)
	. Teri Diamond (Second Year)
2016 Record	
Conference Finish.	9th (194.775)
Regional Finish	N/A
NCAA Finish	N/A
2016 High Score	

TEAM INFORMATION

MEDIA INFORMATION

Gymnastics Contact	Jimmy Gill
	(732) 445-2498
Fax	(732) 445-8899
E-mail	jgill@scarletknights.com
Website	www.scarletknights.com

BROWN BEARS (at New Brunswick, N.J. | Saturday, Jan. 21 | 6 p.m.) (at St. Charles, Mo. | Friday, Feb. 17 | 2 p.m.)

GENERAL INFORMATION

Location Providence, R.I. Enrollment
PresidentChristina Paxson Director of AthleticsJack Hayes
MEDIA INFORMATION

Gymnastics Contact	Nick Dow
Office Phone	(401) 863-6069
Fax	(401) 863-1436
E-mailnicho	olas_dow@brown.edu
Websitev	www.brownbears.com

TEAM INFORMATION

Head CoachSara Carver-Milne (15th Year) Alma MaterAlaska-Anchorage, 1997
Record at School
Office Phone
Assistant CoachJim Hayes (2nd Year)
Volunteer Assistant Coach
Madeline Benz (3rd Year)
2016 Record 22-12-2
Conference FinishT-2nd (193.550)
Regional FinishN/A
USAG Finish 4th
2016 High Score 194.075





WEST CHESTER GOLDEN RAMS (at New Brunswick, N.J. | Saturday, Jan. 21 | 6 p.m.)

GENERAL INFORMATION

Location	0
NicknameGolden Ram ColorsPurple and Gold	s
Arena Sturzebecker Health Science Cente Capacity	er O
President Dr. Greg Weisenstein Director of Athletics Dr. Edward M. Matejkovid SWA	с

MEDIA INFORMATION

Gymnastics Contac	tJames Zuhlke
Office Phone	(610) 436-3316
E-mail	jzuhlke@wcupa.edu
Website	www.wcupagoldenrams.com

Head Coach Barbara	Cordova (Seventh Year)
Alma Mater	West Chester, 1988
Office Phone	(610) 436-3215
Assistant Coach She	erri Missimer (Sixth Year)
2016 Record	
Conference Finish	2nd (192.325)
Regional Finish	N/A
USAG Finish	N/A
2016 High Score	193.475

TEAM INFORMATION



MICHIGAN WOLVERINES (at Ann Arbor, Mich. | Saturday, Jan. 28 | 3 p.m.)

GENERAL INFORMATION

Location Enrollment Conference Nickname Colors Arena Capacity President Director of Athletics	43,625 Big Ten Wolverines Maize and Blue Crisler Center 12,707 Mark Schlissel
Director of Athletics SWA	Warde Manuel
	MATION

MEDIA INFORMATION

Gymnastics Contact	Ben Blevins
Office Phone	(734) 763-4423
Fax	(734) 647-1188
E-mail	bblev@umich.edu
Website	www.mgoblue.com

TEAM INFORMATION

Head Coach	Bev Plocki (28th Year)
Alma Mater	West Virginia, 1987
Record at School	
Office Phone	
Assistant Coaches S	cott Sherman (21st Year)
D	ave Kuzara (Fourth Year)
2016 Record	
Conference Finish	1st (197.125)
Regional Finish Ann Ar	bor Regional, 3rd (196.475)
NCAA Finish	N/A
2016 High Score	197.425



OKLAHOMA SOONERS (Norman, Okla. | Friday, Feb. 3 | 6:45 p.m.)

GENERAL INFORMATION

Location	Norman, Okla.
Enrollment	
Conference	Big 12
Nickname	Sooners
Colors	Crimson and Cream
Arena	Lloyd Noble Center
Capacity	11,562
President	David L. Boren
Director of Athletics	Joe Castiglione
SWA	Lindy Roberts

MEDIA INFORMATION

Gymnastics Contact	Chelsey Kraft
Office Phone	
Fax	(405) 325-7623
E-mail	chelseykraft@ou.edu
Website	www.soonersports.com

2016 High Score 198.075

TEAM INFORMATION



GENERAL INFORMATION

DENVER PIONEERS (at Norman, Okla. | Friday, Feb. 3 | 6:45 p.m.)



Location Enrollment Conference Nickname Colors Arena Capacity Chancellor Director of Athletics SWA	
MEDIA INFORMATION	

TEAM INFORMATION		
Head CoachMelissa Kutcher-Rinehart (18th Year)		
Alma Mater Florida, 1993		
Record at School		
Office Phone (303) 871-3395		
Associate Head Coach		
Linas Gaveika (Seventh Year)		
Assistant Coach Robert Ladanyi (Second Year)		
2016 Record 21-8		
Conference Finish 2nd (196.725)		
Regional Finish Minneapolis Regional, 4th (195.700)		
NCAA FinishN/A		
2016 High Score 197.525		

TEXAS WOMAN'S PIONEERS (at Norman, Okla. | Friday, Feb. 3 | 6:45 p.m.)



GENERAL INFORMATION		
LocationDenton, Texas		
Enrollment 15,135		
ConferenceMidwest Independent Conference		
NicknamePioneers		
Colors Maroon and White		
Arena Kitty Magee Arena		
Capacity 1,800		
Chancellor and PresidentDr. Carine Feyten		
Director of Athletics Chalese Connors		
MEDIA INFORMATION		

TEAM INFORMATION Head Coach.....Lisa Bowerman (Sixth Year) Alma Mater

ł	Head Coach Lisa	a Bowerman (Sixth Year)
1	Alma Mater	Illinois State, 2004
F	Record at School	
(Office Phone	(940) 898-2380
1	Assistant CoachGarre	ett Griffeth (Fourth Year)
2	2016 Record	
(Conference Finish	4th (193.325)
F	Regional Finish	N/A
l	JSAG Finish	5th
2	2016 High Score	193.575

IOWA HAWKEYES (Lincoln, Neb. | Sunday, Feb. 5 | 1 p.m.)

GENERAL INFORMATION

MEDIA INFORMATION

Gymnastics Contact	Madison Peterson
Office Phone	(319) 335-9411
Fax	(319) 335-9417
E-mailmadiso	on-peterson@uiowa.edu
Websitew	ww.hawkeyesports.com

MINNESOTA GOLDEN GOPHERS (at Minneapolis, Minn. | Saturday, Feb. 11 | 3 p.m.)

GENERAL INFORMATION

Location	
Enrollment	
Conference	
Nickname	Golden Gophers
Colors	Maroon and Gold
Arena	
Capacity	5,700
President	Eric Kaler
Director of Athletics	Mark Coyle
SWA	Julie Manning

MEDIA INFORMATION

Gymnastics Contact	
Office Phone	(612) 625-4090
Fax	(612) 625-0359
E-mail	olso6441@umn.edu
Website	www.gophersports.com

TEAM INFORMATION
Head CoachJenny Hansen (Third Year)
Alma MaterMinnesota, 2004
Record at School
Office Phone
Assistant Coaches
Geralen Stack-Eaton (Third Year)
Rich Stenger (Third Year)
2016 Record 29-15
Conference Finish 3rd (196.575)
Regional Finish Minneapolis Regional, 2nd (196.175)
NCAA Finish 12th (194.9875)
2016 High Score 197.425



LINDENWOOD LIONS (at St. Charles, Mo. | Friday, Feb. 17 | 2 p.m.)

GENERAL INFORMATION
LocationSt. Charles, Mo. Enrollment
Capacity

MEDIA INFORMATION

Gymnastics Contact.	Daniel Newton
Office Phone	(636) 949-4368
E-mail	. dnewton@lindenwood.edu
Website	. www.lindenwoodlions.com

TEAM INFORMATION

ear)
012
-39
598
ear)
-14
25)
A/A
1st
325



SEATTLE PACIFIC FALCONS (at St. Charles, Mo. | Friday, Feb. 17 | 2 p.m.)

GENERAL INFORMATION

LocationSeattle, Wash	۱.
Enrollment 4,120	С
ConferenceMountain Pacific Sports Federation	n
Nickname Falcon	S
Colors Maroon and White	е
Arena Brougham Pavilion	n
Capacity	С
PresidentDr. Daniel J. Martin	n
Director of AthleticsJackson Stave	а

MEDIA INFORMATION

Gymnastics Contact	Dan Lepse
Office Phone	(206) 281-2741
E-mail	danlepse@spu.edu
Website	.www.spufalcons.com

TEAM INFORMATION

Head CoachLaurel Tindall (42nd Year) Alma MaterSeattle Pacific University, 1975
Office Phone (206) 281-2883
Assistant Coach Sarah Marshall (Eighth Year)
Carly Dockendorf (Seventh Year)
2016 Record 8-22
Conference Finish 4th (193.000)
Regional FinishN/A
USAG Finish3rd
2016 High Score 193.950



CALIFORNIA GOLDEN BEARS (Lincoln, Neb. | Saturday, Feb. 25 | 6 p.m.)

GENERAL INFORMATION

TEAM INFORMATION

	2	S

Location Enrollment	· · · ·
Conference	,
Nickname	Golden Bears
Colors	Blue and Gold
Arena	Haas Pavilion
Capacity	11,877
Chancellor	Nicholas B. Dirks
Director of Athletics SWA	

MEDIA INFORMATION Gymnastics Contact......Mara Rudolph Office Phone...... (510) 642-5363 Fax......(510) 642-3399 E-mail.....marar@berkeley.edu Website www.calbears.com

Head CoachJustin Howell (Fifth Year)
Alma MaterSan Jose State, 1999
Office Phone
Associate Head Coach
Elisabeth Crandall-Howell (Fifth Year)
Assistant Coach Holly Thomas (First Year)
2016 Record 27-14
Conference Finish 4th (196.725)
Regional Finish Tuscaloosa Regional, 2nd (195.925)
NCAA Finish 7th (195.950)
2016 High Score 197.500

SOUTHEAST MISSOURI REDHAWKS (Lincoln, Neb. | Saturday, Feb. 25 | 6 p.m.)

GENERAL IN	FORMATION
Location Enrollment ConferenceMidwest In Nickname Colors Arena Capacity President Director of Athletics SWA	

TEAM INFORMATION	
------------------	--

Head Coach	. Kristi Ewasko (Fifth Year)
Alma Mater	Auburn, 2004
Office Phone	(573) 651-2604
Assistant Coaches Bri	ttney Emmons (First Year)
	Chris Licameli (First Year)
2016 Record	
Conference Finish	2nd (194.375)
Regional Finish	N/A
NCAA Finish	N/A
2016 High Score	

MEDIA INFORMATION

Gymnastics Contact	Kevin Scanlon
Office Phone	(573) 651-2937
E-mail	kscanlon@semo.edu
Website	www.gosoutheast.com

GENERAL INFORMATION

UTAH STATE AGGIES (Lincoln, Neb. | Saturday, Feb. 25 | 6 p.m.)



AST

Location.....Logan, Utah Conference ... Mountain Rim Gymnastics Conference Nickname Aggies Colors Navy Blue, White and Pewter Grey Arena......Dee Glen Smith Spectrum Capacity...... 10,270 PresidentStan L. Albrecht Director of Athletics..... John Hartwell SWA..... Jana Doggett

MEDIA INFORMATION

Gymnastics Contact	Wade Denniston
Office Phone	(435) 797-1361
E-mail	wade.denniston@usu.edu
Website	www.utahstateaggies.com

Head Coach.....Nadalie Walsh (Fourth Year) Alma Mater...... Wisconsin-Oshkosh, 2000 Office Phone (435) 797-1494 Assistant Coaches.....Andi Dolinsky-Webb (Fourth Year)Chris Bogantes (First Year) 2016 Record 10-15 Conference Finish...... 4th (195.875) Regional Finish...Salt Lake City Regional, 5th (195.025)

NCAA FinishN/A 2016 High Score 196.025

TEAM INFORMATION

ILLINOIS FIGHTING ILLINI (at Champaign, III. | Saturday, March 11 | 2 p.m.)


GENERAL INFORMATION

Location Enrollment	
Conference	
Nickname	Fighting Illini
Colors	
Arena	Huff Hall
Capacity	
President	Timothy L. Killeen
Director of Athletics	Josh Whitman
SWA	. Maria Ochoa Woods

MEDIA INFORMATION

Gymnastics Contact	Grace Duggan
Office Phone	
E-mail	gracead@illinois.edu
Website	www.fightingillini.com

TEAM INFORMATION		
Alma Mater Office Phone	Kim Landrus (Sixth Year) lowa State, 1997 (217) 333-7974 Jacob Lee (Third Year)	
	ristina Comforte (First Year) 13-17	
Regional FinishSalt L NCAA Finish		



MARYLAND TERRAPINS (at Champaign, Ill. | Saturday, March 11 | 2 p.m.)

GENERAL	. INFORMATION
Location	College Park, Md.
Enrollment	
Conference	Big Ten
Nickname	Terrapins, Terps
Colors I	Red, White, Black and Gold
	XFINITY Center
Capacity	17,950
	Dr. Wallace Loh
	Kevin Anderson
SWA	Lori Ebihara

MEDIA INFORMATION

Gymnastics Contact	Anna LaBonte
Office Phone	
E-mail	alabonte@umd.edu
Website	www.umterps.com

Head Coach......Brett Nelligan (Eighth Year) Alma Mater.....Massachusetts, 2003 Record at School115-88-2 Office Phone(301) 314-7007 Assistant Coaches....Erinn Dooley (Eighth Year)Evan Eigner (First Year) 2016 Record7-24 Conference Finish......10th (194.025) Regional FinishN/A NCAA FinishN/A 2016 High Score196.025

TEAM INFORMATION



MICHIGAN STATE SPARTANS (at Champaign, Ill. | Saturday, March 11 | 2 p.m.)

GENERAL INFORMATION		
East Lansing, Mich.		
Big Ten		
Spartans		
Green and White		
Jenison Field House		
5,017		
. Dr. Lou Anna K. Simon		
Mark Hollis		
Shelley Appelbaum		

MEDIA INFORMATION

Gymnastics Contact	Jamie Baldwin
Office Phone	(517) 355-2271
Fax	(517) 353-9636
E-mail	jweir@ath.msu.edu
Website	.www.msuspartans.com

2016 High Score 196.350



GENERAL INFORMATION

OHIO STATE BUCKEYES (at Champaign, Ill. | Saturday, March 11 | 2 p.m.)



Location Enrollment Conference Nickname Colors Arena Capacity Chancellor	
Director of Athletics SWA	
-	

MEDIA INFORMATION

Gymnastics Contact	Brett Rybak
Office Phone	5
Fax	(614) 292-8547
E-mail	rybak.13@osu.edu
Websitewww.c	phiostatebuckeyes.com

TEAM INFORMATION		
Head CoachCarey Fagan (13th Year) Alma MaterPenn State, 1998		
Office Phone		
Regional Finish Minneapolis Regional, 5th (194.775) NCAA FinishN/A 2016 High Score		

2017 POSTSEASON INFORMATION

BIG TEN CHAMPIONSHIPS

Saturday, Warch 18 1	IME IBA
Location	New Brunswick, N.J.
Host School	Rutgers
Meet Time	
Arena (Capacity) Rutge	ers Athletic Center (8,000)
Host Contact	Jimmy Gill
Office Phone	(732) 445-8103
Fax	(732) 445-8899
Website	.www.scarletknights.com



NCAA REGIONALS

Saturday, April 1 Time	
Lincoln Regional	
Location Host School	
ArenaBob	
Athens Regional	5 1
Location	Athens. Ga.
Host School	
Arena	0
Champaign Regional	-
Location	Champaign, Ill.
Host School	Illinois
Arena	State Farm Center
Fayetteville Regional	
Fayetteville Regional Location	Fayetteville, Ark.
	-
Location	Arkansas
Location Host School	Arkansas
Location Host School Arena	Arkansas Barnhill Arena
Location Host School Arena Morgantown Regional Location	Arkansas Barnhill Arena Morgantown, W.Va.
Location Host School Arena Morgantown Regional	Arkansas Barnhill Arena Morgantown, W.Va. West Virginia
Location Host School Arena Morgantown Regional Location Host School	Arkansas Barnhill Arena Morgantown, W.Va. West Virginia
Location Host School Arena Morgantown Regional Location Host School Arena	Arkansas Barnhill Arena Morgantown, W.Va. West Virginia WVU Coliseum
Location Host School Arena Morgantown Regional Location Host School Arena Seattle Regional Location	Arkansas Barnhill Arena Morgantown, W.Va. West Virginia WVU Coliseum Seattle, Wash.
Location Host School Arena Morgantown Regional Location Host School Arena Seattle Regional	Arkansas Barnhill Arena Morgantown, W.Va. West Virginia WVU Coliseum Seattle, Wash.

NCAA CHAMPIONSHIPS

Semifinals: Friday, April 14	Time TBA
Super Six: Saturday, April 1	5 Time TBA
Location	St. Louis, Mo.
Arena	Chaifetz Arena
Host Missouri and the St. Loui	is Sports Commission



2016 SEASON REVIEW

an and a state of the state of the

2016 SENIOR HOLLIE BLANSKE

in.

2016 SEASON REVIEW

The Nebraska women's gymnastics team rounded out the 2016 season with an eighth-place finish in the team competition at the NCAA Championships in Fort Worth, Texas. The Huskers made their 24th NCAA appearance, as NU put together a 31-12 overall record and a 7-2 regular-season record in the Big Ten. Senior Hollie Blanske added three All-America honors to give her a total of six for her outstanding career. The Huskers took home a combined 51 individual event titles and numerous conference and national awards.

"I thought the way it ended up, it was a very successful season," Nebraska Coach Dan Kendig said. We faced some adversity, but the team kept working hard. I'm really proud of them, and I think that the thing I'm the most proud of is their energy and their fight. We were right in the hunt at the Big Ten Championships and we did well at regionals and the NCAA Championships as well."

Nebraska's 31 wins rank second in program history and are the most since the 2003 team went 32-4.

The Huskers began the season with victories in each of their first four meets, including an upset victory over then-No. 3 Michigan. The Huskers continued to put up consistent scores throughout the season, culminating in the season-high score of 197.350 against Utah State on Senior Day.

The Huskers won their B1G Five qualifying meet with a score of 197.000 to earn the second overall seed at the Big Ten Championships at the Devaney Center in Lincoln. NU put up a solid 196.900, but came up just short of Michigan's 197.125, as the Huskers finished second at the Championships.

Nebraska finished second at the NCAA Iowa City Regional to eventual national champion Oklahoma. The Huskers' score of 196.550 gave them a bid to the program's 24th NCAA Championship meet.

The Huskers finished fifth in their session and eighth overall at the Championships with a solid score of 195.775.

Blanske finished her career as a Husker by doubling her All-America honors at the 2016 NCAA Championships. Blanske earned first-team honors on vault and second-team honors on floor exercise and in the all-around. She also grabbed 16 individual titles throughout the season, with four coming in the all-around. Blanske rounded out her career with a total of 32 individual titles. She was named first-team All-Big Ten and captured the Big



 $Ten \, champion ship \, with \, a \, career-high \, 9.975 \, on \, vault.$

Blanske led the way for the Huskers in athletics, academics and community outreach, as she was selected as Nebraska's 2016 HERO Leadership Award winner and was a nominee for Nebraska's Female Student-Athlete of the Year. Blanske was an NACGC/W Scholastic All-American for the third year in a row and she was also selected to the academic All-Big Ten team for a third consecutive year.

Classmate Madison McConkey found balance in her final season, competing on three events throughout her senior year. She was the lead-off competitor on balance beam in 13 of the 14 meets during the season and saw action on the uneven bars and floor exercise multiple times throughout the season.

McConkey was able to set career highs on all three events in her last season as a Husker. During the first home meet against Rutgers, she produced a career-high 9.80 on the uneven bars. She also hit a career-high 9.85 on balance beam at Nebraska's annual Masters Classic. On Senior Day against Utah State, McConkey shined on floor exercise, scoring a career-high 9.80.

Jennie Laeng became a strong all-around performer for the Big Red in her junior campaign. Laeng was a consistent contributor on vault,

2016 NEBRASKA TEAM RESULTS					
OPPONENT	VAULT	BARS	BEAM	FLOOR	TOTAL
at Arizona State Triangular	48.650	48.200	48.350	48.850	194.050
at Penn State	48.625	49.025	49.350	49.150	196.150
Rutgers	49.200	48.775	48.950	48.900	195.825
Michigan	49.025	49.200	49.250	49.300	196.775
<u>at Iowa</u>	49.125	49.000	49.100	49.125	196.350
Minnesota	48.800	49.025	48.900	49.375	196.100
<u>at Iowa State Quadrangular</u>	48.925	49.050	48.775	48.600	195.350
Masters Classic	49.000	48.800	49.325	49.275	196.400
<u>Utah State</u>	49.275	49.475	49.250	49.350	197.350
at B1G Five	49.000	49.150	49.375	49.475	197.000
Big Ten Championships	49.275	49.475	49.125	49.025	196.900
at NCAA Iowa City Regional	48.925	49.225	49.125	49.275	196.550
at NCAA Semifinals	49.0500	48.7875	48.9750	49.9625	196.7750
Season Highs	49.275	49.475	49.375	49.475	197.350

averaging above a 9.85 for the 2016 season. Laeng also provided strong scores on uneven bars, balance beam and floor exercise for the Big Red in 2016. She was at her best to begin the season at Arizona State, winning each event and hitting a career-high score of 39.350 to win her first all-around title.

Laeng earned several nominations from the Big Ten throughout the season, earning second-team All-Big Ten honors. She was named Big Ten Gymnast of the Week on Jan. 11, and Big Ten Event Specialist of the Week on Feb. 1. She continued to shine on bars, earning Big Ten all-championship-team accolades for her 9.90 routine at the conference meet. She produced career highs on balance beam with a 9.90 twice throughout the season and on floor exercise with a 9.925 routine at the B1G Five meet in Columbus, Ohio.

Laeng was named an NACGC/W Scholastic All-American for a third time, and she earned academic All-Big Ten honors for the second year in a row.

After a record-breaking sophomore season, Ashley Lambert battled injuries and adversity in her junior campaign. Lambert still achieved career highs on uneven bars with a score of 9.875 and on balance beam with a 9.825 twice in her junior season. She remained strong academically, as she earned academic All-Big Ten honors for the second year in a row.

Danielle Breen emerged as one of Nebraska's top all-around performers, producing career highs above 9.90 on all four events in her sophomore season. Breen proved to be a consistent performer, hitting 43 out of 44 routines on the way to secondteam All-Big Ten honors in 2016.

At the Big Ten Championships, Breen earned a spot on the Big Ten all-championship team on uneven bars and in the all-around for her performances. She also placed second in the allaround at the Big Ten Championships with her careerhigh score of 39.500. At NCAA Championships, Breen showed her steadiness hitting above a 9.80 on three of the four events, helping the Huskers to an eighth-place finish. A standout outside of the gym, Breen earned NACGC/W Scholastic All-America honors as a sophomore. She earned the 2016 Big Ten Sportsmanship award and was named

HUSKERS FINISH EIGHTH NATIONALLY IN 2016



Hollie Blanske was a six-time All-American and a two-time All-Big Ten performer for the Huskers. She capped her career in 2016 with three All-America honors at the NCAA meet.

academic All-Big Ten.

Grace Williams solidified her spot as one of Nebraska's top all-around performers as a sophomore. She earned eight beam titles throughout the 2016 season and achieved careerhighs on three events.

Williams was named first-team All-Big Ten and earned spots on the Big Ten all-championship team on uneven bars and balance beam. She was also the co-champion on balance beam at the Big Ten Championships and at the NCAA lowa City Regional to help the Huskers to their 24th NCAA Championships appearance.

Williams hit 49 of 53 routines and earned 13 total event titles in 2016, reaching career-high scores on uneven bars and floor exercise with scores of 9.925 on both. She also scored a near-perfect 9.95 balance beam routine to help the Huskers to an upset of then-No. 3 Michigan. She also earned a career-high all-around score against Michigan, hitting a 39.500. In the classroom Williams earned academic All-Big Ten honors.

After some early injuries, Sienna Crouse proved to be a solid performer in the Husker lineup during her freshman season. Crouse became a three-event specialist on the vault, uneven bars and floor exercise. At the 2016 Big Ten Championships, Crouse hit a career-high 9.90 on bars and earned a career-high 9.875 score on floor exercise. She was named to the 2016 Big Ten all-championship team on uneven bars. She also achieved a personal best of 9.80 twice throughout the season on vault.

At the NCAA Championships, Crouse contributed important routines to help the Huskers finish eighth in the country. She put up the second highest floor score for the Huskers with a score of 9.8625, only .0125 behind Blanske.

Crouse also got off to an excellent start in the classroom, earning NACGC/W Scholastic All-America honors in 2016.

Catelyn Orel came on strong for the Huskers in her freshman season, competing and providing depth on all four events. Orel earned her first event title against Utah State in the final home meet of the season with a career-high 9.925 on the uneven bars. She also took 11th out of the 60 competitors that competed on bars at the Big Ten Championships with a score of a 9.875.

Orel scored a personal best on vault, with a 9.80, and in the all-around, with a 39.250, to help the Huskers knock off third-ranked Michigan on Jan. 29. A solid floor performer, Orel hit a high mark of 9.875 twice throughout the season and hit a solid 9.775 on balance beam against Iowa on Feb. 2.

At the NCAA Championships, Orel stepped up, contributing the highest bars score for the Huskers with a 9.8375. Orel also provided a solid floor score and added to the beam lineup to help the Huskers finish eighth at the championships.

Orel was named an NACGC/W Scholastic All-American for her work in the classroom as a freshman.

Megan Schweihofer became a strong threeevent specialist for the Huskers in her freshman season. She proved to be a consistent beam worker throughout the season, earning two titles on the event and earning a career-high 9.925 at the B1G Five meet in Columbus, Ohio. Schweihofer averaged above a 9.80 on both vault and balance beam for the 2016 season.

Schweihofer shined on vault, leading the way for the Huskers with a score of 9.85 at the NCAA lowa City Regional to help the team earn its 24th NCAA appearance. She also earned her first title on the event against Rutgers, scoring her career high of 9.90. Schweihofer saw some action on floor exercise at the beginning of the season, producing a personal-best 9.875 on the event against Michigan. Schweihofer also earned NACGC/W Scholastic All-America honors as a freshman.

Freshman Kelli Chung trained on all four events early in the season, but suffered an elbow injury that kept her from contributing her gymnastics in 2016. Megan Kuo provided depth to the balance beam lineup in her first season as a Husker. Kuo became a beam specialist, earning an exhibition spot against Minnesota and Michigan in the 2016 season. Kami Shows provided strong depth for the Huskers in her freshman season, earning exhibition spots on uneven bars and balance beam during 2016. She scored a 9.85 in exhibition on uneven bars against Utah State. Shows also competed in exhibition on balance beam at the annual Masters Classic.

The Huskers continued their strong work in the classroom in 2016, as they were one of 23 gymnastics programs across the country that were honored for finishing among the top 10 percent nationally in the Academic Progress Rate (APR). Six Huskers were named NACGC/W Scholastic All-Americans, and the team placed six on the academic All-Big Ten team. NU gymnasts earned a total of 18 spots on the Nebraska Scholar-Athlete Honor Roll across the fall and spring semesters and 12 spots on the Tom Osborne Citizenship Team in 2016.

Head coach Dan Kendig ended his 23rd season with the Huskers with a record of 545-207-4 and a career mark of 658-319-5. Kendig's 545 wins as head coach of the Nebraska program place him third among active coaches across all sports in Nebraska history, trailing softball coach Rhonda Revelle and volleyball coach John Cook. Kendig continues to be the program's all-time winningest coach with 14 conference titles and 18 NCAA championship appearances.

STRONG FINISH AT NCAAS

 Nebraska finished with a team score of 195.775 at the NCAA Championships in Fort Worth, Texas, good for eighth in the nation.

 Hollie Blanske earned three All-America honors to give her a total of six for her career. She was named a firstteam All-American on vault and earned second-team All-America honors on floor exercise and in the all-around.

SUCCESS IN THE BIG TEN

- Nebraska tied for second in the Big Ten regular-season standings with a 7-2 record.
- The Huskers took second at the Big Ten Championships with a score of 196.900. Hollie Blanske took home a share of the vault title with a 9.975, and Grace Williams was co-champion on beam with a 9.925. Blanske, Williams, Danielle Breen, Sienna Crouse and Jennie Laeng earned spots on the Big Ten all-championship team.
- Four Huskers earned All-Big Ten honors: Hollie Blanske (First Team), Grace Williams (First Team), Danielle Breen (Second Team) and Jennie Laeng (Second Team).
- Jennie Laeng (Jan. 11) and Hollie Blanske (Jan. 25) were selected Big Ten Gymnast of the Week in 2016. Laeng (Feb. 1) was also chosen as the Big Ten Event Specialist of the Week.

SUPERIOR STAFF

 Head Coach Dan Kendig finished his 23rd season at Nebraska with a 658-319-5 career mark and a 545-207-4 NU mark, continuing his impressive career as the winningest coach in NU women's gymnastics history.

ACADEMIC EXCELLENCE

- A total of six Huskers earned NACGC/W Scholastic All-America honors in 2016: Hollie Blanske, Danielle Breen, Sienna Crouse, Jennie Laeng, Megan Schweihofer and Catelyn Orel.
- Six Huskers garnered academic All-Big Ten honors, giving the women's gymnastics program 174 total academic all-conference selections. Hollie Blanske, Madison McConkey, Jennie Laeng, Ashley Lambert, Danielle Breen and Grace Williams each earned academic all-conference honors.

2016 BIG TEN CHAMPIONSHIPS

LINCOLN, NEB. | BOB DEVANEY SPORTS CENTER | MARCH 19, 2016

Team	' Vault	Bars	Beam	Floor	Total
1. Michigan	49.200	49.275	49.200	49.450	197.125
2. NEBRASKA	49.275	49.475	49.125	49.025	196.900
3. Minnesota	49.050	49.075	48.100	49.350	196.575
4. Penn State	48.900	48.975	49.100	49.175	196.150
T5. Iowa	49.175	48.875	48.700	49.125	195.875
T5. Ohio State	49.025	49.100	48.700	49.050	195.875
7. Michigan State	49.000	48.975	48.100	49.400	195.475
8. Illinois	48.350	48.975	48.825	49.025	195.175
9. Rutgers	48.925	48.775	48.075	49.000	194.775
10. Maryland	48.525	48.625	47.675	49.200	194.025

VAULT

1.	Hollie Blanske, Nebraska	9.975
2.	Mollie Drenth, Iowa	9.925
	Olivia Karas, Michigan	9.925
4.	Danielle Breen, Nebraska	9.90
5.	Lindsay Mable, Minnesota	9.875
6.	Lisa Burt, Michigan State	9.85
	Misty-Jade Carlson, Iowa	9.85
	Talia Chiarelli, Michigan	
	Briannah Tsang, Penn State	9.85
10.	Riahannah Ali, Rutgers	
	Michelle Burns, Ohio State	9.825
	Alexis Mattern, Ohio State	9.825
	Austin Sheppard, Michigan	9.825
	Jenna Williams, Rutgers	9.825
	Nikki Youd, Iowa	9.825
16	Jennie Laeng, Nebraska	
	Megan Schweihofer, Nebraska	9.80
	Grace Williams, Nebraska	9.80
32	Sienna Crouse, Nebraska	9.775

UNEVEN BARS

1.	Brianna Brown, Michigan	9.95
	Kiera Brown, Penn State	9.95
3.	Danielle Breen, Nebraska	9.90
	Sienna Crouse, Nebraska	
	Jennie Laeng, Nebraska	9.90
	Grace Williams, Nebraska	9.90
	Kaitlyn Hofland, Ohio State	9.90
	Sunny Kato, Illinois	
	Lindsay Mable, Minnesota	9.90
	Hailee Westney, Michigan State	
11.	Hollie Blanske, Nebraska	9.875
	Catelyn Orel, Nebraska	
	Lisa Burt, Michigan State	
	Micki Shank, Rutgers	
15.	Bailie Holst, Minnesota	
	Olivia Karas, Michigan	9.85
	Lizzy LeDuc, Illinois	
	Sarah Lyons, Illinois	
	Lindsay Williams, Michigan	
	····	

BALANCE BEAM

1.	Grace Williams, Nebraska	9.925
	Nicole Artz, Michigan	9.925
	Lindsay Mable, Minnesota	9.925
4.	Hanna Nordquist, Minnesota	9.90
5.	Jennie Laeng, Nebraska	9.875
	Lindsay Williams, Michigan	9.875
7.	Danielle Breen, Nebraska	9.85
	Talia Chiarelli, Michigan	9.85
	Bridget Hodan, Illinois	9.85
	Jessica Jones, Penn State	9.85
	Sunny Kato, Illinois	9.85
	-	

Mason Hosek, Penn State
 Olivia Karas, Michigan
 9.825
 Nicole Medvitz, Penn State
 9.825
 Angel Metcalf, Iowa
 9.825
 Briannah Tsang, Penn State
 9.825
 25. Madison McConkey, Nebraska

- 30. Hollie Blanske, Nebraska9.725
- 50. Megan Schweihofer, Nebraska9.50

FLOOR EXERCISE

1.	Nicole Artz, Michigan	9.975
2.	Elena Lagoski, Michigan State	9.95
	Lindsay Mable, Minnesota	
4.	Hollie Blanske, Nebraska	9.90
	Talia Chiarelli, Michigan	9.90
	Kira Frederick, Michigan State	9.90
	Oni Timothy, Penn State	
8.	Sienna Crouse, Nebraska	
	Riahannah Ali, Rutgers	
	Nichelle Christopherson, Michigan.	
	Abby DeMuse, Minnesota	
	Kathy Tang, Maryland	
13.	Danielle Breen, Nebraska	
	Bailey Abernathy, Minnesota	
	Brianna Brown, Michigan	9.85
	Erin Buchanan, Illinois	
	Lisa Burt, Michigan State	9.85
	Abbie Epperson, Maryland	9.85
	Ciara Gardner, Minnesota	
	Taylor Harrison, Ohio State	9.85
	Drew Hendershot, Michigan State	9.85
	Mason Hosek, Penn State	9.85
	Olivia Karas, Michigan	9.85
	Lizzy LeDuc, Illinois	9.85
	Alexis Mattern, Ohio State	9.85
	Ashley Noll, Michigan State	9.85
	Macey Roberts, Maryland	9.85
	Briannah Tsang, Penn State	9.85
	Lindsay Williams, Michigan	9.85
44.	Grace Williams, Nebraska	
58.	Catelyn Orel, Nebraska	9.625
60.	Jennie Laeng, Nebraska	9.25

ALL-AROUND

1.	Lindsay Mable, Minnesota	39.650
2.	Danielle Breen, Nebraska	39.500
	Nicole Artz, Michigan	39.500
4.	Hollie Blanske, Nebraska	39.475
5.	Olivia Karas, Michigan	39.450
6.	Grace Williams, Nebraska	39.400
7.	Lisa Burt, Michigan State	39.350
8.	Briannah Tsang, Penn State	39.325
9.	Angel Metcalf, Iowa	39.225
	Brianna Brown, Michigan	
	Jennie Laeng, Nebraska	



NEBRASKA CONFERENCE HONORS

ALL-BIG TEN TEAM

Hollie Blanske	First-Team
Grace Williams	First-Team
Danielle Breen	Second-Team
Jennie Laeng	Second Team
BIG TEN ALL-CHAMPIC Hollie Blanske	
Danielle Breen	Bars All-Around

Danielle Breen	Bars, All-Around
Sienna Crouse	Bars
Jennie Laeng	Bars
Grace Williams	

BIG TEN GYMNAST OF THE YEAR

2012	Sharaya Musser, Penn State
2013	Joanna Sampson, Michigan
2014	Emily Wong, Nebraska
2015	Lindsay Mable, Minnesota
2016	Lindsay Mable, Minnesota

BIG TEN FRESHMAN OF THE YEAR

2012	Jessie DeZiel, Nebraska
2013	Lindsay Mable, Minnesota
2014	Nicole Artz, Michigan
2015	Brianna Brown, Michigan
	Briannah Tsang, Penn State
2016	Olivia Karas, Michigan
BIG TEN COACH	H OF THE YEAR

2012	Dan Kendig, Nebraska
2013 Meg	Stephenson, Minnesota
	Stephenson, Minnesota
2015	Bev Plocki, Michigan
	enny Hansen, Minnesota



Grace Williams shared the Big Ten beam title in 2016 with a score of 9.925.

2016 NCAA IOWA CITY REGIONAL

IOWA CITY, IOWA | CARVER-HAWKEYE ARENA | APRIL 2, 2016

Team	Vault	Bars	Beam	Floor	Total
1. Oklahoma	49.275	49.575	49.425	49.300	197.575
2. NEBRASKA	48.925	49.225	49.125	49.275	196.550
3. Arkansas	48.375	49.100	49.025	49.000	195.550
4. Iowa	48.525	49.425	49.100	48.400	195.450
5. Central Michigan	48.375	48.875	48.900	48.525	194.675
6. Kent State	48.450	48.650	48.850	48.575	194.525

VAULT

1.	Chayse Capps, Oklahoma9.90
2.	Haley Scaman, Oklahoma 9.875
	Amanda Wellick, Arkansas 9.875
4.	Megan Schweihofer, Nebraska9.85
	Keeley Kmieciak, Oklahoma 9.85
	Hunter Price, Oklahoma
7.	Mollie Drenth, Iowa 9.825
	Rose Piorkowski, Iowa 9.825
9.	Hollie Blanske, Nebraska9.80
	Nicolle Eastman, Kent State 9.80
	Charity Jones, Oklahoma
	Braie Speed, Arkansas 9.80
	Karlee Teet, Central Michigan 9.80
14.	Jennie Laeng, Nebraska9.775
	Denasiha Christian, Ball State 9.775
16.	Danielle Breen, Nebraska9.75
	Sienna Crouse, Nebraska
	Grace Williams, Nebraska9.75
	UNEVEN BARS
1.	McKenzie Wofford, Oklahoma 9.95
2.	Keeley Kmieciak, Oklahoma 9.925
	Nicole Lehrmann, Oklahoma 9.925
4.	Hollie Blanske, Nebraska9.90
	Chayse Capps, Oklahoma
	Mollie Drenth, Iowa
	Angel Metcalf, Iowa
8.	Stephani Canizaro, Arkansas
	Erin Freier, Arkansas
	Lexi Mura, Iowa 9.875
	Haley Scaman, Oklahoma 9.875
	Johanny Sotillo, Iowa
	Melissa Zurawski, Iowa 9.875
14.	Sienna Crouse, Nebraska9.85
	Grace Williams, Nebraska
	AJ Jackson, Oklahoma
17	Catelyn Orel, Nebraska
	Danielle Breen, Nebraska
	Jennie Laeng, Nebraska9.80
	-
	BALANCE BEAM
1.	Grace Williams, Nebraska9.90

1.	Grace Williams, Nebraska	9.90
	Natalie Brown, Oklahoma	9.90
	Chayse Capps, Oklahoma	9.90
	Mollie Drenth, Iowa	
	Nicole Lehrmann, Oklahoma	9.90
6.	Charity Jones, Oklahoma	9.875
	Alie Glover, Iowa	9.875
	Rachel Stypinski, Kent State	9.875
9.	Hollie Blanske, Nebraska	9.85
	Baylee Bell, Ball State	9.85
	Taylor Bolender, Central Michigan	9.85
	Keeley Kmieciak, Oklahoma	
	Amanda Wellick, Arkansas	
	Paige Zaziski, Arkansas	9.85
15.	Stefani Catour, Oklahoma	9.825

FLOOR EXERCISE

32	. Madison McConkey, Nebraska	
1.	Hollie Blanske, Nebraska	9.90
	AJ Jackson, Oklahoma	9.90
3.	Danielle Breen, Nebraska	9.85
	Sienna Crouse, Nebraska	9.85
	Jennie Laeng, Nebraska	9.85
	Natalie Brown, Oklahoma	
	Chayse Capps, Oklahoma	
	Denasiha Christian, Ball State	
	Keeley Kmieciak, Oklahoma	9.85
	Haley Scaman, Oklahoma	
	Rachel Stypinski, Kent State	
	Amanda Wellick, Arkansas	9.85
13	. Grace Williams, Nebraska	
	Mollie Drenth, Iowa	9.825
	Sydney McGlone, Arkansas	9.825
16	. Catelyn Orel, Nebraska	
	· ·	

ALL-AROUND

	Chayse Capps, Oklahoma	
2.	Keeley Kmieciak, Oklahoma	39.475
3.	Hollie Blanske, Nebraska	39.450
	Mollie Drenth, Iowa	39.450
5.	Amanda Wellick, Arkansas	39.350
6.	Grace Williams, Nebraska	39.325
7.	Rachel Stypinski, Kent State	39.275
8.	Jennie Laeng, Nebraska	39.225
9.	Danielle Breen, Nebraska	39.200
10.	Angel Metcalf, Iowa	38.650
NI		NIODC

NEBRASKA REGIONAL HONORS

GYMNAST OF THE YEAR

Year	Athlete (Regional)
1999	Courtney Brown (Region 3)
2000	Heather Brink (Region 3)
2003	Richelle Simpson (South Central)
2005	Richelle Simpson (South Central)
2006	Emily Parsons (South Central)
2007	Emily Parsons (South Central)
2008	Emily Parsons (South Central)

VAULT CHAMPION

Year	Athlete (Regional)
1989	
	Michele Bryant (Midwest)
	Crystal Savage (Midwest)
	Jeaneane Smith (Midwest)
1997	Shelly Bartlett (Midwest)
1999	Heather Brink (Region 3)
2000	Heather Brink (Region 3)
2001	Alecia Ingram (South Central)
2002	A.J. Lamb (Northeast)



2003	A.J. Lamb (West)
2005	Emily Parsons (South Central)
2006	Emily Parsons (Southeast)
2007	Emily Parsons (West)
2010	Erin Davis (Central)
2011	Erin Davis (Corvallis)
2012	Jessie DeZiel (Salt Lake City)
2013	Brittany Skinner (Morgantown)
	Emily Wong (Morgantown)
	Jessie DeZiel (Morgantown)
2014	Jessie DeZiel (Seattle)
2015	Jessie DeZiel (Ames)

UNEVEN BARS CHAMPION

Year	Athlete (Regional)
	Kim Grabowski (Midwest)
1997	Shelly Bartlett (Midwest)
1998	Heather Brink (Midwest)
2000	Heather Brink (Region 3)
2010	Brittnee Habbib (Central)
2014	Emily Wong (Seattle)

BALANCE BEAM CHAMPION

Year	Athlete (Regional)
1999	Nicole Wilkinson (Region 3)
2003	
2005	. Richelle Simpson (South Central)
2008	Tricia Woo (Southeast)
2012	Emily Wong (Salt Lake City)
2016	Grace Williams (Iowa City)

FLOOR EXERCISE CHAMPION

Year	Athlete (Regional)
1990	Lisa McCrady (Midwest)
1999	Misty Oxford (Region 3)
2001	Tami Harris (South Central)
2002	Richelle Simpson (Northeast)
2005	Emily Parsons (South Central)
2006	Emily Parsons (Southeast)
2007	Emily Parsons (West)
2008	Emily Parsons (Southeast)
	Tricia Woo (Southeast)
2011	Lora Evenstad (Corvallis)
2012	Jessie DeZiel (Salt Lake City)
2014	Emily Wong (Seattle)
2015	Hollie Blanske (Ames)
2016	Hollie Blanske (Iowa City)

ALL-AROUND CHAMPION

Year	Athlete (Regional)
1998	
2000	Heather Brink (Region 3)
2001	Tami Harris (South Central)
2003	
2005	Emily Parsons (South Central)
2006	Émily Parsons (Southeast)
2012	Jessie DeZiel (Salt Lake City)
2014	Emily Wong (Seattle)

2016 NCAA SEMIFINALS

FORT WORTH, TEXA	AS FORT W	ORTH CONVEN	ITION CENTER	R ARENA APR	IL 15, 2016
<u>Team (Semifinal I)</u>	Vault	Bars	Beam	Floor	Total
1. Florida*	49.350	49.475	49.350	49.300	197.475
2. LSU*	49.3375	49.325	49.300	49.375	197.3375
3. Georgia*	49.275	49.375	49.1125	48.9625	196.725
4. Stanford	49.150	49.025	48.475	48.925	195.575
5. Auburn	48.9625	49.0875	48.150	48.900	195.100
6. Minnesota	49.0375	47.6625	49.250	49.0375	194.9875
Team (Semifinal II)	Vault	Bars	Beam	Floor	Total
1. Oklahoma*	49.400	49.4625	49.475	49.450	197.7875
2. Alabama*	49.4875	49.3125	49.300	49.2875	197.3875
3. UCLA*	48.9875	49.2375	49.3625	49.1125	196.700
4. California	49.000	49.000	49.075	48.875	195.950
5. NEBRASKA	49.050	48.7875	48.975	48.9625	195.775
6. Utah	49.100	49.2875	48.1375	49.2375	195.7625

3

4



ALL-AROUND

1.	Bridget Sloan, Florida	39.700	
2.	Chayse Capps, Oklahoma	39.6125	
	Myia Hambrick, LSU		
4.	Elizabeth Price, Stanford	39.550	
5.	Lindsay Mable, Minnesota	39.5375	
6. /	Alex McMurtry, Florida	39.525	
7.	Mackenzie Brannan, Alabama	39.500	
	Ashleigh Gnat, LSU	39.500	
	Keeley Kmieciak, Oklahoma	39.500	
10.	Kennedy Baker, Florida	39.4875	
	Nina McGee, Denver	39.4875	
12.	Hollie Blanske, Nebraska	39.4375	
24.	Danielle Breen, Nebraska	39.0875	
33.	Grace Williams, Nebraska	38.2875	
ALL-AMERICA AWARDS			

All-America awards were given out based on individual event and all-around results during each semifinal session. NCAA Championship first-team All-America honors were awarded to the top four finishers, plus ties, from each of the two preliminary sessions at the NCAA Championship for all four events plus the all-around. Secondteam All-America honors were awarded to the fifth- through eighth-place finishers, plus ties, from each of the two preliminary sessions at the NCAA Championships for all four events plus the all-around.

NEBRASKA'S ALL-AMERICANS

First-Team:Hollie Blanske (Vault) Second-Team:Hollie Blanske (Floor Exercise)Hollie Blanske (All-Around)

VAULT

1.	Katie Bailey, Alabama	9.95
	Brandie Jay, Georgia	9.95
3.	Hollie Blanske, Nebraska	
	Ashleigh Gnat, LSU	9.925
5.	Mackenzie Brannan, Alabama	
	Keeley Kmieciak, Oklahoma	9.9125
	Hunter Price, Oklahoma	9.9125
	Haley Scaman, Oklahoma	
9.	Kennedy Baker, Florida	
	Lauren Beers, Alabama	
	Chayse Capps, Oklahoma	9.90
	Alex McMurtry, Florida	
	Elizabeth Price, Stanford	9.90
	Brittany Rogers, Georgia	9.90
	Bridget Sloan, Florida	
37.	Danielle Breen, Nebraska	
	Jennie Laeng, Nebraska	
66.	Megan Schweihofer, Nebraska	
71.	Sienna Crouse, Nebraska	9.7375
	Grace Williams, Nebraska	

UNEVEN BARS

1.	Brittany Rogers, Georgia	9.95
	Bridget Sloan, Florida	
3.	McKenzie Wofford, Oklahoma	
4.	Katie Bailey, Alabama	9.90
	Chayse Capps, Oklahoma	
	Bridgette Caquatto, Florida	
	Sarah Finnegan, LSU	
	Nicole Lehrmann, Oklahoma	
	Kassandra Lopez, Utah	
	Lindsay Mable, Minnesota	
	Elizabeth Price, Stanford	
12.	Kennedy Baker, Florida	
	Mackenzie Brannan, Alabama	
	Myia Hambrick, LSU	
	Nina McGee, Denver	9.8875
	Lexie Priessman, LSU	
36.	Catelyn Orel, Nebraska	9.8375
	Danielle Breen, Nebraska	
58.	Hollie Blanske, Nebraska	9.7875
	Grace Williams, Nebraska	9.7875
75.	Sienna Crouse, Nebraska	
	Jennie Laeng, Nebraska	
	U ¹	

Mollie Drenth, Iowa...... 9.9125 Hanna Nordquist, Minnesota 9.9125 7. Ashleigh Gnat, LSU 9.90 Charity Jones, LSU 9.90 Nicole Lehrmann, Oklahoma 9.90 Baely Rowe, Utah 9.90 Kiana Winston, Alabama 9.90 12. Alicia Boren, Florida...... 9.8875 Sidney Dukes, Kentucky...... 9.8875 Ivana Hong, Stanford 9.8875 Alex McMurtry, Florida 9.8875 Elizabeth Price, Stanford 9.8875 Sofie Seilnacht, California 9.8875 Aja Simms, Alabama 9.8875 36. Danielle Breen, Nebraska......9.8375 50. Grace Williams, Nebraska9.80 62. Megan Schweihofer, Nebraska......9.775 75. Madison McConkey, Nebraska......9.7125 79. Catelyn Orel, Nebraska......9.1625 FLOOR EXERCISE 1. Nina McGee, Denver 9.95

Natalie Brown, Oklahoma 9.925

Chayse Capps, Oklahoma...... 9.9125

2.	Myia Hambrick, LSU	9.925
3.	AJ Jackson, Oklahoma	
4.	Kennedy Baker, Florida	9.90
	Chayse Capps, Oklahoma	9.90
	Keeley Kmieciak, Oklahoma	9.90
	Bridget Sloan, Florida	
	Kiana Winston, Alabama	
9.	Lindsay Mable, Minnesota	
	Jessica Savona, LSU	9.8875
	Haley Scaman, Oklahoma	9.8875
12	Hollie Blanske, Nebraska	0 975
12.	nome blanske, nebraska	7.07J
12.	Nicole Artz, Michigan	
12.	Nicole Artz, Michigan	9.875
12.	-	9.875 9.875
12.	Nicole Artz, Michigan Mary Beth Box, Georgia Sadiqua Bynum, UCLA	
	Nicole Artz, Michigan Mary Beth Box, Georgia	9.875 9.875 9.875 9.875 9.875
17.	Nicole Artz, Michigan Mary Beth Box, Georgia Sadiqua Bynum, UCLA Ashleigh Gnat, LSU	9.875 9.875 9.875 9.875 9.8625
17.	Nicole Artz, Michigan Mary Beth Box, Georgia Sadiqua Bynum, UCLA Ashleigh Gnat, LSU Sienna Crouse, Nebraska Jennie Laeng, Nebraska	9.875 9.875 9.875 9.875 9.875 9.875 9.8625 9.80
17. 47.	Nicole Artz, Michigan Mary Beth Box, Georgia Sadiqua Bynum, UCLA Ashleigh Gnat, LSU Sienna Crouse, Nebraska	9.875 9.875 9.875 9.875 9.875 9.8625 9.80 9.80

2016 NCAA SUPER SIX

FORT WORTH, TEXAS | FORT WORTH CONVENTION CENTER ARENA | APRIL 16, 2016

Team	Vault	Bars	Beam	Floor	Total
1. Oklahoma	49.225	49.450	49.425	49.575	197.675
2. LSU	49.525	49.125	49.3375	49.4625	197.450
3. Alabama	49.325	49.2875	49.450	49.375	197.4375
4. Florida	49.325	49.450	49.2125	49.3625	197.350
5. UCLA	49.0875	49.100	49.4375	49.200	196.825
6. Georgia	49.2125	49.1875	49.3625	49.050	196.8125

VAULT

1.	Ashleigh Gnat, LSU	
2.	Kennedy Baker, Florida	
	Lauren Beers, Alabama	9.90
	Julianna Cannamela, LSU	9.90
	Sydney Ewing, LSU	9.90
	Sarah Finnegan, LSU	
	AJ Jackson, Oklahoma	
	Alex McMurtry, Florida	
9.	Bridget Sloan, Florida	
10.	Nickie Guerrero, Alabama	
	Myia Hambrick, LSU	
12.	Mackenzie Brannan, Alabama	
	Katie Bailey, Alabama	
	Ericha Fassbender, Florida	
	Naupualani Hall, UCLA	
	GiGi Marino, Georgia	
	Brittany Rogers, Georgia	
	Jessica Savona, LSU	
	Haley Scaman, Oklahoma	
	Sydney Snead, Georgia	
	Sydney Shead, Deorgia	7.05

UNEVEN BARS

Bridget Sloan, Florida	9.9375
Nicole Lehrmann, Oklahoma	9.90
Haley Scaman, Oklahoma	9.90
Kiana Winston, Alabama	9.8875
Bianca Dancose-Giambattisto, Florida	9.875
Sophina DeJesus, UCLA	9.875
Bridgette Caquatto, Florida	9.8625
Amanda Jetter, Alabama	9.8625
Rachel Schick, Georgia	9.8625
Katie Bailey, Alabama	9.85
Myia Hambrick,LSU	9.85
AJ Jackson, Oklahoma	9.85
Christine Peng-Lee, UCLA	9.85
	Chayse Capps, Oklahoma Chayse Capps, Oklahoma Alex McMurtry, Florida Brandie Jay, Georgia Nicole Lehrmann, Oklahoma Haley Scaman, Oklahoma Mackenzie Brannan, Alabama Kiana Winston, Alabama Bianca Dancose-Giambattisto, Florida Sophina DeJesus, UCLA McKenzie Wofford, Oklahoma Bridgette Caquatto, Florida Amanda Jetter, Alabama Rachel Schick, Georgia Katie Bailey, Alabama Kennedy Baker, Florida Myia Hambrick,LSU AJ Jackson, Oklahoma Christine Peng-Lee, UCLA

BALANCE BEAM

1.	Nickie Guerrero, Alabama	9.95
	Danusia Francis, UCLA	9.95
3.	Chayse Capps, Oklahoma	
4.	Natalie Brown, Oklahoma	9.925
5.	Mary Beth Box, Georgia	
	Ashlyn Broussard, Georgia	
7.		
	Nicole Lehrmann, Oklahoma	9.90
	Katelyn Ohashi, UCLA	9.90
	Aja Sims, Alabama	
	Bridget Sloan, Florida	
12.	Myia Hambrick, LSU	
	Erin Macadaeg, LSU	

FLOOR EXERCISE

1.	Haley Scaman, Oklahoma	9.95
2.	Ashleigh Gnat, LSU	9.925
	Myia Hambrick, LSU	9.925
	Bridget Sloan, Florida	
5.	Chayse Capps, Oklahoma	
	AJ Jackson, Oklahoma	
7.	Lauren Beers, Alabama	9.90
	Natalie Brown, Oklahoma	9.90
	Bridgette Caquatto, Florida	9.90
	Charity Jones, Oklahoma	
	McKenna Kelley, LSU	9.90
	Kiana Winston, Alabama	
13.	Brandie Jay, Georgia	9.8875
	Carley Sims, Alabama	
	Randii Wyrick, LSU	
	ALL-AROUND	

1.	Bridget Sloan, Florida	. 39.650
2.	Chayse Capps, Oklahoma	39.5875
3.	Alex McMurtry, Florida	39.5625
4.	Myia Hambrick, LSU	39.5375
5.	Ashleigh Gnat, LSU	. 39.525
6.	Mackenzie Brannan, Alabama	. 39.475
7.	Brandie Jay, Georgia	. 39.450
	Kennedy Baker, Florida	
9.	Keeley Kmieciak, Oklahoma	. 39.275
10.	Brittany Rogers, Georgia	39.225



PAST NCAA CHAMPIONS

1982 Utah	
1983 Utah	
1984 Utah	
1985 Utah	
1986 Utah	
1987 Georgia	
1988 Alabama	
1989 Georgia	
1990 Utah	
1991 Alabama	
1992 Utah	
1993 Georgia	198.000
1994 Utah	196.400
1995 Utah	196.650
1996 Alabama	198.025
1997 UCLA	197.150
1998 Georgia	197.725
1999 Georgia	196.850
2000 UCLA	197.300
2001 UCLA	197.575
2002 Alabama	197.575
2003 UCLA	197.825
2004 UCLA	198.125
2005 Georgia	197.825
2006 Georgia	197.750
2007 Georgia	
2008 Georgia	
2009 Georgia	197.825
2010 UCLA	197.725
2011 Alabama	197.650
2012 Alabama	197.850
2013 Florida	
2014 Florida	
Oklahoma	
2015 Florida	
2016 Oklahoma	



Hollie Blanske earned first-team All-America honors on vault at the 2016 NCAA Championships, while earning second-team honors on floor exercise and in the all-around.

2016 INDIVIDUAL MEET RESULTS

Hollie Blanske

Date	Meet	Vault	Bars	Beam	Floor	All-Around
1/8	at Arizona State	9.70	8.90	9.00	9.75	37.350
<u>1/16</u>	at Penn State	9.775	9.80	9.85	9.875	39.300
<u>1/23</u>	Rutgers	9.85	9.85	9.85	9.95	39.500
1/29	Michigan	9.825	9.875	9.825	9.85	39.375
<u>2/6</u>	at lowa	9.85	9.70	9.825		
<u>2/12</u>	Minnesota	9.825	9.775	9.750	9.95	39.300
2/21	at Iowa State	9.875	9.875	9.825	9.90	39.475
<u>2/27</u>	Masters Classic	9.875	9.80	9.85	9.90	39.425
3/6	Utah State	9.95	9.875	9.825	9.95	39.600
<u>3/12</u>	at B1G Five	9.85	9.775	9.80	9.925	39.350
<u>3/19</u>	Big Ten Championships	9.975	9.875	9.725	9.90	39.475
4/2	at NCAA Iowa City Regional	9.80	9.90	9.85	9.90	39.450
4/15	at NCAA Semifinals	9.925	9.7875	9.85	9.875	39.4375
<u>Seaso</u>	n Highs	9.975	9.90	9.85	9.95	39.600

Danielle Breen

Date	Meet	Vault	Bars	Beam	Floor	All-Around
1/8	at Arizona State			9.80	9.775	
<u>1/16</u>	at Penn State		9.775	9.85	9.775	
1/23	Rutgers		9.80	9.825	9.825	
1/29	Michigan		9.675	9.90	9.10	
2/6	at Iowa		9.725	9.80	9.875	
<u>2/12</u>	Minnesota		9.80	9.85	9.80	
<u>2/21</u>	at Iowa State		9.825	9.85	9.85	
2/27	Masters Classic	9.875	9.825	9.90	9.875	39.475
<u>3/6</u>	Utah State	9.875	9.875	9.875	9.775	39.400
3/12	at B1G Five	9.80	9.85	9.925	9.90	39.475
<u>3/19</u>	Big Ten Championships	9.90	9.90	9.85	9.85	39.500
4/2	at NCAA lowa City Regional	9.75	9.80	9.80	9.85	39.200
4/15	at NCAA Semifinals	9.8125	9.8125	9.8375	9.625	39.0875
Seaso	n Highs	9.90	9.90	9.925	9.90	39.500

Sienna Crouse

Date	Meet	Vault	Bars	Beam	Floor	All-Around
1/8	at Arizona State					
1/16	at Penn State				9.825	
1/23	Rutgers	9.80			9.825	
1/29	Michigan	9.775			9.825	
2/6	at Iowa	9.775			9.10	
2/12	Minnesota	9.675			9.775	
2/21	at Iowa State	9.775			9.85	
2/27	Masters Classic	9.75	9.775		9.85	
3/6	Utah State	9.80			9.85	
3/12	at B1G Five	9.675	9.85		9.825	
3/19	Big Ten Championships	9.775	9.90		9.875	
4/2	at NCAA Iowa City Regional	9.75	9.85		9.85	
4/15	at NCAA Semifinals	9.7375	9.5625		9.8625	
Seaso	n Highs	9.80	9.90		9.875	



Danielle Breen saw extended action as an all-arounder for the first time in 2016, on the way to second-team All-Big Ten honors.



Jennie Laeng posted career highs in two events and in the all-around in 2016.

Jennie Laeng

Date	Meet	Vault	Bars	Beam	Floor	All-Around
1/8	at Arizona State	9.825	9.85	9.825	9.85	39.350
1/16	at Penn State	9.575	9.875	9.90	9.70	39.050
1/23	Rutgers	9.80	9.45	8.40		
1/29	Michigan	9.85	9.925			
2/6	at Iowa	9.875	9.85		9.75	
2/12	Minnesota	9.875	9.85		9.875	
2/21	at Iowa State		8.575			
2/27	Masters Classic					
3/6	Utah State	9.875		9.875	9.90	
3/12	at B1G Five	9.85		9.85	9.925	
<u>3/19</u>	Big Ten Championships	9.80	9.90	9.875	9.25	38.825
4/2	at NCAA lowa City Regional	9.775	9.80	9.80	9.85	39.225
4/15	at NCAA Semifinals	9.8125	1.00		9.80	
<u>Seaso</u>	n Highs	9.875	9.925	9.90	9.925	39.350

Ashley Lambert

Date	Meet	Vault	Bars	Beam	Floor	All-Around
1/8	at Arizona State	9.55	9.80		9.825	
<u>1/16</u>	at Penn State	9.775	9.775	9.825	9.85	39.225
1/23	Rutgers					
1/29	Michigan					
2/6	at lowa		9.85			
2/12	Minnesota					
<u>2/21</u>	at Iowa State	9.75	9.825	9.575		
<u>2/27</u>	Masters Classic		9.825	9.825		
3/6	Utah State	9.775	9.875			
<u>3/12</u>	at B1G Five					
3/19	Big Ten Championships					
4/2	at NCAA lowa City Regional					
4/15	at NCAA Semifinals					
<u>Seaso</u>	on Highs	9.775	9.875	9.825	9.85	39.225


Madison McConkey

TTUC	alson meconicey					
<u>Date</u>	Meet	Vault	Bars	Beam	Floor	All-Around
1/8	at Arizona State		8.90	9.10		
1/16	at Penn State					
1/23	Rutgers		9.80	9.60		
1/29	Michigan		9.025	9.675		
<u>2/6</u>	at lowa			9.20		
<u>2/12</u>	Minnesota		9.75	9.675		
<u>2/21</u>	at Iowa State		9.675	9.70	9.75	
2/27	Masters Classic		9.575	9.85	9.775	
3/6	Utah State		9.775	9.80	9.80	
<u>3/12</u>	at B1G Five		9.70	9.80		
<u>3/19</u>	Big Ten Championships			9.75		
4/2	at NCAA Iowa City Regional			9.75		
4/15	at NCAA Semifinals			9.7125		
<u>Seaso</u>	n Highs		9.80	9.85	9.80	

2016 INDIVIDUAL MEET RESULTS

Catelyn Orel

Date	Meet	Vault	Bars	Beam	Floor	All-Around
1/8	at Arizona State	9.70			9.30	
1/16	at Penn State	9.475	9.725			
1/23	Rutgers		9.15			
1/29	Michigan	9.80	9.825	9.75	9.875	39.250
2/6	at Iowa	9.775	9.725	9.775	9.75	39.025
<u>2/12</u>	Minnesota	9.55	9.725	9.475	9.875	38.625
2/21	at Iowa State					
<u>2/27</u>	Masters Classic					
3/6	Utah State		9.925		9.85	
<u>3/12</u>	at B1G Five		9.80		9.85	
<u>3/19</u>	Big Ten Championships		9.875		9.625	
4/2	at NCAA lowa City Regional		9.825		9.80	
4/15	at NCAA Semifinals		9.8375	9.1625	9.80	
<u>Seaso</u>	n Highs	9.80	9.925	9.775	9.875	39.250



Madison McConkey capped her career by posting career highs on three events in 2016.



Megan Schweihofer posted solid scores throughout the year and picked up three individual event titles as a freshman.

Megan Schweihofer

Date	Meet	Vault	Bars	Beam	Floor	All-Around
1/8	at Arizona State	9.725		9.825	9.775	
<u>1/16</u>	at Penn State	9.80		9.075	9.825	
1/23	Rutgers	9.90		9.775	9.65	
1/29	Michigan	9.775		9.825	9.875	
2/6	at Iowa	9.85		9.85	9.825	
<u>2/12</u>	Minnesota	9.70		9.725		
<u>2/21</u>	at Iowa State	9.80		9.825		
<u>2/27</u>	Masters Classic	9.75		9.875		
<u>3/6</u>	Utah State	9.75		9.675		
<u>3/12</u>	at B1G Five	9.775		9.925		
<u>3/19</u>	Big Ten Championships	9.80		9.50		
4/2	at NCAA Iowa City Regional	9.85		9.775		
4/15	at NCAA Semifinals	9.7625		9.775		
<u>Seaso</u>	n Highs	9.90		9.925	9.875	

Grace Williams

Date	Meet	Vault	Bars	Beam	Floor	All-Around
1/8	at Arizona State	9.70	9.85	9.825	9.65	39.025
<u>1/16</u>	at Penn State	9.70	9.80	9.925		
1/23	Rutgers	9.85	9.875	9.90	9.65	39.275
1/29	Michigan	9.775	9.90	9.95	9.875	39.500
<u>2/6</u>	at lowa	9.775	9.85	9.85	9.925	39.400
<u>2/12</u>	Minnesota	9.725	9.85	9.90	9.875	39.350
<u>2/21</u>	at Iowa State	9.725	9.85	9.45	9.25	38.275
<u>2/27</u>	Masters Classic	9.75	9.225	9.85	9.875	38.700
3/6	Utah State		9.925	9.875		
<u>3/12</u>	at B1G Five	9.725	9.875	9.875	9.875	39.350
<u>3/19</u>	Big Ten Championships	9.80	9.90	9.925	9.775	39.400
4/2	at NCAA Iowa City Regional	9.75	9.85	9.90	9.825	39.325
<u>4/15</u>	at NCAA Semifinals	9.725	9.7875	9.80	8.975	38.2875
<u>Seaso</u>	n Highs	9.85	9.925	9.95	9.925	39.500

2016 INDIVIDUAL TITLES AND HONORS

2016 INDIVIDUAL EVENT TITLES

Hollie Blanske (16)

Vault (4): at Iowa State, 2/21 (9.875); at Masters Classic, 2/27 (9.875); vs. Utah State, 3/6 (9.95); at Big Ten Championships, 3/19 (9.975) Bars (1): at Iowa State, 2/21 (9.875)

Floor (7): at Penn State, 1/16 (9.875); vs. Rutgers, 1/23 (9.95); vs. Minnesota, 2/12 (9.95); at Masters Classic, 2/27 (9.90); vs. Utah State, 3/6 (9.95); at B1G Five, 3/12 (9.925); at NCAA Iowa City Regional, 4/2 (9.90)

All-Around (4): at Penn State, 1/16 (39.300); vs. Rutgers, 1/23 (39.500) at Iowa State, 2/21 (39.475); vs. Utah State, 3/6 (39.600)

Danielle Breen (6)

Vault (1): at Masters Classic, 2/27 (9.875)

Beam (3): at Masters Classic, 2/27 (9.90); vs. Utah State, 3/6 (9.875); at B1G Five, 3/12 (9.925)

All-Around (2): at Masters Classic, 2/27 (39.475); at B1G Five, 3/12 (39.475)

Jennie Laeng (12)

Vault (4): at Arizona State, 1/8 (9.825); vs. Michigan, 1/29 (9.85); at lowa, 2/6 (9.875); vs. Minnesota, 2/12 (9.875)

Bars (3): at Arizona State, 1/8 (9.85); at Penn State, 1/16 (9.875) vs. Michigan, 1/29 (9.925)

Beam (2): at Arizona State, 1/8 (9.825); vs. Utah State, 3/6 (9.875) Floor (2): at Arizona State, 1/8 (9.825); at B1G Five, 3/12 (9.925) All-Around (1): at Arizona State, 1/8 (39.350)

Catelyn Orel (1)

Bars (1): vs. Utah State, 3/6 (9.925)

Megan Schweihofer (3)

Vault (1): vs. Rutgers, 1/23 (9.90) Beam (2): at Arizona State, 1/8 (9.825); at B1G Five, 3/12 (9.925)

Grace Williams (13)

Bars (4): at Arizona State, 1/8 (9.85); vs. Rutgers, 1/23 (9.875) at Utah State, 3/6 (9.925); at B1G Five, 3/12 (9.875)
Beam (8): at Arizona State, 1/8 (9.825); at Penn State, 1/16 (9.925) vs. Rutgers, 1/23 (9.90); vs. Michigan, 1/29 (9.95); vs. Minnesota, 2/12 (9.90); vs. Utah State, 3/6 (9.875) at Big Ten Championships, 3/19 (9.925); at NCAA Iowa City Regional, 4/2 (9.90)
Floor (1): at Iowa, 2/6 (9.925)

2016 ALL-AMERICANS

First-Team (1):

2016 NACGC/W REGULAR SEASON ALL-AMERICANS

Second-Team (1):

Hollie Blanske All-Around

2016 ALL-BIG TEN

First-Team (2): Hollie Blanske Grace Williams

Second-Team (2): Danielle Breen Jennie Laeng

2016 BIG TEN ALL-CHAMPIONSHIP TEAM

Hollie Blanske	Vault
Danielle Breen	Bars, All-Around
Sienna Crouse	Bars
Jennie Laeng	Bars
Grace Williams	

2016 BIG TEN WEEKLY HONORS

Big Ten Gymnast of the Week (2)	
Jennie Laeng	Jan. 11
Hollie Blanske	Jan. 25

Big Ten Event Specialist of the Week (2)

Jennie Laeng Feb. 1

2016 NACGC/W SCHOLASTIC ALL-AMERICANS

Hollie Blanske Danielle Breen Sienna Crouse Jennie Laeng Catelyn Orel Megan Schweihofer

2016 ACADEMIC ALL-BIG TEN

Hollie Blanske Danielle Breen Ashley Lambert Jennie Laeng Madison McConkey Grace Williams

2016 BIG TEN DISTINGUISHED SCHOLAR AWARDS

Danielle Breen Jennie Laeng

2015-16 NEBRASKA SCHOLAR-ATHLETE HONOR ROLL

Hollie Blanske	Fall, Spring
Danielle Breen	Fall, Spring
Kelli Chung	Fall, Spring
Sienna Crouse	Spring
Megan Kuo	
Jennie Laeng	
Madison McConkey	Fall, Spring
Catelyn Orel	Fall, Spring
Megan Schweihofer	
Kami Shows	
Grace Williams	Spring

2016 TOM OSBORNE CITIZENSHIP TEAM

Hollie Blanske Danielle Breen Kelli Chung Sienna Crouse Megan Kuo Jennie Laeng Ashley Lambert Madison McConkey Catelyn Orel Megan Schweihofer Kami Shows Grace Williams

N NEBRASKA WOMEN'S GYMNASTICS N HOLLIE BLANSKE 5-2 FOUR LETTERS OAK GROVE, MINNESOTA TWIN CITY TWISTERS

2016 (SENIOR)

Known for her consistency and work ethic throughout her career, Hollie Blanske helped lead the Huskers to three NCAA Championships appearances during her time at Nebraska. Blanske (pronounced BLAN-ski) finished her career by earning three more All-America honors to give her a total of six for her career. She was named firstteam All-American on vault and earned secondteam accolades on floor exercise and in the allaround following her performance at the NCAA Championships in 2016. She competed in every meet in her senior season, hitting 53 of 55 routines. Blanske also achieved NACGC/W regular season second-team All-America honors in the all-around. She was named first-team All-Big Ten and won the Big Ten vault title.

Blanske excelled as an all-arounder for the Huskers throughout her time at Nebraska scoring a career-high 39.600 two times in her career, including her senior day against Utah State. Blanske also accomplished a career high on vault, scoring a near-perfect 9.975 at the Big Ten Championships. On uneven bars, Blanske was able to hit her career high of 9.90 four times, including at the NCAA Iowa City Regional. She was known for her powerhouse floor routine, notching a 9.95 four times throughout her career and three times in 2016.

Blanske was named Big Ten Gymnast of the Week on Jan. 25, following her all-around victory against Rutgers. Blanske hit a 9.95 on floor exercise to round out a score of 39.500 in the all-around.

At the NCAA Championships, Blanske competed with power and grace. She captured third place on vault with a score of 9.925 and finished 12th on floor exercise and in the all-around, helping Nebraska to an eighth-place finish.

She continued to provide leadership in the classroom and the community, earning the HERO Leadership Award for outstanding service. Blanske earned NACGC/W Scholastic All-America honors for a third time in 2016. She also earned academic All-Big Ten honors for the third year in a row, while being named to the Tom Osborne Citizenship Team in 2016. She was named to the Nebraska Scholar-Athlete Honor Roll in both the fall and spring semesters.

2015 (JUNIOR)

Following a stellar sophomore season, Blanske continued to shine in her junior campaign by earning first-team All-America honors on floor at the 2015 NCAA Championships. She also picked up second-team accolades in the all-around after a steady performance at the NCAA semifinals. One of NU's most consistent performers, Blanske made up part of a trio of all-arounders alongside Grace Williams and Jessie DeZiel, contributing quality scores across the board.

For the second year in a row, Blanske competed in every meet of the season as an all-around competitor, hitting 51 of 52 routines throughout the year. She notched a season-high 39.500 against Penn State, capturing Big Ten Gymnast-ofthe-Week honors in the process. She also tied her career high of 9.95 on vault against Rutgers, while matching her personal best on bars with a 9.90 at the annual Masters Classic.

At the NCAA Championships, Blanske showed her prowess as a steady all-around performer when she earned second-team All-America awards for her 39.325 showing, tying for 13th overall. Her season high-tying 9.925 on floor during the semifinal day punched her ticket to the individual event finals, where she took 11th with a 9.85 score.

2014 (SOPHOMORE)

Blanske became an All-American in 2014, earning first-team accolades on beam at the NCAA Championships. All season long, she helped provide a solid 1-2-3 punch in the all-around with junior Jessie DeZiel and senior Emily Wong. Blanske proved to be one of the Huskers' most valuable gymnasts and continually provided clutch performances in every event.

Blanske did not miss a meet all season in the all-around, delivering her best performance at the Big Ten Championships, soaring to a 39.600. Her performance included career-high scores on floor (9.95) and beam (9.90) en route to finishing as the Big Ten all-around runner-up. She was named to the Big Ten all-championship team on beam, floor and in the all-around.

She notched a career-high score of 9.90 on bars at the Masters Classic, as she tallied her third individual event title on the season. Blanske hit three scores of 9.90 or better on floor during her sophomore campaign and moved into the back of the lineup with her strong routine.

At the NCAA Championships, Blanske proved her strength as a powerful beam worker when she recorded a career-high-matching 9.90 on beam at the NCAA Semifinals and at the Super Six Finals. She took 10th place overall on beam with a 9.85 mark at the event finals.

2013 (FRESHMAN)

Blanske battled back from an offseason knee injury to become a solid three-event competitor for the Huskers in her first season. Appearing on vault, bars and floor for NU, Blanske logged season-high scores of 9.85 or better on each apparatus while securing her spot as one of the squad's top vaulters by the end of 2013.

Blanske came on strong late in the season for Nebraska, posting or tying season bests on all three events during the month of March. She was a crucial part of Nebraska's Big Ten Championshipwinning efforts on March 23, finishing in a tie for sixth on floor (9.90) and earning Big Ten cochampion honors on vault (9.95). Blanske also earned her first career Big Ten all-championship team award for her vault performance.

She finished the 2013 season with a trio of individual titles, including two on vault and one on floor. Blanske notched a fourth-place finish on vault at the NCAA Morgantown Regional, posting a 9.925 to come in behind co-champion teammates Jessie DeZiel, Emily Wong and Brittany Skinner (9.95).

BEFORE NEBRASKA

Blanske arrived at Nebraska after competing under coaches Mike Hunger, Sami Wozney, Sarah Jantzi and Rich Stenger at Twin City Twisters alongside fellow Husker All-American Jessie DeZiel. Blanske was a four-time Junior Olympic National qualifier and was a Junior Olympic National Team Member in 2010 and 2011. She was a 2011 Junior Olympic National all-around champion, posting a score of 38.450. She was also a national champion on bars (9.625) and floor (9.775) in 2011. Blanske captured three regional titles and was the 2011 Region IV Co-Regional Gymnast of the Year.

Blanske chose Nebraska over Arkansas, Minnesota, Iowa State, Washington and Denver.



HONORS & AWARDS

- First-Team All-American
- (2014: BB; 2015: FX; 2016: V) • Second-Team All-American
- (2015: AA; 2016: AA, FX)
- NACGC/W Second-Team All-American (2015: AA; 2016: AA)
- First-Team All-Big Ten (2015, 2016)
- Second-Team All-Big Ten (2014)
- NCAA Iowa City Regional Co-Champion (2016: FX)
- NCAA Ames Regional Co-Champion (2015: FX)
- Big Ten Champion (2013: V; 2016: V)
- Big Ten All-Championship Team (2013: V; 2014: AA, BB, FX; 2016: V)
- Big Ten Gymnast-of-the-Week (1/19/15, 1/25/16)
- NACGC/W Scholastic All-American (2013, 2014, 2016)
- Academic All-Big Ten (2014, 2015, 2016)
 - Nebraska Scholar-Athlete Honor Roll (Fall 2012, 2015; Spring 2013, 2014, 2015, 2016)
 - Tom Osborne Citizenship Team (2014, 2015, 2016)
 - Nebraska HERO Leadership Award (2016)

CAREER HIGHS

VAULT

9.975 (at Big Ten Championships, 3/19/16)

BARS

9.90 (4 times, last at NCAA lowa City Regional, 4/2/16) BEAM

9.90 (4 times, last at NCAA Super Six, 4/19/14) FLOOR

9.95 (4 times, last vs. Utah State, 3/6/16)

ALL-AROUND

39.600 (2 times, last vs. Utah State, 3/6/15)

PERSONAL

Blanske is the daughter of Jim and Michelle Blanske and was born April 1, 1994. She has two brothers, Brent and Bo and one sister, Jamie. A native of Oak Grove, Minn., Blanske was a three year honor roll selection at St. Francis High School and graduated with honors. She is double majoring in marketing and management and is a three-time NACGC/W Scholastic All-American. Blanske is a three-time academic All-Big Ten selection and is a six-time member of the Nebraska Scholar-Athlete Honor Roll. She is also a three-time member of the Tom Osborne Citizenship Team and earned a Nebraska HERO Leadership Award in 2016.



HONORS & AWARDS

 Academic All-Big Ten (2014, 2015, 2016)
 Nebraska Scholar-Athlete Honor Roll (Fall 2012, 2013, 2014, 2015; Spring 2013, 2014, 2015, 2016)
 Tom Osborne Citizenship Team (2014, 2015, 2016)

CAREER HIGHS

BARS 9.80 (vs. Rutgers, 1/23/16) BEAM 9.85 (at Masters Classic, 2/27/16) FLOOR 9.80 (vs. Utah State, 3/6/16)

2016 (SENIOR)

Madison McConkey found balance in her final season as a Husker, competing on three events during her senior year. She was the leadoff competitor on balance beam in 13 of the 14 meets throughout the season and saw action on uneven bars and floor exercise numerous times in 2016.

McConkey was able to set career highs on each of her three events as a senior. At the first home meet against Rutgers, McConkey produced a career-high 9.80 on the uneven bars. She hit a career-high 9.85 on balance beam at Nebraska's annual Masters Classic. On senior night against Utah State, McConkey shined on floor exercise, scoring a career-high 9.80.

At the NCAA Championships, McConkey's mental toughness and leadership helped the Huskers to an eighth-place finish. As a lead-off performer on balance beam she was able to hit a 9.7125 to help the total score.

A standout in the classroom, McConkey earned academic All-Big Ten honors for the third time. She was named to the Nebraska Scholar-Athlete in the fall and spring semesters, and she earned a spot on the Tom Osborne Citizenship Team in 2016.

2015 (JUNIOR)

McConkey provided important depth for the Huskers in her junior campaign. As a three-event specialist, she saw action against Lindenwood, earning season-high marks on all three events. She also earned an exhibition spot on beam twice, preparing to break into the lineups as a senior.

N NEBRASKA WOMEN'S GYMNASTICS N —

MADISON MCCONKEY 5-4 THREE LETTERS | LINCOLN, NEBRASKA | NEBRASKA SCHOOL OF GYMNASTICS

She continued her strong work in the classroom and the community, earning academic All-Big Ten honors for a second time, while being named to the Nebraska Scholar-Athlete Honor Roll both semesters. She also earned a spot on the Tom Osborne Citizenship Team in 2015.

2014 (SOPHOMORE)

McConkey provided much-needed depth to the Huskers' roster in 2014. The sophomore became a bars specialist and made her debut on the event against Michigan. McConkey picked up her season-high mark of 9.70 against Arkansas in the last home meet of the season.

A business administration major, McConkey earned her first academic All-Big Ten honor and claimed a spot on the Nebraska Scholar-Athlete Honor Roll in the fall and spring semesters of 2013-14.

2013 (FRESHMAN)

A native of Lincoln, McConkey took a season to adjust to the competition level of collegiate gymnastics.

She got off to a solid start in the classroom by claiming spots on the Nebraska Scholar-Athlete


Honor Roll in the fall and spring semesters of 2012-13.

BEFORE NEBRASKA

McConkey trained alongside Husker teammate Jamie Schleppenbach at the Nebraska School of Gymnastics under coaches Tim and Rachel Garrison. A three-time Junior Olympic National qualifier, McConkey finished second (2009), fifth (2010) and third (2011) in the Region IV all-around competition. She also competed at the Kansas City Pink Ribbon Invitational in 2011, finishing first on bars (9.575), third on floor (9.550) and fourth on beam (9.45).

PERSONAL

The daughter of Mick and Cookie McConkey, Madison was born Sept. 16, 1994, in Lincoln, Neb. She has a sister, Markie, and a brother, Mickey. A 2012 graduate of Pius X High School, McConkey is majoring in business administration and earned spots on the Nebraska Scholar-Athlete Honor Roll in each of her eight semesters. She is a three-time academic All-Big Ten selection, and she was named to the Tom Osborne Citizenship Team three times in her career.



HISTORY AND RECORDS

TWO-TIME NCAA CHAMPION RICHELLE SIMPSON

NEBRASKA'S NCAA CHAMPIONS

Michele Bryant: NU's First Champion

Michele Bryant will

A native of Blue Springs, Mo., Bryant became the first

forever hold one distinction

that no other Husker female

female gymnast in school

history to win a national

title, capturing the NCAA

vault championship with a

score of 9.85 at the 1990

NCAA Championships in

Corvallis, Ore. Bryant's

vault score also set a

gymnast can claim



Michele Bryant 1990 NCAA Vault Champion

Nebraska school record held until 1994.

Bryant's NCAA championship capped an impressive Husker career that saw her earn three first-team All-America honors and four Big Eight Championships.

A four-time all-conference selection, Bryant led Nebraska to a 59-20 regular-season record and four Big Eight championships during her collegiate career. It was the first time a gymnastics team had won four straight conference titles in Big Eight history.

At the national level, the Huskers also qualified for the NCAA Championships all four years she competed, the first time in school history the Huskers qualified for nationals in four straight years, while guiding the Huskers to a pair of topfive finishes. As a junior, Bryant earned first-team All-America honors on uneven bars, as the Huskers finished fourth, their best finish in school history. In addition to her vault title, she placed sixth on uneven bars, becoming the first Husker gymnast to earn All-America honors in consecutive seasons, as the Huskers finished fifth at the 1990 NCAA Championships.

The first three-time All-America gymnast in school history, Bryant shared the Big Eight allaround title with fellow Husker Lisa McCrady in 1989 with a score of 38.900, while winning the balance beam title as a junior and the vault title as a senior. Bryant finished her career as Nebraska's school record holder in the all-around (39.000) and vault (9.85).

Bryant's contributions to Husker athletics were recognized with her selection as one of Nebraska's 25 Women of Distinction during the Athletic Department's 25-year celebration in April of 2000. Bryant married John McJunkins in 2005 and has a son, Austin (14), a stepdaughter, Johnna (17) and a stepson, Jaryd (10). She currently works as an accountant in Benton, Ark.

Heather Brink: The Best of 2000

The 2000 season was

- equaling their best finish

in school history.



Heather Brink 2000 NCAA All-Around and Vault Champion

Brink became the first Husker female to win an all-around national title, scoring a 39.600 to lead the Huskers to the Super Six Finals for the third time in four years. Entering the final event, Brink was in third place and needed a 9.925 for a share of the allaround title. Brink came through with the finest floor routine of her career, scoring a 9.95 and equaling NU's school record to win by .025 of a point.

In the Super Six Finals one night later, Brink was flawless, posting the top score of the evening with a 39.625, including a 9.95 on vault and a 9.925 on uneven bars, as the Huskers recorded their best finish in 11 years. In the event finals, she won her second NCAA title, placing first on vault with a 9.95, while finishing second on uneven bars (9.925) and eighth on floor exercise (9.80). Overall, she earned five All-America honors (four first-team and one second-team).

For her efforts, she was selected as the Honda Award winner, representing the nation's top female collegiate gymnast. Brink joined softball standout Denise Day (1985) and volleyball players Karen Dahlgren (1987) and Allison Weston (1995) as NU's fourth Honda Award winner. Greichaly Cepero won NU's fifth Honda Award in 2000, as the nation's top volleyball player, while Sarah Pavan added honors in 2006.

The 2000 Big 12 and Region 3 Gymnast of the Year, Brink posted eight of the top 10 all-around totals in school history, including a school record of 39.70 at the NCAA Regional. She also became the first Husker gymnast to score a 10.00, recording the mark on vault against Iowa State on Feb. 15, one of three perfect 10s during the season. She closed her collegiate career as the most decorated gymnast in school history, earning two NCAA titles, 11 All-America awards, six regional titles and eight conference titles.

Brink joined the Nebraska staff as assistant coach before the 2012 season and was named associate head coach prior to the 2016 season. She and her husband, Jon, have two sons, Jaxon (10) and Hunter (5).

Richelle Simpson: The Nation's Finest



Richelle Simpson 2003 NCAA All-Around and Floor Exercise Champion

Richelle Simpson holds a special place in gymnastics Nebraska history after her recordsetting performances in 2002, 2003 and 2005.

As the only Husker gymnast to ever earn first-team All-America honors on all four events and the all-around in the same year. Simpson garnered five first-team awards at the 2003 NCAA Championships,

leading the Huskers to a fourth-place national finish at the Bob Devaney Sports Center.

Entering the week of the championships as the nation's top-ranked all-arounder, she captured the NCAA all-around crown with a 39.675, edging out 2002 NCAA Champion Jamie Dantzscher of UCLA, who earned the top all-around performance in Session I of the NCAA Preliminaries with a 39.650.

At the NCAA Super Six Finals, Simpson went on to dominate the competition, producing the top individual performance with scores of 9.925 or better on all four events for an all-around total of 39.800. In the individual event finals, Simpson added an NCAA individual floor title (9.963) to her arsenal of accomplishments.

After being granted a medical hardship year in 2004 by the NCAA, Simpson returned with a vengeance in 2005, leading NU to its first-ever No. 1 ranking after the Masters Classic.

The Toronto, Ontario, native provided an unmatched spark in Nebraska's run to the NCAA Super Six Finals, as the Huskers reclaimed the Big 12 Conference championship.

Simpson, the 2005 South Central Regional Co-Gymnast of the Year, holds or shares records in four categories on Nebraska's all-time charts.

Simpson also became NU's first AAI Award winner in 2005, an honor annually given to the nation's top gymnast on the basis of athleticism, academic excellence and civic responsibility.

She capped her career by earning the first NCAA Top Ten Award in the history of Nebraska women's gymnastics. Simpson became NU's nation-leading 15th student-athlete across all sports to win the Top Ten Award, which is the highest honor given by the NCAA.

Simpson was also the Big 12 Female Sportsperson of the Year, Nebraska's Female Student-Athlete of the Year and was awarded NCAA and Big 12 Postgraduate Scholarships at the conclusion of her final season in 2005. In the fall of 2015, she was honored as the first women's gymnast in the Nebraska Athletics Hall of Fame.

Simpson now lives in Las Vegas and performs in the Cirque du Soleil show Mystère with former Husker gymnast A.J. Lamb. Simpson made her debut with Cirque du Soleil in September 2006 and specializes in Chinese poles and the teeterboard.

NEBRASKA'S ACADEMIC ALL-AMERICANS

For Head Coach Dan Kendig and the Nebraska women's gymnastics program, academic success is as paramount as athletic accomplishments. With 10 gymnasts capturing 15 CoSIDA Academic All-America honors and 46 women capturing 97 NACGC/W Scholastic All-America awards since 1994, the Huskers have maintained a high standard of academic excellence and set high expectations at the University of Nebraska

Since 1988, 10 Husker gymnasts have earned CoSIDA Academic All-America recognition, while Nebraska boasts a nation-leading 326 Academic All-America honors across all sports.

Mary Ocel was the first NU gymnast to earn Academic All-America status, garnering third-team honors in 1988 with a 3.9 GPA. Jane Clemons earned a third-team spot in 1990 with a 3.663 GPA in addition to her Big Eight all-around title that year. In 1993 and 1994, Nicole Duval was named a third-team academic All-American before garnering first-team accolades as a senior, becoming the only Husker to ever earn the scholastic honor three times. Duval also became the first Husker gymnast to be named Nebraska's Female Student-Athlete of the Year in 1994-95

Joy Taylor, the 1996 Academic All-American Gymnast of the Year, graduated with a 4.0 GPA in biological sciences in 1996. A two-time Academic All-America selection, she was the first Husker female gymnast to earn both athletic and academic All-America honors in the same season. Her teammate, Kim DeHaan, who was a first-team Academic All-America selection, followed in Taylor's footsteps by earning scholastic and athletic honors in the same season.

Bree Dority-O'Callaghan captured third-team Academic All-America and secondteam All-America honors on the uneven bars in 2001. She graduated in August 2003 with degrees in economics and finance.

In 2002 and 2003, Jen French was named to the Academic All-America second team, while her teammate Libby Landgraf was named first-team Academic All-American in 2004, becoming the eighth honoree.

Richelle Simpson, who was NU's Female Student-Athlete of the Year in 2004-05, was named to the second team and earned a multitude of national awards in her junior and senior seasons, including the AAI Award and the NCAA Today's Top Ten Award.

. Emily Wong is the most recent Husker to earn academic All-America honors, earning a second-team selection in 2013 and first team honors in 2014. An 11time All-American in competition and Nebraska's second AAI Award winner, Wong capped one of the most successful senior seasons as a Nebraska gymnast in 2014. The Big Ten Gymnast of the Year collected numerous awards through her final season at Nebraska and earned her second CoSIDA Academic All-America award.



Mary Ocel Third team • 1988



Bree Dority-O'Callaghan Kim DeHaan First team • 1996 Third team • 2001



Jane Clemons

Third team • 1990



Nicole Duval

Third team • 1993, 1994

First team • 1995

Joy Taylor Second team • 1995 First team • 1996



Libby Landgraf First team • 2004



Jen French

Second team • 2002, 2003

Richelle Simpson Second team • 2005



Emily Wong Second team • 2013 First Team • 2014

NEBRASKA'S NATIONAL ACADEMIC ACHIEVEMENTS

NCAA Top Ten Award 2004-05 Richelle Simpson

NCAA Woma	an of the Year
1994-95	Nicole Duval
	(State Winner)
1996-97	Shelly Bartlett
	.(National Finalist)
2004-05	. Richelle Simpson
	.(National Finalist)

AAI Award

2005	Richelle Simpson
2014	Emily Wong

NACGC/W Scholastic All-Americans (Since 1997)

Shelly Bartlett
Courtney Brown
Kim DeHaan
Misty Oxford
Courtney Brown
Laura Ohlendorf
Misty Oxford
Courtney Brown
Bree Dority
Laurie McLaughlin
Laura Ohlendorf
Bree Dority
Jen French

Arias Levels	
Arica Lamb	Jamie Saas
Jess Wertz	Richelle Simpson
Nicole Wilkinson	Kylie Tanner
2000-01 (6)Gina Bruce	2004-05 (3) Stephanie Carter
Jen French	Kristi Esposito
Alecia Ingram	Richelle Simpson
Libby Landgraf	2005-06 (3) Stephanie Carter
Bree Dority O'Callaghan	Dani Millis
Jess Wertz	Michele Zabawa
2001-02 (7)Gina Bruce	2006-07 (2) Stephanie Carter
2001-02 (7)Gina Bruce	Michele Zabawa
Jen French	2008-09 (4)Kristin Fyffe
Carrie Gloudemans	
Libby Landgraf	
Jamie Saas	Claire Stingley
Richelle Simpson	
Jess Wertz	2009-10 (3)Kristin Fyffe
2002-03 (8)Gina Bruce	
Tiffany Byrd	
Jen French	2010-11 (7) Deanna Barmore
Carrie Gloudemans	Kristin Fyffe
	Janelle Giblin
Libby Landgraf	Kassandra Nathe
Jamie Saas	Kaitlyn Reid
Richelle Simpson	Maria Scaffidi
Jess Wertz	Emily Wong
2003-04 (7) Tiffany Byrd	2011-12 (5)Kailyn Hawkins
Stephanie Carter	Amanda Lauer
Carrie Gloudemans	Jennifer Lauer
Libby Landgraf	

Jamie Saas
Richelle Simpson
Kylie Tanner
)4-05 (3) Stephanie Carter
Kristi Esposito
Kristi Esposito Richelle Simpson
)5-06 (3) Stephanie Carter
Dani Millis
Michele Zabawa
06-07 (2) Stephanie Carter
Michele Zabawa
08-09 (4)Kristin Fyffe
Kassandra Nathe
Kailey Ryan
Claire Stingley
09-10 (3)Kristin Fyffe
Kathryn Howard
Kylie Stone
10-11 (7) Deanna Barmore
Kristin Fyffe
Janelle Giblin
Kassandra Nathe
Maria Scaffidi
Emily Wong
11-12 (5)Kailyn Hawkins
Amanda Lauer
Jennifer Lauer

_	HISTORY	&	RECORDS	L	87
	111010101	\sim	NECOND3		

..... Emily Wong

2012-13 (7)Hollie Blanske

..... Janelle Giblin

.....Kailyn Hawkins

.....Amanda Lauer

.....Jennifer Lauer

..... Kassandra Nathe Emily Wong

2013-14 (6)Hollie Blanske

.....Kailyn Hawkins

.....Jennie Laeng

..... Amanda Lauer

.....Jennifer Lauer

..... Emily Wong

2014-15 (6)Danielle Breen

.....Kailyn Hawkins

.....Jennie Laeng

.....Amanda Lauer

.....Jennifer Lauer

..... Desiré Stephens

2015-16 (7) Hollie Blanske

.....Danielle Breen

..... Sienna Crouse

.....Jennie Laeng

.....Ariel Martin

.....Catelyn Orel

..... Megan Schweihofer

NEBRASKA'S FIRST-TEAM ALL-AMERICANS



Patty Carmichael-Gerard 1979



Heather Brink 1997 • 1999 • 2000



Richelle Simpson 2003

Desire' Sniatynski

2008



Renee Reisdorff 1979



A.J. Lamb 2000 • 2002 • 2003

Libby Landgraf

2004

Lora Evenstad

2010 • 2011





Tami Bair

1989

Kristi Esposito 2004 • 2005





Brittany Skinner 2010



Emily Wong 2011 • 2012 • 2013 • 2014



Michele Bryant 1989 • 1990



Tami Harris 2001 • 2003

Emily Parsons

2005 • 2006 • 2007 • 2008

Erin Davis

2011

Jessie DeZiel

2012 • 2013 • 2014 • 2015



Crystal Savage 1989



Alecia Ingram 2001





1997

Julie Houk

2002 • 2003

Tricia Woo

2006 • 2007

Maria Scaffidi

2011





Misty Oxford

1997

Jess Wertz 2002



Michele Zabawa 2007



Jamie Schleppenbach 2011 • 2014





Janelle Giblin 2011 • 2012



Hollie Blanske 2014 • 2015 • 2016



NEBRASKA'S ALL-AMERICANS

2007

2008

2009

2010

2011

2012

2013

2014

2015

2016

• Kylie Stone: V (7th)

• Tricia Woo: BB (5th)

• Michele Zabawa: UB (8th)

• Desiré Sniatynski: UB (8th)

• Michele Zabawa: UB (8th)

• Emily Parsons: AA (8th)

• Janelle Giblin: UB (7th)

• Janelle Giblin: AA (7th)

Brittnee Habbib: BB (5th)

• Brittany Skinner: BB (5th)

Jessie DeZiel: V (5th)

• Emily Wong: BB (6th)

• Jessie DeZiel: AA (8th)

• Emily Wong: AA (6th)

• Hollie Blanske: AA (8th)

• Ashley Lambert: FX (6th)

• Hollie Blanske: FX (7th), AA (5th)

*Place in parentheses denotes finish in

NACGC/W All-Americans

• Jessie DeZiel: V (5th)

NCAA Semifinal session

First-Team

2013

2014

2013

2014

2015

2016

(Regular Season)

• Jessie DeZiel (AA, V)

• Emily Wong (AA, FX)

Second-Team

• Janelle Giblin (UB)

• Jessie DeZiel (V)

• Emily Wong (UB, BB)

• Hollie Blanske (AA)

• Hollie Blanske (AA)

Jessie DeZiel (AA, V)

• Emily Wong (AA, UB, BB, FX)

Janelle Giblin: UB (6th)

• Maddie Steinauer: BB (5th)

• Emily Wong: FX (5th), AA (5th)

Jessie DeZiel: BB (6th), AA (8th)

• Kathryn Howard: UB (7th)

• Kassandra Nathe: UB (7th)

• Kylie Stone: UB (7th)

All-Americans

By Career Totals

A total of 46 Nebraska gymnasts

Heather Brink.....11

Emily Parsons.....11

Emily Wong11

Jessie DeZiel9

Richelle Simpson9

Hollie Blanske6

Libby Landgraf......6

Janelle Giblin.....5

Misty Oxford.....5

Michele Zabawa5

Tami Harris.....4

Julie Houk......4

Desiré Sniatynski......4

Michele Bryant......3

Courtney Brown......3

Kim DeHaan3

Kristi Esposito......3

Tricia Woo......3

Tami Bair.....2

Gina Bruce.....2

Patty Carmichael-Gerard2

Erin Davis.....2

Lora Evenstad......2

Jen French......2

Alecia Ingram2

Jamie Schleppenbach2

Brittany Skinner2

Kylie Stone2

Stephanie Carter1

Bree Dority-O'Callaghan1

Brittnee Habbib.....1

Kathryn Howard.....1

Ashley Lambert.....1

Vanessa Meloche.....1

Kassandra Nathe1

Renee Reisdorff1

Amy Ringo.....1

Jamie Saas.....1

Crystal Savage1

Maria Scaffidi1

Maddie Steinauer.....1

Joy Taylor1

Jess Wertz1

Nicole Wilkinson.....1

HISTORY & RECORDS | 89

have earned 151 All-America

awards for the Huskers.

First Team

1979

• Patty Carmichael-Gerard: FX (5th), AA (10th)

• Renee Reisdorff: BB (3rd)

1989

- Tami Bair: V (5th), BB (4th)
- Michele Bryant: UB (7th)
- Crystal Savage: UB (2nd)

1990

• Michele Bryant: V (1st), UB (6th)

1997

- Shelly Bartlett: UB (9th)
- Heather Brink: V (8th)
- Misty Oxford: V (11th), FX (11th)

1999

• Heather Brink: FX (4th), V (12th) AA (5th)

2000

- Heather Brink: V (1st), UB (2nd), FX (8th), AA (5th)
- A.J. Lamb: FX (9th)

2001

- Gina Bruce: V (7th)
- Tami Harris: UB (8th)
- Alecia Ingram: UB (8th), AA (5th)

2002

- Julie Houk: UB (10th)
- A.J. Lamb: V (5th), UB (9th)

• Jess Wertz: V (9th)

2003

- Gina Bruce: V (10th)
- Julie Houk: UB (9th)
 A L Lamb: BB (3rd) EX (4th
- A.J. Lamb: BB (3rd), FX (4th), AA (4th)
- Richelle Simpson: V (6th), UB (2nd), BB (2nd), FX (1st), AA (1st)

2004

- Kristi Esposito: BB (3rd), AA (13th)
- Libby Landgraf: UB (11th)

2005

- Kristi Esposito: BB (2nd)
- Emily Parsons: FX (3rd)

2006

- Vanessa Meloche: UB (10th)
 Emily Parsons: V (4th), FX (6th),
- AA (6th) • Tricia Woo: FX (10th)

2007

- Emily Parsons: V (3rd), FX (4th)
- Tricia Woo: BB (13th)
- Michele Zabawa: V (3rd)

2008

- Emily Parsons: BB (2nd)
- Desire' Sniatynski: UB (12th)

2010

- Lora Evenstad: V (3rd)
- Brittany Skinner: V (3rd)

2011

- Erin Davis: V (1st), FX (3rd)
- Lora Evenstad: FX (3rd)
- Janelle Giblin: V (3rd)
- Maria Scaffidi: UB (1st)
- Jamie Schleppenbach: V (3rd)
- Emily Wong: UB (1st)

#HUSKERS

2012

- Jessie DeZiel: FX (1st), AA (3rd)
- Janelle Giblin: V (2nd)
- Emily Wong: BB (2nd)

2013

• Emily Wong: FX (1st), V (4th), AA (3rd)

2014

- Hollie Blanske: BB (10th)
- Jessie DeZiel: BB (8th)
- Jamie Schleppenbach: BB (3rd)
- Emily Wong: FX (8th), BB (14th)

2015

- Hollie Blanske: FX (2nd)
- Jessie DeZiel: AA (4th)

2016

Hollie Blanske: V (2nd)

Second Team

- 1995
- Joy Taylor: UB (15th)
- 1996
- Kim DeHaan: UB (11th)

1997

- Heather Brink: AA (12th)
- Shelly Bartlett: V (14th), AA (9th)Kim DeHaan: UB (14th), FX (16th)
- Kim DeHaan: UB (14th), FX (
 Misty Oxford: BB (16th)
- 1998
- Heather Brink: V (14th)

1999

- Misty Oxford: FX (11th), AA (14th)
- Courtney Brown: V (7th), BB (10th), FX (10th)

2000

- Heather Brink: BB (7th)
- Julie Houk: UB (18th)
- Nicole Wilkinson: BB (7th)
- Amy Ringo: FX (10th)

2001

2003

2004

2005

2006

AA (6th)

AA (14th)

• Bree Dority-O'Callaghan: UB (17th)

• Richelle Simpson: V(12th), UB(18th),

Libby Landgraf: UB (10th), FX (10th)

• Tami Harris: V (9th), FX (10th)

• Jen French: BB (13th)

• Libby Landgraf: UB (18th)

• A.J. Lamb: AA (11th)

BB (9th), AA (8th)

• Jen French: FX (10th)

• Libby Landgraf: V (7th)

• Jamie Saas: BB (22nd)

• Michele Zabawa: V (7th)

Michele Zabawa: UB (8th)Desiré Sniatynski: UB (8th)

• Stephanie Carter: FX (8th)

• Desiré Sniatynski: UB (8th)

• Emily Parsons: V (6th), BB (5th),

• Julie Houk: UB (13th)

• Tami Harris: UB (18th)

NEBRASKA'S CONFERENCE CHAMPIONS

Big Eight Conference

Dig Light Comerence		
YearChampion	Score	NU Finish (Score)
1975lowa State		4th (70.670)
1976Colorado		5th (79.200)
1977lowa State	123.050	2nd (116.20)
1978Nebraska	130.750	1st
1979Nebraska	132.550	1st
1980Nebraska	140.550	1st
1981Oklahoma State	144.200	3rd (136.450)
1982Nebraska	143.900	1st
1983Nebraska	180.300	1st
1984Oklahoma		2nd (176.700)
1985Oklahoma		2nd (182.950)
1986Oklahoma		3rd (179.950)
1987Nebraska	185.450	1st
1988Nebraska	188.350	1st
1989Nebraska	194.250	1st
1990Nebraska	191.050	1st
1991Oklahoma		
1992Missouri		2nd (189.950)
1993Oklahoma		
1994Nebraska	193.600	1st
1995Nebraska		
1996Nebraska	195.050	1st

Big 12 Conference

YearChampion	Score	NU Finish (Score)
1997Nebraska		1st
1998Nebraska		
1999Nebraska		1st
2000lowa State		
2001Nebraska		
2002Nebraska		
2003Nebraska		
2004Oklahoma		
2005Nebraska		
2006lowa State		
2007Nebraska		
2008Oklahoma		4th (194.975)
2009Oklahoma		
2010Oklahoma		
2011Nebraska		

Big Ten Conference Championship Meet

YearChampion	Score	NU Finish (Score)
2012Nebraska		
2013Nebraska	197.800	1st
2014Michigan		2nd (196.950)
2015Michigan		3rd (196.875)
2016Michigan		2nd (196.900)

Big Ten Regular Season Champions

YearChampion	Record	Head Coach
2013Michigan	6-1	Bev Plocki
Minnesota	6-1	Meg Stephenson
2014Nebraska	6-1	Dan Kendig
Minnesota	6-1	Meg Stephenson
2015Michigan	9-0	Bev Plocki
2016Minnesota	9-0	Jenny Hansen

All-Around

1980 Renee Reisdorff	36.600
1983 Kim Grabowski	37.000
1989 Michele Bryant	38.900
Lisa McCrady	38.900
1990 Jane Clemons	38.500
1991 Lisa McCrady	38.850
1992 Martha Jenkins	38.400
1993 Jennifer Hawkinson	39.150
1994 Jennifer Hawkinson	38.925
1995 Martha Jenkins	39.000
1996 Joy Taylor	39.375
1997 Shelly Bartlett	39.375
1998 Heather Brink	39.575
1999 Heather Brink	39.375
Misty Oxford	39.375
2003 Richelle Simpson	
2005 Richelle Simpson	39.525
2007 Emily Parsons	39.650
2012 Emily Wong	39.600
2013 Emily Wong	

Vault

V CI CI CI	
1978 Peggy Liddick	.18.725
1983 Kim Grabowski	18.80
1984 Renee Gould	18.90
1990 Michele Bryant	9.80
1995 Martha Jenkins	9.925
1996 Joy Taylor	9.90
1998 Heather Brink	9.95
1999 Courtney Brown	9.925
2000 Heather Brink	9.975
2001 Jess Wertz	9.875
2002 A.J. Lamb	9.90
Jess Wertz	9.90
2003 A.J. Lamb	9.90
Richelle Simpson	9.90
2006 Emily Parsons	
2007 Emily Parsons	
2010 Erin Davis	
Lora Evenstad	9.90
Maddie Steinauer	
2011 Erin Davis	
2013 Hollie Blanske	
Jessie DeZiel	
Janelle Giblin	
Brittany Skinner	
2016 Hollie Blanske	
	,,,,,

Bars

1980Patty Carmichael-Gerard 17.90
1989 Jane Clemons
1990 Jane Clemons
Lisa McCrady9.85
1993 Jennifer Hawkinson9.85
1994 Martha Jenkins9.90
1996Kim DeHaan9.90
1997Shelly Bartlett9.925
1998 Heather Brink9.925
2000Julie Houk
2001 Bree Dority O'Callaghan 10.00
2003 Tami Harris9.95
2004 Kristi Esposito
2005 Michele Zabawa9.90

2006 Desiré Sniatynski	.9.85
Vanessa Meloche	.9.85
2007 Michele Zabawa	.9.90
2009 Brittney Williams	.9.85
2011 Maria Scaffidi	.9.90
2012 Lora Evenstad	9.925
2013 Emily Wong	9.925
2015 Jennie Laeng	.9.95

Beam

Dean
1979 Renee Reisdorff17.05
1980 Renee Reisdorff18.70
1985 Janet Holling
1989 Michele Bryant
1992 Martha Jenkins
1994 Shelly Bartlett9.90
1996 Joy Taylor
1997 Shelly Bartlett9.925
1999 Courtney Brown9.925
2001 Bree Dority-O'Callaghan 9.95
2002 Richelle Simpson9.95
2003 Richelle Simpson9.975
2006 Emily Parsons
2007 Emily Parsons
2008 Tricia Woo
2012 Emily Wong9.90
2013 Jennifer Lauer
Emily Wong9.90
2014 Emily Wong
2016 Grace Williams

Floor

1979Patty Carmichael-Gerard	. 17.65
1980 Renee Reisdorff	.18.55
1983 Terri Furman	.18.85
1984 Terri Furman	.18.70
1990 Lisa McCrady	9.80
1995 Kim DeHaan	9.95
1996 Kim DeHaan	9.85
1998 Misty Oxford	9.90
1999 Heather Brink	.9.925
2000 Heather Brink	9.95
2002 Richelle Simpson	9.95
2003 Richelle Simpson	9.95
2005 Richelle Simpson	9.90
2007 Emily Parsons	9.90
2010 Erin Davis	9.90
2012 Jessie DeZiel	9.90
Lora Evenstad	9.90
Emily Wong	9.90
2013 Emily Wong	.9.975
2014 Emily Wong	.10.00

NEBRASKA'S ALL-TIME CONFERENCE HONORS

.....Tami Harris (UB-1st)

.....Julie Houk (UB-1st)

......A.J. Lamb (V-1st, FX-2nd)

.... Libby Landgraf (BB-3rd, AA-3rd)

.......Richelle Simpson (V-1st, BB-1st, FX-1st, AA-1st)

2004......Gina Bruce (V-4th)Libby Landgraf (V-4th, AA-4th)Kristi Esposito (UB-1st)Michele Zabawa (UB-4th) 2005.....Richelle Simpson ...(V-2nd, UB-4th, BB-1st, FX-1st, AA-1st)Emily Parsons (V-2nd, BB-1st)Jamie Saas (FX-3rd) 2006.....Emily Parsons(V-1st, BB-1st, FX-2nd, AA-2nd)

..... Stephanie Carter (V-3rd)

...... Kylie Stone (AA-4th)

..... Desiré Sniatynski (UB-1st)

...... Vanessa Meloche (UB-1st)

..... Tricia Woo (BB-3rd)

2007.....Emily Parsons

... (V-1st, UB-4th, BB-1st, FX-1st, AA-1st)

.....Stephanie Carter (UB-4th)

..... Michele Zabawa (UB-1st)

.....Desiré Sniatynski (UB-4th)

.....Brittney Williams (UB-4th)

.....Kylie Stone (V-4th)

...... Kathryn Howard (BB-3rd)

2008...... Emily Parsons (V, BB, FX)

..... Desiré Sniatynski (UB)

..... Tricia Woo (BB)

2009.....Erin Davis (V)

......Kylie Stone (V, FX)

..... Brittney Williams (UB)

..... Tricia Woo (BB, FX)

2010.....Erin Davis (V)

.....Lora Evenstad (FX)

2011.....Erin Davis (V)

..... Lora Evenstad (V, FX)

.....Janelle Giblin (UB)

..... Jamie Schleppenbach (V)

All-Big 12 Championship Team

Year..... Gymnast (Event)

2008..... Emily Parsons

.....(V-2nd, BB-4th, AA-2nd)

....Desiré Sniatynski (UB-3rd, AA-4th)

.....Tricia Woo (BB-1st, FX-3rd)

2009.....Lora Evenstad (FX-2nd)

...... Kassandra Nathe (V-3rd)

.....Kylie Stone (AA-3rd, FX-2nd)

..... Brittney Williams (UB-1st)

2010..... Erin Davis (V-1st)

... Lora Evenstad (V-1st, UB-3rd, FX-1st)

.....Kassandra Nathe (BB-2nd)

......Maria Scaffidi (AA-2nd)

.....Maddie Steinauer (V-1st)

2011..... Erin Davis (V-1st)

.... Lora Evenstad (UB-2nd, FX- 3rd)

.....Janelle Giblin (V-4th)

.....Maria Scaffidi (UB-1st)

..... Jamie Schleppenbach (V-4th)

.....Brittany Skinner (UB-2nd)

.....Maddie Steinauer (FX-4th)

.....Emily Wong (BB-3rd)

All-Big Ten

The All-Conference teams feature the top-six performers in the all-around and the top six in each of the four events, based on the athletes' regional qualifying average.

Year	Gymnast (Team)
2012.	Jessie DeZiel (1st)
	Lora Evenstad (1st)
	Janelle Giblin (1st)
	Emily Wong (1st)
	Jamie Schleppenbach (2nd)
2013.	Jessie DeZiel (1st)
	Janelle Giblin (1st)
	Emily Wong (1st)
	Jennifer Lauer (1st)
	Brittany Skinner (2nd)
2014.	Hollie Blanske (2nd)
	Jessie DeZiel (1st)
	Emily Wong (1st)
2015.	Hollie Blanske (1st)
	Jessie DeZiel (1st)
	Ashley Lambert (2nd)
	Desiré Stephens (2nd)
2016.	Hollie Blanske (1st)
	Grace Williams (1st)
	Danielle Breen (2nd)
	Jennie Laeng (2nd)

All-Big Ten Championship Team

The All-Big Ten Championship Team honors the top three finishers on each event and the all-around at the Big Ten Championships.

Year Gymnast (Event) 2012Jessie DeZiel (FX-1st, AA-2nd) Lora Evenstad (UB-1st, FX-1st) Janelle Giblin (UB-2nd)
Jamie Schleppenbach (V-2nd) Emily Wong (V-2nd, BB-1st, FX-1st, AA-1st)
2013 Hollie Blanske (V-1st) Jessie DeZiel (V-1st, FX-2nd, AA-2nd)
Janelle Giblin (V-1st) Jennifer Lauer (BB-1st) Kassandra Nathe (UB-2nd)
Brittany Skinner (V-1st) Emily Wong (UB-1st, BB-1st, FX-1st, AA-1st)
2014 Hollie Blanske (BB-2nd, FX-3rd, AA-2nd) Jessie DeZiel (V-3rd, UB-2nd)
Emily Wong (BB-1st, FX-1st) 2015Jennie Laeng (UB-1st) 2016Danielle Breen (UB-3rd, AA-2nd) Hollie Blanske (V-1st)
Sienna Crouse (UB-3rd) Jennie Laeng (UB-3rd) Grace Williams (UB-3rd, BB-1st)

	Kristi Camp
	Kim DeHaan
Jenr	nifer Hawkinson
	.Martha Jenkins
	Lori Phillips
1995	
-	,
1996	
	,
•••••	lov Taylor

All-Big 12

Until 2008, All-Big 12 honors were awarded to the top four finishers in the all-around and on each event at the Big 12 Championships. Beginning in 2008, the All-Big 12 Team was chosen prior to the conference meet based on the top four conference performers' national rankings, while an All-Big 12 Championship Team was created to honor the top four finishers on each event and the all-around at the Big 12 Championships.

Year..... Gymnast (Event) 1997.....Shelly Bartlett (UB-1st, BB-1st, FX-4th, AA-1st) Heather Brink (UB-1st, AA-3rd)Courtney Brown (BB-3rd)Kim DeHaan (UB-3rd, FX-4th)Laurie McLaughlin (BB-3rd)Misty Oxford (V-2nd)Nicole Wilkinson (V-2nd) 1998.....Heather Brink(V-1st, UB-1st, FX-2nd, AA-1st) Courtney Brown (FX-4th)Misty Oxford (UB-4th, FX-1st, AA-2nd)Nicole Wilkinson (V-2nd, UB-2nd, BB-4th, AA-4th) 1999.....Heather Brink (V-3rd, UB-3rd, FX-1st, AA-1st)Courtney Brown (V-1st, BB-1st) Laurie McLaughlin (UB-3rd)Misty Oxford (FX-2nd, AA-1st) 2000..... Heather Brink(V-1st, BB-2nd, FX-1st, AA-4th)Laura Goss (V-2nd, BB-3rd)Julie Houk (UB-1st)A.J. Lamb (V-4th, FX-3rd)Nicole Wilkinson (BB-3rd) 2001..... Jen French (BB-4th)Julie Houk (UB-2nd) Alecia Ingram (V-4th, UB-2nd)A.J. Lamb (BB-1st, FX-4th) Libby Landgraf (FX-4th)Bree Dority O'Callaghan(UB-1st, BB-1st)Jess Wertz (V-1st) 2002... Carrie Gloudemans (FX-3rd) Tami Harris (BB-4th)A.J. Lamb (V-1st, FX-3rd)Richelle Simpson(BB-1st, UB-3rd, FX-1st, AA-8th)Jess Wertz (V-1st) 2003..... Jen French (BB-3rd)

top four finishers on each event and in the	
all-around at the Big Eight Championships	
until 1988, when it was increased to include the top six finishers.	
include the top six finishers.	
Year Gymnast	
1978 Peggy Liddick	
1979 Renee Reisdorff	
Patty Carmichael-Gerard	
1980 Patty Carmichael-Gerard	
Sue Litrenta	
1981Kim Grabowski	
1982Renee Bosle	
Pam Bussard	
Debbie Harrison	
1983Kim Grabowski	
Jodie Twoey	
1984Renee Bosle	
Terri Furman	
Renee Gould	
Kim Grabowski	
1985Terri Furman	
Janet Holling	
1986 Cathy Cassanos	
Jeaneane Smith	
1987Michele Bryant	
Jeaneane Smith	
1988Tami Bair	
Michele Bryant	
Lisa McCrady	
Crystal Savage	
Jeaneane Smith	
1989 Tami Bair	
Michele Bryant	
Angie Burdette	
Jane Clemons	
Lisa McCrady	
Crystal Savage	
Laura Saviski Jeaneane Smith	
1990 Tami Bair	
Michele Bryant	
Angie Burdette	
Jane Clemons	
Lisa McCrady	
1991Debbie Bryan	
Lisa McCrady	
CeCe Ocel	
Shelly Pendley	
1992 Kristi Camp	
Nicole Duval	
Martha Jenkins	
CeCe Ocel	
Lori Phillips	
1993 Nicole Duval	
Jennifer Hawkinson	
Martha Jenkins	
Cece Ocel	
Lori Phillips	
1994Shelly Bartlett	

All-Big Eight

All-Big Eight honors were awarded to the

NEBRASKA'S ALL-TIME CONFERENCE HONORS

Jen French
A.J. Lamb
Libby Landgraf
Jess Wertz
2003 Gina Bruce
Jen French
Carrie Gloudemans
Libby Landgraf
Jamie Saas
Richelle Simpson
Jess Wertz
2004Libby Landgraf
Jamie Saas
Gina Bruce
Tiffany Byrd
Stephanie Carter
2005Jamie Saas
Richelle Simpson
Stephanie Carter
2006Stephanie Carter
Michele Zabawa
2007Stephanie Carter
Michele Zabawa
2008Kathryn Howard
2009Kathryn Howard
Ťricia Woo
2010 Lora Evenstad
Kristin Fyffe
Brittnee Habbib
Kathryn Howard
Kassandra Nathe
Kylie Stone
2011 Lora Evenstad
Janelle Giblin
Maria Scaffidi
Maddie Steinauer

Academic All-Big Ten

Year	Student-Athlete
	Deanna Barmore
	Lora Evenstad
	Janelle Giblin
	Jamie Schleppenbach
	Emily Wong
	Jessie DeZiel
	Janelle Giblin
	Kailyn Hawkins
	Amanda Lauer
	Jennifer Lauer
	Jerinier Lauer
	Kassandra Nathe
	Jamie Schleppenbach
	Desiré Stephens
	Emily Wong
	Jordyn Beck
	Hollie Blanske
	Jessie DeZiel
	Amanda Lauer
	Jennifer Lauer
	Madison McConkey
	Jamie Schleppenbach
	Desiré Stephens
	Emily Wong
	Hollie Blanske
	Jessie DeZiel
	Jennie Laeng
	Ashley Lambert
	Amanda Lauer
	Jennifer Lauer
	Ariel Martin
	Desiré Stephens
2017	Devialle Brees
	Hollie Blanske
	Jennie Laeng
	Ashley Lambert
	Madison McConkey
	Grace Williams

Big Ten Freshman of the Week	2015 Amanda Lauer
Year Gymnast (Week)	2015 Jennifer Lauer
2012Jessie DeZiel	
(1/16, 1/23, 1/30, 2/6, 2/13, 2/20, 3/5, 3/12, 3/19)	Academic All-Big Eight
2015 Grace Williams (2/23, 3/2)	YearStudent-Athlete
	1986 Janet Holling
Big 12 Specialist of the Week	1987Tami Bair
YearGymnast (Week)	
2007 Emily Parsons (1/9, 1/23, 2/6)	Crystal Savage
Kylie Stone (2/13)	1988Tami Bair
Stephanie Carter (3/13, 3/26)	
2008 Tricia Woo (1/15, 2/5, 2/26)	1989 Angie Burdette
2009Lora Evenstad (3/10)	Jane Clemons
Tricia Woo (1/27, 2/10, 2/24, 3/18)	1990Tami Bair Angie Burdette
2010 Erin Davis (1/19, 3/16)	
Kylie Stone (2/2)	Jane Clemons Nita Lichtenstein
2011Erin Davis (1/25, 2/1, 2/8, 3/1, 3/8)	Lisa McCrady
Big Ten Specialist of the Week	1991Nita Lichtenstein
YearGymnast (Week)	Lisa McCrady
2014Jennifer Lauer (2/10)	
2015 Ashley Lambert (1/26, 2/13)	1992Cindy Carvajal
Jennifer Lauer (2/16)	
2016 Jennie Laeng (2/1)	Lori Phillips
Big 12 Newcomer of the Week	1993Kristi Camp
Year Gymnast (Week)	Nicole Duval
2011 Jamie Schleppenbach (3/8, 3/15)	Jennifer Hawkinson
	Martha Jenkins
Big Eight Gymnast of the Month	Lori Phillips
YearGymnast (Month)	Joy Taylor
1993Nicole Duval (January)	1994Shelly Bartlett
Jennifer Hawkinson (February)	Kristi Camp
Jennifer Hawkinson (March)	Kim DeHaan
1994 Joy Taylor (January)	Nicole Duval
Kim DeHaan (February)	Martha Jenkins
Jennifer Hawkinson (March)	Lori Phillips
1995 Shelly Bartlett (January)	Joy Taylor
Kim DeHaan (February)	1995Shelly Bartlett
1996 Shelly Bartlett (January)	Kristi Camp
Big Eight Coach of the Year	Kim DeHaan
YearCoach	Nicole Duval
1987Rick Walton	Jennifer Hawkinson
1989Rick Walton	Martha Jenkins
1994Dan Kendig	Joy Taylor
1995Dan Kendig	1996Shelly Bartlett
1996Dan Kendig	Kim DeHaan
Big 12 Coach of the Year	Laurie McLaughlin
YearCoach	Misty Oxford
1997Dan Kendig	Joy Taylor
1998Dan Kendig	First-Team Academic All-Big 12
2000Dan Kendig	YearStudent-Athlete
2003Dan Kendig	1997Shelly Bartlett
2007Dan Kendig	Kim DeHaan
2009Dan Kendig	Laurie McLaughlin
2011Dan Kendig	Laura Ohlendorf
-	Misty Oxford
Big Ten Coach of the Year	1998Courtney Brown
YearCoach	Alisha Lamb
2012Dan Kendig	Arica Lamb
Big Ten Sportsmanship Award	Laurie McLaughlin
Year Gymnast	Laura Ohlendorf
2012 Emily Wong	Misty Oxford
2013 Emily Wong	Nicole Wilkinson
2014 Emily Wong	1999Courtney Brown
2015Desiré Stephens	Bree Dority
2016 Danielle Breen	Laura Goss
Big 12 Sportsperson of the Year	Laurie McLaughlin
YearStudent-Athlete	Laura Ohlendorf
2005Richelle Simpson	Misty Oxford
	Jessica Swift
Big 12 Postgraduate Scholarship	2000Heather Brink Laura Goss
YearStudent-Athlete	Laura Goss Arica Lamb
1997Shelly Bartlett	Arica Lamb
2005Richelle Simpson	2001 Jen French
Rig Ton Postgraduata Cabalarahia	
Big Ten Postgraduate Scholarship	
YearStudent-Athlete	Jess Wertz
2014 Emily Wong	2002 Gina Bruce
	2002 Oirid Diuce

	2 Oynmust of the rear
Year	I 2 Gymnast of the Year Gymnast
	Heather Brink
2001	Alecia Ingram
2003	Richelle Simpson
2007	Emily Parsons
2009	Kylie Stone
Big T	en Gymnast of the Year Gymnast Emily Wong
Year	Gymnast
2014	Emily Wong
Ria T	en Freshman of the Year Gymnast
Voor	en resimanoi di e real
2012	Jessie DeZiel
Big E	ight Newcomer of the Year
Year	
1994	Kim DeHaan
1996	Misty Oxford
Big 1	2 Newcomer of the Year
Year	Gymnast
1997	Heather Brink
1999	Bree Dority-O'Callaghan
2000	A.J. Lamb
	Alecia Ingram
2005	Emily Parsons
	Lora Evenstad
Bia 1	2 Specialist of the Year Gymnast
Year	
2011	Erin Davis
	2 Gymnast of the Week
ыgі	Gymnast of the Week
Year	Gymnast (Week)
	Heather Prink (1/20)
1998	Heather Brink (1/20) Micty Oxford (2/3)
	Misty Oxford (2/3)
	Misty Oxford (2/3) Misty Oxford (3/16)
1999	Misty Oxford (2/3) Misty Oxford (3/16) Laurie McLaughlin (3/2)
1999	Misty Oxford (2/3) Misty Oxford (3/16) Laurie McLaughlin (3/2) Courtney Brown (2/23) Heather Brink
1999	Misty Oxford (2/3) Misty Oxford (3/16) Laurie McLaughlin (3/2) Courtney Brown (2/23) Heather Brink
1999 2000	Misty Oxford (2/3) Misty Oxford (3/16) Courtney Brown (2/23) Courtney Brown (2/23) Heather Brink (1/18, 2/16, 2/29, 3/7) A.J. Lamb (2/1)
1999 2000 2001	Misty Oxford (2/3) Misty Oxford (3/16) Laurie McLaughlin (3/2) Courtney Brown (2/23) Heather Brink (1/18, 2/16, 2/29, 3/7) A.J. Lamb (2/1) Alecia Ingram (1/16, 2/13)
1999 2000 2001	Misty Oxford (2/3) Misty Oxford (3/16) Laurie McLaughlin (3/2) Courtney Brown (2/23) Heather Brink (1/18, 2/16, 2/29, 3/7) A.J. Lamb (2/1) Alecia Ingram (1/16, 2/13) Amy Ringo (1/23)
1999 2000 2001	Misty Oxford (2/3) Misty Oxford (3/16) Daurie McLaughlin (3/2) Courtney Brown (2/23) Heather Brink (1/18, 2/16, 2/29, 3/7) A.J. Lamb (2/1) Alecia Ingram (1/16, 2/13) Amy Ringo (1/23) Tami Harris (3/7)
1999 2000 2001	Misty Oxford (2/3) Misty Oxford (3/16) Laurie McLaughlin (3/2) Courtney Brown (2/23) Heather Brink (1/18, 2/16, 2/29, 3/7) Al. Lamb (2/1) Alecia Ingram (1/16, 2/13) Amy Ringo (1/23)
1999 2000 2001 2002	Misty Oxford (2/3) Misty Oxford (3/16) Laurie McLaughlin (3/2) Courtney Brown (2/23) Heather Brink (1/18, 2/16, 2/29, 3/7) A.J. Lamb (2/1) Alecia Ingram (1/16, 2/13) Amy Ringo (1/23) Tami Harris (3/7) Jess Wertz (3/27)
1999 2000 2001 2002 2002 2003	Misty Oxford (2/3) Misty Oxford (3/16) Laurie McLaughlin (3/2) Courtney Brown (2/23) Heather Brink (1/18, 2/16, 2/29, 3/7) A.J. Lamb (2/1) Alecia Ingram (1/16, 2/13) Any Ringo (1/23) Tami Harris (3/7) Jess Wertz (3/27) Tami Harris (2/19)
1999 2000 2001 2002 2002 2003	Misty Oxford (2/3) Misty Oxford (3/16) Laurie McLaughlin (3/2) Courtney Brown (2/23) Heather Brink (1/18, 2/16, 2/29, 3/7) A.J. Lamb (2/1) Alecia Ingram (1/16, 2/13) Any Ringo (1/23) Tami Harris (3/7) Jess Wertz (3/27) Tami Harris (2/19)
1999 2000 2001 2002 2002 2003	Misty Oxford (2/3) Misty Oxford (3/16) Laurie McLaughlin (3/2) Courtney Brown (2/23) Heather Brink (1/18, 2/16, 2/29, 3/7) A.J. Lamb (2/1) Alecia Ingram (1/16, 2/13) Alecia Ingram (1/16, 2/13) Alecia Ingram (1/16, 2/13) Alecia Ingram (1/16, 2/13) Alecia Ingram (1/16, 2/13)
1999 2000 2001 2002 2002 2003 2004.	Misty Oxford (2/3) Misty Oxford (3/16) Laurie McLaughlin (3/2) Courtney Brown (2/23) Heather Brink (1/18, 2/16, 2/29, 3/7) A.J. Lamb (2/1) Alecia Ingram (1/16, 2/13) Amy Ringo (1/23) Amy Ringo (1/23)
1999 2000 2001 2002 2003 2004 2005	Misty Oxford (2/3) Misty Oxford (3/16) Laurie McLaughlin (3/2) Courtney Brown (2/23) Heather Brink (1/18, 2/16, 2/29, 3/7) A.J. Lamb (2/1) Alecia Ingram (1/16, 2/13) Amy Ringo (1/23) Amy Ringo (1/23) Tami Harris (3/7) Jess Wertz (3/27)
1999 2000 2001 2002 2003 2004 2005	Misty Oxford (2/3) Misty Oxford (3/16) Laurie McLaughlin (3/2) Courtney Brown (2/23) Heather Brink (1/18, 2/16, 2/29, 3/7) A.J. Lamb (2/1) Alecia Ingram (1/16, 2/13) Alecia Ingram (1/16, 2/13) Amy Ringo (1/23) Tami Harris (3/7) Jess Wertz (3/27)
1999 2000 2001 2002 2003 2004 2005 2006	Misty Oxford (2/3) Misty Oxford (3/16) Laurie McLaughlin (3/2) Courtney Brown (2/23) Heather Brink (1/18, 2/16, 2/29, 3/7) AJ. Lamb (2/1) Alecia Ingram (1/16, 2/13) Amy Ringo (1/23) Tami Harris (3/7) Jess Wertz (3/27) Tami Harris (2/19)
1999 2000 2001 2002 2002 2003 2004 2005 2006 2006 2007	
1999 2000 2001 2002 2003 2004 2005 2006 2007	Misty Oxford (2/3) Misty Oxford (3/16) Laurie McLaughlin (3/2) Courtney Brown (2/23) Heather Brink (1/18, 2/16, 2/29, 3/7) All Lamb (2/1) All Lamb (2/1) All Lamb (2/1) All Lamb (1/23)
1999 2000 2001 2002 2003 2004 2005 2006 2007	Misty Oxford (2/3) Misty Oxford (3/16) Laurie McLaughlin (3/2) Courtney Brown (2/23) Heather Brink (1/18, 2/16, 2/29, 3/7) All Lamb (2/1) All Lamb (2/1) All Lamb (2/1) All Lamb (1/23)
1999 2000 2001 2002 2003 2004 2005 2006 2006 2007 2008	
1999 2000 2001 2002 2003 2004 2005 2006 2006 2007 2008	Misty Oxford (2/3) Misty Oxford (3/16) Laurie McLaughlin (3/2) Courtney Brown (2/23) Heather Brink (1/18, 2/16, 2/29, 3/7) All Lamb (2/1) All Lamb (2/1) All Lamb (2/1) All Lamb (1/23)
1999 2000 2001 2002 2003 2004 2006 2006 2007 2008 2009 2010	
1999 2000 2001 2002 2003 2004 2006 2006 2007 2008 2009 2010	
1999 2000 2001 2002 2003 2004 2006 2006 2007 2008 2009 2010 2011	
1999 2000 2001 2002 2003 2004 2005 2006 2007 2008 2008 2009 2010 2011 Big T	
1999 2000 2001 2002 2003 2004 2005 2006 2006 2007 2008 2009 2009 2010 2011 Big T Year	

Lora Evenstad (1/23)
Jessie DeZiel (2/20)
Jamie Schleppenbach (3/12)
2013 Jessie DeZiel (2/11, 3/11)
Janelle Giblin (2/4, 2/11, 3/11)
Emily Wong (1/21, 2/25)
2014Jessie DeZiel (2/24)
Emily Wong (1/13, 2/10, 3/3, 3/10, 3/17)
2015 Hollie Blanske (1/19)
Jessie DeZiel (3/9)
2016 Jennie Laeng (1/11)
Hollie Blanske (1/25)

NEBRASKA'S ALL-TIME TEAM RECORDS

Husker High Scores

Event	Score	.Meet/Opponent	Date
		.vs. Iowa State	
Home	198.300	.vs. Iowa State	3/23/03
Away	197.800	.at Big Ten Championships	3/23/13
Vault	49.750	.vs. Penn State	1/17/15
Bars	49.725	.at Big 12 Championships	3/24/01
Beam	.49.675	Masters Classic	2/23/02
Floor	.49.650	.at Big 12 Championships	3/29/03

Top 10 All-Time Team Scores

- 1.
 198.300
 vs. Iowa State (3/23/03)

 2.
 198.025
 Masters Classic (2/23/03)

 3.
 198.000
 vs. Iowa State (3/14/04)

 4.
 197.800
 at Big Ten Championships (3/23/13)

 5.
 197.750
 vs. Missouri (1/31/04)

 6.
 197.675
 vs. Iowa (3/4/13)

 7.
 197.650
 at Big 12 Championships (3/24/01)

 8.
 197.600
 at Utah (3/9/12)

 9.
 197.525
 vs. Iowa State (3/12/01)
- 197.525at California (3/16/13)

Top 10 Home Scores

	Score	Meet/Opponent (Date)
1.	198.300	vs. Iowa State (3/23/03)
2.	198.025	Masters Classic (2/23/03)
3.	198.000	vs. Iowa State (3/14/04)
4.	197.750	vs. Missouri (1/31/04)
5.	197.675	vs. Iowa (3/4/13)
6.	197.525	vs. Iowa State (3/12/01)
7.	197.475	vs. Alabama (1/26/03)
8.	197.375	vs. Denver (1/13/12)
9.	197.350	vs. Utah State (3/6/16)
10.	. 197.325	vs. Florida (3/4/01)
	197.325	vs. lowa (2/7/15)

Top 10 Away Scores

	Score	Meet/Opponent (Date)
1.		at Big Ten Championships (3/23/13)
		at Big 12 Championships (3/24/01)
3.	197.600	at Utah (3/9/12)
4.	197.525	at California (3/16/13)
5.	197.500	at Big 12 Championships (3/29/03)
	197.500	at Michigan (3/14/03)
7.	197.425	at Penn State (3/1/03)
8.	197.225	at Penn State (2/8/14)
9.	197.125	at lowa (1/18/03)
10	. 197.100	at NCAA Semifinals (4/18/14)
	197.100	at Big Ten Championships (3/24/12)
	197.100	at Arizona State Invitational (3/16/01)

Top 10 Vault Scores

		-
	Score	Meet/Opponent (Date)
1.	49.750	vs. Penn State (1/17/15)
2.	49.725	at Big Ten Championships (3/23/13)
3.	49.700	vs. Oklahoma (2/1/03)
4.	49.675	vs. Iowa State (3/23/03)
5.	49.650	at California (3/16/13)
	49.650	at Morgantown Regional (4/6/13)
7.	49.600	at Missouri (1/31/04)
	49.600	at Rutgers (1/24/15)
9.	49.575	at Minnesota (3/18/12)



Nebraska scored a 49.750 on vault against Penn State in 2015, the top vault score in program history.

49.575	vs. Arizona State (3/6/11)
10.49.550	vs. Arkansas (3/8/14)
49.550	at NCAA Super Six Finals (4/25/03)

Top 10 Uneven Bars Scores

	Score	Meet/Opponent (Date)
1.	49.725	at Big 12 Championships (3/24/01)
2.	49.625	vs. Iowa (3/4/13)
3.	49.600	at Big 12 Championships (3/29/03)
	49.600	at West Virginia Invitational (2/10/01)
5.	49.575	at Penn State (3/1/03)
	49.575	vs. Florida (3/4/01)
7.	49.525	vs. Iowa State (3/23/03)
	49.525	vs. Iowa State (3/12/01)
9.	49.475	at Big Ten Championships (3/19/16)
	49.475	vs. Utah State (3/6/16)
	49.475	at Big Ten Championships (3/21/15)
	49.475	Masters Classic (2/23/03)
	49.475	at Region 3 Championships (4/1/00)

Top 10 Balance Beam Scores

	Score	Meet/Opponent (Date)
1.	49.675	Masters Classic (2/23/02)
2.	49.625	Masters Classic (2/23/03)
	49.625	at Big 12 Championships (3/24/01)
4.	49.550	vs. Iowa State (3/14/04)
	49.550	at Big 12 Championships (3/29/03)
6.	49.475	vs. Iowa State (3/23/03)
7.	49.450	at NCAA Semifinals (4/18/14)
	49.450	at Big 12 Championships (3/22/97)
9.	49.425	at West Regional Championships (4/12/03)
	49.425	at B1G Five (3/14/15)

Top 10 Floor Exercise Scores

	Score	Meet/Opponent (Date)
1.	49.650	at Big 12 Championships (3/29/03)
2.	49.625	vs. Iowa State (3/23/03)
3.	49.575	at Michigan (3/14/03)
	49.575	at Missouri (1/31/04)
5.	49.550	Masters Classic (2/23/03)
6.	49.525	vs. Iowa State (3/14/04)
	49.525	vs. Alabama (1/26/03)
	49.525	vs. Penn State (3/3/02)
9.	49.500	at Big Ten Championships (3/22/14)
	49.500	at NCAA Preliminaries (4/24/03)
	49.500	vs. Iowa State (3/10/02)
	49.500	vs. Penn State (3/16/97)

NEBRASKA'S ALL-TIME INDIVIDUAL RECORDS

Husker High Scores

Event	Score	Gymnast	Date
Vault	10.00	Ashley Lambert (twice)	2015
		9 other gymnasts (11 times)	
		Janelle Giblin	
	10.00	Bree Dority O'Callaghan	2001
		Richelle Simpson	
		Emily Wong	
		Richelle Simpson (four times).	
		Richelle Simpson	

Top 10 Individual Vault Scores

	Score	. Name	Meet/Opponent (Date)
1.	10.00	Ashley Lambert	at Rutgers Quad Meet (1/24/15)
	10.00	. Ashley Lambert	vs. Penn State (1/17/15)
	10.00	. Erin Davis	vs. Arizona State (3/6/11)
	10.00	. Erin Davisvs.	. Minnesota and Illinois (1/15/10)
	10.00	. Emily Parsons	at Hearts Invitational (2/17/07)
	10.00	. Richelle Simpson	at Missouri (1/28/05)
	10.00	. Gina Bruce	vs. Missouri (1/31/04)
	10.00	. Richelle Simpson	vs. Iowa State (3/23/03)
	10.00	. Tami Harris	vs. Oklahoma (2/1/03)
	10.00	. Jess Wertz	vs. Oklahoma (2/1/03)
	10.00	. Richelle Simpson	vs. Alabama (1/26/03)
	10.00	. A.J. Lamb	vs. Alabama (1/26/03)
	10.00	. Jess Wertz	at ASU Invitational (3/16/01)
	10.00	. Heather Brink at R	Region 3 Championships (4/1/00)
	10.00	. Heather Brink	vs. BYU (3/13/00)
	10.00	. Heather Brink	vs. Iowa State (2/15/00)
_			

Top 10 Individual Uneven Bars Scores

Score Name	Meet/Opponent (Date)
1. 10.00 Janelle Giblin	vs. Iowa (3/4/13)
10.00Bree Dority-O'Callagh	anat Big 12 Championships (3/24/01)
3. 9.975 Tami Harris	Masters Classic (2/24/01)
9.975 Heather Brinkat F	Region 3 Championships (4/1/00)
5. 9.95 Jennie Laeng at E	Big Ten Championships (3/21/15)
9.95 Emily Wongat	NCAA Seattle Regional (4/5/14)
	vs. Arkansas (3/8/14)
9.95 Emily Wong	vs. Minnesota (2/1/14)
9.95 Janelle Giblin	vs. Penn State (2/10/13)
9.95 Janelle Giblin	vs. Illinois (2/1/13)
9.95 Emily Wong	vs. Iowa (3/4/13)
9.95 Janelle Giblin	vs. Iowa State (3/16/12)
9.95 Vanessa Meloche	Masters Classic (2/26/06)
9.95 Libby Landgraf	at Minnesota (3/6/04)
9.95 Richelle Simpsona	t NCAA Super Six Finals (4/25/03)
	at Michigan (3/14/03)
9.95 Tami Harrisat	Big 12 Championships (3/29/03)
9.95 Julie Houkat	Big 12 Championships (3/29/03)
9.95 Alecia Ingramat	Big 12 Championships (3/24/01)
9.95 Alecia Ingram	vs. Iowa State (3/12/01)
9.95 Bree Dority-O'Callagh	anvs. Florida (3/4/01)
9.95 Bree Dority-O'Callagh	anat West Virginia Invite (2/10/01)
	vs. Penn State (3/14/99)
9.95 Heather Brink	Big 12 Championships (3/21/98)
9.95 Misty Oxford	at Penn State (3/14/98)
9.95 Shelly Bartlett	vs. Penn State (3/16/97)
	vs. Iowa State (3/1/97)
9.95 Crystal Savage	vs. Washington (3/25/89)

Top 10 Individual Balance Beam Scores
Score Name
1. 10.00 Richelle Simpson vs. Oklahoma (2/1/03)
2. 9.975 Emily Parsons vs. Kentucky (3/23/07)
9.975 Jamie Saasvs. Missouri (1/31/04)
9.975 Richelle Simpson at Big 12 Championships (3/29/03)
9.975 Richelle Simpsonvs. Iowa State (3/23/03)
9.975 Richelle Simpson Masters Classic (2/23/03)
9.975 Richelle SimpsonMasters Classic (2/23/02)
8. 9.95 Grace Williamsvs. Michigan (1/29/16)
9.95 Emily Wongat NCAA Super Six (4/19/14)
9.95 Emily Wong at Big Ten Championships (3/22/14)
9.95 Jennifer Lauer vs. Michigan (1/12/13)
9.95 Tricia Woovs. Iowa Štate (3/8/09)
9.95 Emily Parsonsat Big 12 Championships (3/31/07)
9.95 Emily Parsons vs. Utah (3/4/07)
9.95 Emily Parsonsat Missouri (1/26/07)
9.95 Kristi Espositovs. Iowa State (3/13/05)
9.95 Tami Harrisvs. Iowa State (3/14/04)
9.95 Jamie Saasat Denver (2/21/04)
9.95 Richelle Simpsonvs. Missouri (1/31/04)
9.95 Richelle Simpson at West Regional Championships (4/12/03)
9.95 Jamie Saas vs. Iowa State (3/23/03)
9.95 A.J. Lamb Masters Classic (2/23/03)
9.95 Jen FrenchMasters Classic (2/23/03)
9.95 Richelle Simpson Big 12 Championships (3/23/02)
9.95 Laura GossMasters Classic (2/23/02)
9.95 A.J. Lamb
9.95 Bree Dority O'Callaghan at Big 12 Championships (3/24/01)
9.95 A.J. Lambat Big 12 Championships (3/24/01)
9.95 Laurie McLaughlinMasters Classic (2/28/99)

Top 10 Individual Floor Exercise Scores

	Score	. Name	Meet/Opponer	nt (Date)
1.	10.00	. Emily Wong at Bi	g Ten Championships	(3/22/14)
	10.00	. Richelle Simpson	at Arkansas Quad	(3/19/05)
	10.00	. Richelle Simpsonat B	Big 12 Championships	(3/29/03)
	10.00	. Richelle Simpson	at Michigan	(3/14/03)
	10.00	. Richelle Simpson	vs. Oklahoma	(2/1/03)
6.	9.975	. Emily Wong at Bi	g Ten Championships	(3/23/13)
	9.975	. Emily Parsons	vs. Denver	(2/23/08)
		. A.J. Lamb		
	9.975	. Richelle Simpson	Masters Classic	(2/23/02)
	9.975	. A.J. Lamb	vs. Alabama	(1/26/03)

Top 10 Individual All-Around Scores

ScoreName	
39.825 Richelle Simpson	vs. Iowa State (3/23/03)
39.800 Richelle Simpson	NCAA Super Six Finals (4/25/03)
39.800 Richelle Simpson	at Big 12 Championships (3/29/03)
39.800 Richelle Simpson	Masters Classic (2/23/03)
39.750 Tami Harris	vs. Iowa State (3/14/04)
39.750 A.J. Lamb	vs. Alabama (1/26/03)
39.725 Emily Wong a	t Big Ten Championships (3/23/13)
	vs. Michigan (1/11/04)
	vs. Iowa State (3/23/03)
	at Michigan (3/14/03)
39.700 Richelle Simpson	at Penn State (3/1/03)
39.700 Heather Brink a	t Region 3 Championships (4/1/00)
	 39.825 Richelle Simpson 39.800 Richelle Simpson 39.800 Richelle Simpson 39.800 Richelle Simpson 39.750 Tami Harris 39.750 A.J. Lamb 39.700 Richelle Simpson

BOB DEVANEY SPORTS CENTER TEAM RECORDS

Team Records

Event	Score	School	Meet/Opponent (Date)
Team	198.300.	Nebraska	vs. Iowa State (3/23/03)
Vault	49.700	Nebraska	vs. Oklahoma (2/1/03)
Bars	49.625	Nebraska	vs. Iowa (3/4/13)
Beam	49.675	Nebraska	Masters Classic (2/23/02)
Floor	49.625	Nebraska	vs. Iowa State (3/14/04)
	49.625	Nebraska	vs. Iowa State (3/23/03)

Top 10 Team Scores

	Score SchoolMeet/Opponent	Date
1.	198.300Nebraska vs. Iowa State	
2.	198.025Nebraska Masters Classic	
3.	198.000Nebraska vs. Iowa State	
	198.000lowa State vs. Nebraska	
5.	197.825Georgia NCAA Super Six Finals	
	197.825UCLA NCAA Super Six Finals	4/25/03
7.	197.675Nebraska vs. Iowa	
8.	197.575Nebraska vs. Iowa State	
	197.575Alabama NCAA Super Six Finals	
10.	197.475Nebraska vs. Alabama	1/26/03

Top 10 Vault Scores

	Score School Meet/Opponent	Date
1.	49.750Nebraska vs. Penn State	1/17/15
2.	49.700Nebraska vs. Oklahoma	2/1/03
3.	49.675Nebraska vs. Iowa State	
4.	49.625Georgia NCAA Super Six Finals	
5.	49.550Nebraska vs. Arkansas	
	49.550lowa State vs. Nebraska	
	49.550Nebraska NCAA Super Six Finals	
8.	49.575UCLA Masters Classic	
9.	49.525Nebraska vs. Alabama	
	49.525Utah NCAA Super Six Finals	

Top 10 Uneven Bars Scores

	Score School	Meet/Opponent .	Date
1.	49.625Nebraska	. vs. lowa	
2.	49.575Nebraska	. vs. Florida	

	49.525Nebraska vs. Iowa State	
5.	49.475Nebraska Big Ten Championships	
	49.475Nebraska vs. Utah State	
	49.475Nebraska Masters Classic	2/23/03
6.	49.450Nebraska vs. Michigan State	
	49.450Nebraska vs. Iowa State	
	49.450Nebraska vs. Ohio State	2/15/04
	49.450Nebraska vs. Iowa State	
	49.450UCLA NCAA Super Six Finals	

Top 10 Balance Beam Scores

	Score SchoolMeet/Opponent	Date
1.	49.675Nebraska Masters Classic	2/23/02
2.	49.625Nebraska Masters Classic	2/23/03
3.	49.550Georgia NCAA Preliminaries	4/16/09
	49.550Nebraska vs. Iowa State	3/14/04
5.	49.525UCLA NCAA Super Six Finals	4/25/03
6.	49.500lowa State vs. Nebraska	3/14/04
	49.500lowa State vs. Nebraska	3/23/03
8.	49.475Michigan vs. Nebraska	1/11/04
	49.475Nebraska vs. Iowa State	3/23/03
10.	49.425Alabama vs. Nebraska	1/26/03

Top 10 Floor Exercise Scores

	Score SchoolMeet/Opponent	Date
1.	49.625lowa State vs. Nebraska	
	49.625Nebraska vs. Iowa State	
3.	49.575Georgia NCAA Super Six Finals	
4.	49.550Michigan vs. Nebraska	
	49.550Nebraska Masters Classic	
5.	49.525Nebraska vs. Iowa State	
	49.525Nebraska vs. Alabama	
	49.525Nebraska vs. Penn State	
8.	49.500Alabama NCAA Super Six Finals	
	49.500UCLA NCAA Super Six Finals	
	49.500Nebraska NCAA Preliminaries	
	49.500Oklahoma Big 12 Championships	
	49.500Nebraska vs. Iowa State	
	49.500Nebraska vs. Penn State	



BOB DEVANEY SPORTS CENTER INDIVIDUAL RECORDS

nc	livio	dua	l Re	eco	rd	S

Event	Score	Gymnast, School (Date)
		Ashley Lambert, Nebraska (1/17/15)
		Courtney Kupets, Georgia (4/17/09)
		Janelle Giblin, Nebraska (3/4/13)
		Courtney Kupets, Georgia (4/16/09)
		Richelle Simpson, Nebraska (2/1/03)
		Richelle Simpson, Nebraska (2/1/03)
All-Around		Courtney Kupets Georgia (1/17/09)

Top 10 Individual Vault Scores

	Score Name (School)	Meet/Opponent (Date)
1.	10.00Ashley Lambert (Nebraska)	vs. Penn State (1/17/15)
	10.00Erin Davis (Nebraska)	vs. Arizona State (3/6/11)
	10.00Erin Davis (Nebraska)	vs. Minnesota and Illinois (1/15/10)
	10.00 Courtney Kupets (Georgia)	NCAA Super Six Finals (4/17/09)
	10.00Vanessa Zamarripa (UCLA)	Masters Classic (2/22/09)
	10.00Janet Anson (Iowa State)	vs. Nebraska (3/14/04)
	10.00Ashley Miles (Alabama)	NCAA Preliminaries (4/24/03)
	10.00Richelle Simpson (Nebraska)	vs. Iowa State (3/23/03)
	10.00Tami Harris (Nebraska)	vs. Oklahoma (2/1/03)
	10.00Jess Wertz (Nebraska)	vs. Oklahoma (2/1/03)
	10.00A.J. Lamb (Nebraska)	vs. Alabama (1/26/03)
	10.00Richelle Simpson (Nebraska)	vs. Alabama (1/26/03)
	10.00Heather Brink (Nebraska)	vs. BYU (3/13/00)
	10.00Heather Brink (Nebraska)	vs. Iowa State (2/15/00)

Top 10 Individual Uneven Bars Scores

	Score Name (School)	
1.	10.00Janelle Giblin (Nebraska)	vs. Iowa (3/4/13)
	10.00 Courtney Kupets (Georgia)	NCAA Super Six Finals (4/17/09)
3.	9.95 Brianna Brown (Michigan)	
	9.95Kiera Brown (Penn State)	Big Ten Championships (3/19/16)
	9.95Jessie DeZiel (Nebraska)	
	9.95Emily Wong (Nebraska)	vs. Arkansas (3/8/14)
	9.95Emily Wong (Nebraska)	vs. Minnesota (2/1/14)
	9.95Emily Wong (Nebraska)	vs. Iowa (3/4/13)
	9.95Janelle Giblin (Nebraska)	vs. Penn State (2/10/13)
	9.95Janelle Giblin (Nebraska)	
	9.95Emily Wong (Nebraska)	vs. Michigan State (1/20/13)
	9.95Janelle Giblin (Nebraska)	
	9.95Courtney Kupets (Georgia)	NCAA Preliminaries (4/16/09)
	9.95Courtney Kupets (Georgia)	NCAA Event Finals (4/18/09)
	9.95Vanessa Meloche (Nebraska) .	Masters Classic (2/26/06)
	9.95Ashley Kelly (Arizona State)	Masters Classic (2/29/04)
	9.95Richelle Simpson (Nebraska)	NCAA Super Six Finals (4/25/03)
	9.95Jamie Dantzscher (UCLA)	NCAA Preliminaries (4/24/03)
	9.95Julie Houk (Nebraska)	
	9.95Carly Dockendorf (Washingtor	n)Masters Classic (2/23/03)
	9.95Tami Harris (Nebraska)	
	9.95Julie Houk (Nebraska)	Masters Classic (2/23/03)
	9.95Julie Houk (Nebraska)	
	9.95Alecia Ingram (Nebraska)	vs. Iowa State (3/12/01)
	9.95Julie Houk (Nebraska)	vs. Florida (3/4/01)
	9.95Bree Dority-O'Callaghan (Neb	
	9.95Julie Houk (Nebraska)	
	9.95Julie Houk (Nebraska)	
	9.95Julie Houk (Nebraska)	· · · · · · · · · · · · · · · · · · ·
	9.95Heather Brink (Nebraska)	
	9.95Nikki Smith (Penn State)	
	9.95Heather Brink (Nebraska)	
	9.95Shelly Bartlett (Nebraska)	
	9.95Shelly Bartlett (Nebraska)	
	9.95Bridget Sandman (Arizona Sta	
	9.95Sandy Woosley (Utah)	
	9.95Crystal Savage (Nebraska)	vs. Washington (3/25/89)
-		

Top 10 Individual Balance Beam Scores

	Score Name (School)	Meet/Opponent (Date)
1.	10.00Courtney Kupets (Georgia)	NCAA Preliminaries (4/16/09)
	10.00Richelle Simpson (Nebraska)	vs. Oklahoma (2/1/03)
3.	9.9875Courtney Kupets (Georgia)	NCAA Event Finals (4/18/09)
4.	9.975 Emily Parsons (Nebraska)	vs. Kentucky (3/23/07)

9.975Jamie Saas (Nebraska)	vs. Missouri (1/31/04)
9.975Richelle Simpson (Nebraska)	vs. Iowa State (3/23/03)
9.975Richelle Simpson (Nebraska)	Masters Classic (2/23/03)
9.975Richelle Simpson (Nebraska)	Masters Classic (2/23/02)
9.975Hilary Thompson (Florida)	vs. Nebraska (3/4/01)
9.975Suzanne Metz (Utah)	Midwest Regional (4/8/95)
	-

Top 10 Individual Floor Exercise Scores

Top 10 Individual Floor Exerc	ise Scores
Score Name (School)	Meet/Opponent (Date)
1. 10.00Richelle Simpson (Nebraska)	
2. 9.975Nicole Artz (Michigan)	Big Ten Championships (3/19/16)
9.975Nicole Artz (Michigan)	vs. Nebraska (1/29/16)
9.975Emily Parsons (Nebraska)	vs. Denver (2/23/08)
9.975Jamie Dantzscher (UCLA)	
9.975A.J. Lamb (Nebraska)	vs. Alabama (1/26/03)
9.975Richelle Simpson (Nebraska)	Masters Classic (2/23/02)
9.975Hilary Thompson (Florida)	vs. Nebraska (3/4/01)
9. 9.963Richelle Simpson (Nebraska)	NCAA Event Finals (4/26/03)
10. 9.95Elena Lagoski (Michigan State).	Big Ten Championships (3/19/16)
9.95 Lindsay Mable (Minnesota)	
9.95Hollie Blanske (Nebraska)	vs. Utah State (3/6/16)
9.95Hollie Blanske (Nebraska)	
9.95Olivia Karas (Michigan)	
9.95Hollie Blanske (Nebraska)	
9.95Hollie Blanske (Nebraska)	
9.95Hollie Blanske (Nebraska)	
9.95Emily Wong (Nebraska)	
9.95Emily Wong (Nebraska)	
9.95Courtney Kupets (Georgia)	
9.95Ashley Clare-Kearney (LSU)	
9.95Courtney Kupets (Georgia)	
9.95Corey Hartung (Florida)	
9.95 Morgan Dennis (Alabama)	
9.95Courtney Kupets (Georgia)	
9.95Emily Parsons (Nebraska)	
9.95Emily Parsons (Nebraska)	vs. Michigan (1/13/06)
9.95Emily Parsons (Nebraska)	
9.95Richelle Simpson (Nebraska)	
9.95Richelle Simpson (Nebraska)	
9.95Jamie Dantzscher (UCLA)	NCAA Preliminaries (4/24/03)
9.95Richelle Simpson (Nebraska)	
9.95A.J. Lamb (Nebraska) 9.95Richelle Simpson (Nebraska)	
9.95A.J. Lamb (Nebraska)	
9.95Richelle Simpson (Nebraska)	Masters Classic (2/23/03)
9.95Richelle Simpson (Nebraska) 9.95Richelle Simpson (Nebraska)	(1/24/02)
9.95Richelle Simpson (Nebraska) 9.95Richelle Simpson (Nebraska)	VS. Aldodina (1/20/03)
9.95Kasie Tamayo (Oklahoma)	
9.95Sissy Huey (lowa State)	
9.95A.J. Lamb (Nebraska)	
9.95A.J. Lamb (Nebraska)	
9.95Stephanie Sweitzer (Iowa State)	
9.95Amy Ringo (Nebraska)	
9.95Misty Oxford (Nebraska)	vs Penn State (3/16/97)
9.95Ellen Casey (Penn State)	
9.95Kim DeHaan (Nebraska)	
9.95Kim DeHaan (Nebraska)	

Top 10 Individual All-Around Scores

	Score Name (School) Meet/Opponent (Date)
1.	39.900 Courtney Kupets (Georgia) NCAA Super Six Finals (4/17/09)
2.	39.825Richelle Simpson (Nebraska)vs. Iowa State (3/23/03)
3.	39.800 Courtney Kupets (Georgia)NCAA Preliminaries (4/16/09)
	39.800 Richelle Simpson (Nebraska)NCAA Super Six Finals (4/25/03)
	39.800Richelle Simpson (Nebraska) Masters Classic (2/23/03)
6.	39.750 Tami Harris (Nebraska) vs. Iowa State (3/14/04)
	39.750A.J. Lamb (Nebraska) vs. Oklahoma (1/26/03)
8.	39.725Erin Dethloff (Iowa State)vs. Nebraska (3/14/04)
	39.725Jamie Dantzscher (UCLA)NCAA Super Six Finals (4/25/03)
10.	. 39.700Janet Anson (Iowa State)vs. Nebraska (3/14/04)
	39.700Richelle Simpson (Nebraska)vs. Michigan (1/11/04)
	39.700A.J. Lamb (Nebraska)vs. Iowa State (3/23/03)

MASTERS CLASSIC RECORDS

Team Records

Event	Score	School	Year
Team	.198.025	.Nebraska	2003
Vault	.49.575	.UCLA	2009
Bars	.49.475	.Nebraska	2003
Beam	.49.675	.Nebraska	2002
Floor	.49.550	.Nebraska	2003
Individual	Records		

Individual	Records	
	~	

Event	. Score	Gymnast	Yeaı
Vault	10.00	Vanessa Zamarripa (UCLA)	2009
		Tami Harris (Nebraska)	
Beam	9.975	Richelle Simpson (Nebraska)	2003
		Richelle Simpson (Nebraska)	
		Richelle Simpson (Nebraska)	

Top Five Team Scores

	Score School	Year
1.	198.025Nebraska	. 2003
2.	197.375Nebraska	. 2001
3.	197.150Nebraska	. 2002
4.	197.100Nebraska	. 2015
5.	197.050Nebraska	. 2013

Top Five Vault Scores

	Score School	Year
1.	49.575 UCLA	
2.	49.450 Nebraska	2012
3.	49.400 Nebraska	2009
	49.400 Nebraska	2011
5.	49.375 Nebraska	2003

Top Five Uneven Bars Scores

	Score School	Year
1.	49.475 Nebraska	. 2003
2.	49.450 Nebraska	. 2001
3.	49.425 Nebraska	. 2015
4	49.350 Nebraska	2014

	49.350	Nebra	ska.		 	200	0
_				_	_		

Top Five Balance Beam Scores

	Score School	Year
1.	49.675 Nebraska	2002
2.	49.625 Nebraska	2003
3.	49.325 Nebraska	2016
4.	49.275 Nebraska	2001
5.	49.175 Illinois	2015
	49.175 Nebraska	2013

Top Five Floor Exercise Scores

	Score	. School	Year
1	49 550	Nobraska	2003

Ι.	49.550	INEDraska	2003
2.	49.425	Nebraska	2001

3.	49.400	. Nebraska	. 2005
1	10 275	Nabraaka	2012

4. 49.375... Nebraska..... 2013 49.375... Nebraska...... 2012

Top 10 Individual Vault Scores

- Score ... Gymnast (School)Year
- 1. 10.00.... Vanessa Zamarripa (UCLA) 2009 2. 9.975....Jessie DeZiel (Nebraska) 2014 9.975.... Richelle Simpson (Nebraska) 2005 9.975.... Richelle Simpson (Nebraska)..... 2003 5. 9.95.....Jessie DeZiel (Nebraska) 2015 9.95..... Erin Davis (Nebraska) 2011 9.95..... Tricia Woo (Nebraska) 2009
- 9.95..... Elyse Hopfner-Hibbs (UCLA).... 2009
- 9.925....Janelle Giblin (Nebraska) 2012 9. 9.925....Jessie DeZiel (Nebraska) 2012
- 9.925....Kylie Stone (Nebraska) 2009

9.925.... Emily Parsons (Nebraska) 2007 9.925.... Emily Parsons (Nebraska) 2005 9.925.... Tami Harris (Nebraska) 2004 9.925Kelly McDonald (Washington)....2003 9.925..... TeShawne Jackson (West Virginia)...2002

Top 10 Individual Uneven Bars Scores

Score ...Gymnast (School)Year

9.975.... Tami Harris (Nebraska)...... 2001 1. 9.95..... Hollie Blanske (Nebraska)...... 2015 2 9.95.....Jessie DeZiel (Nebraska)....... 2015 9.95......Giana O'Connor (Illinois)....... 2015 9.95..... Vanessa Meloche (Nebraska).....2006 9.95.....Ashley Kelly (Arizona State)..... 2004 9.95...... Tami Harris (Nebraska) 2003 9.95.....Julie Houk (Nebraska) 2003 9.95 Carly Dockendorf (Washington)... 2003 9.95.....Julie Houk (Nebraska) 2002 9.95.....Julie Houk (Nebraska) 2000 9.95Bridget Sandman (Arizona State)... 1997

Top 10 Individual Balance Beam Scores

Score ... Gymnast (School)Year 9.975.... Richelle Simpson (Nebraska)..... 2003 9.975.... Richelle Simpson (Nebraska).....2002 3 9.95.....Jen French (Nebraska) 2003 9.95..... Stacy Wong (Washington)...... 2003 9.95..... Laura Goss (Nebraska) 2002 9.95.....A.J. Lamb (Nebraska)...... 2002 9.95..... Laurie McLaughlin (Nebraska)... 1999 9.925.... Erinn Dooley (Florida)...... 2004

Top 10 Individual Floor Exercise Scores

10	op 10 individual Floor Exercise Scores
	Score Gymnast (School)Year
1.	9.975Richelle Simpson (Nebraska) 2002
	9.95Hollie Blanske (Nebraska) 2015
	9.95 Emily Parsons (Nebraska) 2007
	9.95Richelle Simpson (Nebraska) 2005
	9.95A.J. Lamb (Nebraska)
	9.95Richelle Simpson (Nebraska) 2003
7.	9.925 Emily Wong (Nebraska)
	9.925 Emily Wong (Nebraska)
	9.925 Emily Wong (Nebraska)
	9.925Lora Evenstad (Nebraska) 2011
	9.925 Emily Parsons (Nebraska) 2005
	9.925A.J. Lamb (Nebraska)
	9.925Bree Dority-O'Callaghan (Nebraska) 2001
	9.925Jess Wertz (Nebraska)
	9.925 Heather Brink (Nebraska) 2000



2	2. 39.625Giana O'Connor (Illinois)	
	39.625 Richelle Simpson (Nebraska	
4	. 39.600 Emily Wong (Nebraska)	2013
	39.600 A.J. Lamb (Nebraska)	2003
6	. 39.575 Heather Brink (Nebraska)	2000
7	. 39.550 Jessie DeZiel (Nebraska)	2015
	39.550 Tami Harris (Nebraska)	
	39.550Ashley Kelly (Arizona State)	2004
1	0. 39.525. Jessie DeZiel (Nebraska)	
	39.525 Richelle Simpson (Nebraska)	
_		
	Masters Classic Team Cham	ipions
Y	/earTeam	Score
1	989 Nebraska 990 Nebraska	192.100
1	990 Nebraska	190.050
	991 Alabama	
1	992 Arizona	192.050
1	993 Michigan State	190.750
	994 No Masters Classic held	
1	995 Nebraska	192.050
	996 Nebraska	
	997 Nebraska	
	998 Nebraska	
	999 Nebraska	
	2000 Nebraska	
	2001 Nebraska	
	2002 Nebraska	
2	2003 Nebraska	198.025
2	2004 Nebraska	196.525
	2005 Nebraska	
	2006 Nebraska	
	2007 Nebraska	
2	2008 No Masters Classic held	
2	2009 Nebraska	196.225
	2010 Nebraska	
2	2011 Nebraska	196.500
	2012 Nebraska	
2	2013 Nebraska	197.050
2	2014 Nebraska	196.850
	2015 Nebraska	
2	2016 Nebraska	196.400

Top 10 All-Around Scores

Score ... Gymnast (School)Year 1. 39.800.. Richelle Simpson (Nebraska).... 2003

NEBRASKA'S CONFERENCE CHAMPIONSHIP RECORDS

Team Records

Event	Score	. Site	Year
Team	197.800	Nebraska	
Vault	49.725	Nebraska	
Bars	49.725	Oklahoma	
Beam	49.625	Oklahoma	
Floor	49.650	Missouri	
Individual	Records		
Event	Score	Namo	Voor
		. Name	
Vault	9.975	. Name Hollie Blanske Heather Brink	
Vault	9.975 9.975	Hollie Blanske Heather Brink	2016 2000
Vault Bars	9.975 9.975 10.00	Hollie Blanske	2016 2000 2001
Vault Bars Beam	9.975 9.975 10.00 9.975	Hollie Blanske Heather Brink Bree Dority-O'Callaghan	2016 2000 2001 2003
Vault Bars Beam Floor	9.975 9.975 10.00 9.975 10.00 10.00	Hollie Blanske Heather Brink Bree Dority-O'Callaghan Richelle Simpson	2016 2000 2001 2003 2014

Top Five Team Scores

	Score	Year
1.	197.800	2013
2.	197.650	2001
3.	197.500	2003
4.	197.100	2012
5.	196.950	2014

Top Five Vault Scores

	Score	Year
1.	49.725	2013
2.	49.475	2012
3.	49.40	2010
4.	49.375	1997
5.	49.325	2015
	49.325	2014
	49.325	2007
	49.325	2005

Top Five Uneven Bars Scores

	Score	Year
1.	49.725	2001
2.	49.600	2003
3.	49.475	2016
	49.475	2015

5. 49.425......2012

op Five Balance	Beam Scores
Score	Year
10 (05	0004

1.	49.625	2001
2.	49.550	2003

- 5. 49.225......2013

Top Five Floor Exercise Scores

	Score	Year
1.	49.650	
2.	49.500	
3.	49.475	
	49.475	
5.	49.425	

Top 10 Vault Scores

Score Gymnast	Year
9.975 Hollie Blanske	
9.975 Heather Brink	
9.95 Hollie Blanske	2013
9.95 Jessie DeZiel	2013
9.95 Janelle Giblin	2013
9.95 Brittany Skinner	2013
9.95 Emily Parsons	2007
9.95 Heather Brink	1998
9.925 Jessie DeZiel	2014
9.925 Emily Wong	2013
9.925 Erin Davis	2011
9.925 Emily Parsons	2008
9.925 Courtney Brown	1999
	ScoreGymnast9.975Hollie Blanske9.975Heather Brink9.95Hollie Blanske9.95Janelle Giblin9.95Brittany Skinner9.95Emily Parsons9.95Heather Brink9.95Jessie DeZiel9.95Emily Parsons9.95Jessie DeZiel9.95Emily Wong9.925Emily Wong9.925Emily Wong9.925Emily Parsons

Top 10 Uneven Bars Scores

Score	. Gy	mna	st.		• • • •	 Year
	-	-		~ . ~		

9.925 Julie Houk	.2001
9.925 Julie Houk	.2000
9.925 Nicole Wilkinson	. 1998
9.925 Shelly Bartlet	. 1997
9.925 Heather Brink	. 1997

Top 10 Balance Beam Scores


	Score Gymnast	Year
1.	9.975 Richelle Simpson	.2003
2.	9.95 Emily Wong	.2014
	9.95 Emily Parsons	.2007
	9.95 Richelle Simpson	.2002
	9.95 Bree Dority-O'Callaghan	.2001
	9.95 A.J. Lamb	.2001
7.	9.925 Grace Williams	.2016
	9.925 Jamie Saas	.2003
	9.925 Jen French	.2001
	9.925 Courtney Brown	. 1999
	9.925 Shelly Bartlet	. 1997

Top 10 Floor Exercise Scores

	Score Gymnast	Year
1.	10.00 Emily Wong	.2014
	10.00 Richelle Simpson	.2003
3.	9.975 Emily Wong	.2013
4.	9.95 Hollie Blanske	.2014
	9.95 Jessie DeZiel	.2013
	9.95 A.J. Lamb	.2003
	9.95 Richelle Simpson	.2002
	9.95 Heather Brink	.2000
	9.95 Kim DeHaan	.1995
10.	9.925 Jessie DeZiel	.2014
	9.925 Richelle Simpson	.2005
	9.925 Heather Brink	.1999

Top 10 All-Around Scores

	Score Gymnast	Year
1.	39.800 Richelle Simpson	
2.	39.725 Emily Wong	2013
3.	39.650 Emily Parsons	2007
4.	39.625 Jessie DeZiel	2013
5.	39.600 Hollie Blanske	2014
	39.600 Emily Wong	2012
7.	39.575 Richelle Simpson	2002
	39.575 Heather Brink	
	39.575 Shelly Bartlett	1997
10	39.525 Richelle Simpson	



Hollie Blanske tied a Nebraska conference championship record with a 9.975 on vault at the 2016 Big Ten Championships in Lincoln.

NEBRASKA'S NCAA POSTSEASON RECORDS

Team Records

Event	Score	
Team	197.325	NCAA Preliminaries (4/24/03)
Vault		at NCAA Morgantown Regional (4/6/13)
Bars	49.475	at NCAA Region 3 Championships (4/1/00)
Beam	49.425a	t NCAA West Regional Championships (4/12/03)
Floor	49.500	NCAA Preliminaries (4/24/03)

Individual Records

Event	Score	Gymnast, Meet, Year
All-Around		Super Six Finals, 2003
Vault	. 10.00 Heather Brink, at Region	3 Championships, 2000
Bars	. 9.975 Heather Brink, at Region	3 Championships, 2000
Beam	9.95Richelle Simpson, a	at West Regional, 2003
Floor	9.963Richelle Simpson, NC	CAA Event Finals, 2003

Top 10 Individual Vault Scores

Score ... Gymnast Meet (Date) 1. 10.00.... Heather Brink at Region 3 Championships (4/1/00) 2. 9.975.... Richelle Simpson..... NCAA Super Six Finals (4/25/03) 3. 9.95..... Jessie DeZiel.....at NCAA Ames Regional (4/4/15) 9.95 Jessie DeZiel ... at NCAA West Regional Championships (4/5/14) 9.95 Emily Wong.... at NCAA Morgantown Regional (4/6/13) 9.95 Brittany Skinner....at NCAA Morgantown Regional (4/6/13) 9.95...... Jessie DeZiel....at NCAA Morgantown Regional (4/6/13) 9.95 Erin Davis at NCAA Preliminary Session II (4/15/11) 9.95 Jamie Schleppenbach at NCAA Super Six Finals (4/16/11) 9.95 Emily Parsons at NCAA Preliminaries (4/26/07) 9.95 Emily Parsons ... at Southeast Regional Championships (4/8/06) 9.95..... A.J. Lamb..... NCAA Super Six Finals (4/25/03) 9.95..... Gina Bruce NCAA Preliminaries (4/24/03) 9.95 Heather Brink at NCAA Event Finals (4/15/00) 9.95 Heather Brinkat NCAA Super Six Finals (4/14/00) 9.95..... Heather Brinkat NCAA Super Six Finals (4/23/99) 9.95..... Heather Brink Region 3 Championships (4/10/99)

Top 10 Individual Uneven Bars Scores

- Score ... Gymnast Meet (Date)
- 9.975.... Heather Brink at Region 3 Championships (4/1/00)
 9.95..... Emily Wong... at NCAA West Regional Championships (4/5/14)
 9.95..... Richelle Simpson.... NCAA Super Six Finals (4/25/03)
 9.95..... Julie Houk at Region 3 Championships (4/1/00)
- 9.925 Jessie DeZiel ...at NCAA West Regional Championships (4/5/14)
 9.925 Libby Landgraf at NCAA Preliminaries (4/15/04)
 9.925 Heather Brinkat NCAA Event Finals (4/15/00)
 9.925 Julie Houkat NCAA Super Six Finals (4/14/00)
 9.925 Heather Brinkat NCAA Super Six Finals (4/14/00)
 9.925 Heather Brink at NCAA Super Six Finals (4/14/00)
 - 9.925.... Kim DeHaan.....at Midwest Regional (4/13/96) 9.925.... Shelly Bartlett.....at NCAA Super Six Finals (4/18/97)

Top 10 Individual Balance Beam Scores

Score ... Gymnast Meet (Date)

- 1. 9.95...... Emily Wong......at NCAA Super Six Finals (4/19/14) 9.95...... Richelle Simpson... at West Regional Championships (4/12/03)
- 3. 9.925.... Richelle Simpson......NCAA Super Six Finals (4/25/03)
- 9.925.... Richelle Simpson...... NCAA Preliminaries (4/24/03)
- 5. 9.9125.. Kristi Espositoat NCAA Event Finals (4/23/05)
- 6. 9.90......Grace Williams.... at NCAA Iowa City Regional (4/2/16)
- 9.90...... Hollie Blanskeat NCAA Super Six Finals (4/19/14) 9.90...... Jennie Laengat NCAA Super Six Finals (4/19/14)

 9.90 Emily Wong
 9.90 Emily Parsonsat NCAA Super Six Finals (4/22/05) 9.90 Richelle Simpson South Central Regional Championships (4/9/05) 9.90 Kristi Esposito at NCAA Preliminaries (4/15/04) 9.90 A.J. Lamb NCAA Super Six Finals (4/25/03)
9.90 A.J. Lambat West Regional Championships (4/12/03) 9.90Nicole Wilkinson Region 3 Championships (4/10/99)

Top 10 Individual Floor Exercise Scores

Score ... Gymnast Meet (Date)

1. 9.963.... Richelle Simpson...... NCAA Event Finals (4/26/03) 2. 9.95..... Emily Parsons at NCAA Preliminaries (4/20/06) 9.95 Emily Parsonsat NCAA Super Six Finals (4/22/05) 9.95 Emily Parsons ... South Central Regional Championships (4/9/05) 9.95..... Richelle Simpson..... NCAA Super Six Finals (4/25/03) 9.95..... Richelle Simpson...... NCAA Preliminaries (4/24/03) 9.95..... Heather Brink at NCAA Preliminaries (4/13/00) 8. 9.925 Hollie Blanskeat NCAA Semifinals (4/17/15) 9.925.... Hollie Blanskeat NCAA Ames Regional (4/4/15) 9.925 Emily Parsons ... at West Regional Championships (4/14/07) 9.925 Emily Parsonsat NCAA Super Six Finals (4/21/06) 9.925.... Kylie Stoneat NCAA Super Six Finals (4/21/06) 9.925.... Emily Parsons.....at NCAA Event Finals (4/23/05) 9.925 Emily Parsons at NCAA Preliminaries (4/21/05) 9.925.... A.J. Lamb......NCAA Super Six Finals (4/25/03) 9.925.... A.J. Lamb......NCAA Preliminaries (4/24/03) 9.925 Tami Harris ... at South Central Regional Championships (4/7/01) 9.925.... Misty Oxford Region 3 Championships (4/10/99) 9.925 Shelly Bartlett... at Midwest Regional Championships (4/13/96)

Top 10 Individual All-Around Scores

- Score ... Gymnast Meet (Date)
- 1. 39.800.. Richelle Simpson..... NCAA Super Six Finals (4/25/03)
- 39.700.. Heather Brink at Region 3 Championships (4/1/00)
 39.675.. Richelle Simpson...... NCAA Preliminaries (4/24/03)
- 39.675.. A.J. Lamb...... NCAA Super Six Finals (4/25/03)
- 39.625.. Emily Wong...at NCAA West Regional Championships (4/5/14) 39.625.. Heather Brinkat NCAA Super Six Finals (4/14/00)
- 39.602. Heather Brinkat NCAA Super Six Finals (4/14/00)
 39.600. Heather Brinkat NCAA Preliminaries (4/13/00)
- 39.500... Heather Blinkat NCAA Preliminaries (4/15/00)
 39.575... Richelle Simpson... at West Regional Championships (4/12/03)
- 9. 39.550.. Emily Parsonsat NCAA Super Six Finals (4/22/05)
- 39.525... Emily Parsons ... South Central Regional Championships (4/9/05) 39.525... A.J. Lamb.....at West Regional Championships (4/12/03)

NEBRASKA'S CLASS RECORDS

Freshman Records


Event Score Gymnast Meet/Opponent (Date)
Vault 9.975 Alecia Ingram vs. Iowa State (3/12/01)
Uneven Bars 9.975 Tami HarrisMasters Classic (2/27/00)
Balance Beam 9.925 Megan Schweihoferat B1G Five (3/12/16)
vs. Penn State (1/17/15)
9.925 Kristi Esposito vs. Iowa State (3/14/04)
9.925 Michele Zabawa vs. Iowa State (3/14/04)
vs. Florida (3/4/01)
at WVU Invite (2/10/01)
at Missouri (1/28/01)
Floor Exercise 9.95 Jessie DeZielat Utah (3/19/12)
All-Around 39.625 Alecia Ingramat Missouri (1/28/01)

Sophomore Records


Event Score	Gymnast	. Meet/Opponent (Date)
Vault 10.00	Ashley Lambertat Ru	tgers Quad Meet (1/24/15)
	Ashley Lambert	vs. Penn State (1/17/15)
	Jess Wertz	at ASU Invite (3/16/01)
Uneven Bars 10.00	Bree Dority-O'Callagha	an at Big 12 Championships (3/24/01)
Balance Beam 9.975	Richelle Simpson	Masters Classic (2/23/02)
Floor Exercise 9.975	Richelle Simpson	Masters Classic (2/23/02)
All-Around 39.675	Jessie DeZiel	vs.lowa (3/4/13)

Junior Records

Event Score Gymnast Meet/Opponent (Date)
Vault 10.00 Erin Davis vs. Minnesota and Illinois (1/15/10)
10.00 Emily Parsons at Hearts Invitational (2/17/07)
10.00 Tami Harris vs. Oklahoma (2/1/03)
vs. Alabama (1/26/03)
Uneven Bars 9.95 Emily Wong vs. Iowa (3/4/13)
at Penn State (3/1/03)
vs. Penn State (3/14/99)
at Penn State (3/14/98)



Richelle Simpson holds the junior class all-around record with a 39.825 against Iowa State in 2003.



Jessie DeZiel holds the sophomore class all-around record with a 39.675 against Iowa in 2013.

Balance Beam 10.00 Richelle Simpson vs. Oklahoma (2/1/03)
Floor Exercise 10.00 Richelle Simpson Big 12 Championships (3/29/03)
10.00 Richelle Simpson vs. Oklahoma (2/1/03)
All-Around 39.825 Richelle Simpson vs. Iowa State (3/23/03)

Senior Records

Event Score.	Gymnast	Meet/Opponent (Date)
		vs. Alabama (1/26/03)
Vault 10.00.	Erin Davis	vs. Arizona State (3/6/11)
	Richelle Simpson	at Missouri (1/28/05)
	Gina Bruce	vs. Missouri (1/31/04)
		vs. Alabama (1/26/03)
	Heather Brink	at NCAA Regional (4/1/00)
	Heather Brink	vs. BYU (3/13/00)
	Heather Brink	vs. Iowa State (2/15/00)
Uneven Bars 10.00.	Janelle Giblin	vs. Iowa (3/4/13)
Balance Beam9.95	Emily Wong	at Super Six Finals (4/19/14)
	Emily Wongat Bi	ig Ten Championships (3/22/14)
		vs. Iowa State (3/8/09)
		Masters Classic (2/23/03)
		Masters Classic (2/23/02)
		n Masters Classic (2/28/99)
		ig Ten Championships (3/22/14)
		at Arkansas Quadrangular (3/19/05)
All-Around 39.750	Tami Harris	vs. Missouri (1/31/04)

NEBRASKA'S ALL-TIME LETTERWINNERS

Student-Athlete	. Hometown .Holtsville, N.Y	Years Lettered
Bachmeier, Natalie	.Minot, N.D.	
Bair, Tami	.Minot, N.D Indianapolis, Ind	1987-88-89-90
Baker, Barbara	.Omaha, Neb Spokane, Wash	
Bartlett, Shelly	.Spokane, Wash	
Beck, Jordyn	Overland Park, Kan	
Bertolotti, Elizabeth	.Western Springs, Ill .Oak Grove, Minn	
	.Omaha, Neb	
Breen, Danielle	.Ames, Iowa	
Brezanski, Anita	.Lincoln, Neb	
Brown Courtney	Lincoln, Neb.	1997-98-99-00
Bruce, Gina	.Champlin, Minn.	2001-02-03-04
Bryan, Debbie	Encoin, NeD Fishers, Ind Champlin, Minn. Albuquerque, N.M. Blue Springs, Mo. Green Bay, Wis. Colorado Springs, Colo.	
Bryant, Michele	Blue Springs, Mo.	1987-88-89-90
Burchell. Maureen	.Colorado Springs, Colo	
Burdette, Angie	.Greeley, Colo .Omaha, Neb	1987-88-89-90
Busacker, Katelyn	.Omaha, Neb	
Bussard, Pam	.Lincoln, Neb. .Littleton, Colo	
Byrd, Tittany	Orlando, Fla	
Camp Kristi	Meguon Wis	1007_07_0/_05
Carmichael-Gerard Patty	Montgomervville Pa	1978-79-80
Carter, Stephanie	.Bryn Athyn, Pa	2004-05-06-07
Carvajal, Cindy	Aurora, Neb. Montgomeryville, Pa. Bryn Athyn, Pa. San Antonio, Texas	
Cash, Karla	.Willmar, Minn Newark, Ohio	
Cassello, Jackie	.South Hempstead, N.Y.	
Chmelka, Carol	.South Hempstead, N.Y	
Chung, Kelli	.Torrance, Calif .Omaha, Neb	
Concannon, Jeanne	.Colorado Springs, Colo .New London, N.H.	
Cottrill, Nancy	New London, N.H	
Crouse, Sienna	Fargo, N.D. Grand Island, Neb. Round Rock, Texas. Sioux Falls, S.D.	
Davis Frin	Round Rock Texas	2008-09-10-11
DeHaan, Kim	.Sioux Falls, S.D.	1994-95-96-97
DeZiel, Jessie	Rogers, Minn	2012-13-14-15
Dority-O'Callaghan, Bree	.Kearney, Neb	1996-97-98-99
Duval, Nicole	.Katy, Texas Lincoln, Neb	1992-93-94-95
Esposito, Kristi	.Slidell, La	
Evans, Nancy	.Bellevue, Neb .Grand Forks, N.D	
Foster, Shane	.Danville. Calif	
French, Jen	.Danville, Calif Greensboro, N.C	2000-01-02-03
Furman, Ierri	Lincoln, Neb	1982-83-84-85
Giblin, Janelle	.San Ramon, Calif.	2010-11-12-13
Gloudemans, Carrie	Lincoln, Neb. Cincinnati, Ohio. San Ramon, Calif. Neenah, Wis.	
Gerbig, Karla	Austell, Ga	
Gould. Renee	Lincoln, Neb.	
Gowda, Natasha	.Vancouver, British Columbia	
Grabowski, Kim	.Lincoln, Neb North York, Ontario	1981-82-83-84
Hagemann, Char	.Papillion, Neb	
Hall, Teri	.Papillion, Neb .Emmaus, Pa	
Hannan, Patty	.Virginia Beach, Va	
Harrison Debbie	Wilmington Del	1980-81-82-83
Harvey, Vicki	.Wilmington, Del. .Omaha, Neb	
Hawkinson, Jennifer	.Boise, Idaho	1992-93-94-95
Hermanson, Kris	.Lincoln, Neb .Elkhorn, Neb	1978-79
Houk, Julie	.Hamilton, Ohio .Houston, Texas	2000-01-02-03
Howard, Kathryn	.Houston, Texas	2007-08-09-10
loier, Erika Ingram Alecia	.Omaha, Neb Knoxville Tenn	1988 2001₋02
Jenkins, Martha	.Knoxville, Tenn .Kingwood, Texas	1992-93-94-95
Johnson, Kylee	Lincoln, Neb	
Johnson, Shelly Kaemmerlen, Stephanie	.Laramie, Wyo .St. Louis, Mo	
Kinneman, Meg	.Chatham, III	
Kuo, Megan	.Arcadia, Calif	
Laeng, Jennie	.West Middlesex, Pa .Lincoln, Neb	2000_01_02_02
Lamb, Alisha	.Lincoln, Neb	
Lamb, Arica	.Lincoln, Neb	1997-98-99-00
Lambert, Ashley	Newport News, Va Fort Collins, Colo	2001-02 03 04
Lauer, Amanda	.Sioux City, Iowa	
Lauer, Jennifer	.Sioux City, Iowa .Sioux City, Iowa	2012-13-14-15
Laverman, Sue	.Glendale, Ariz Houston, Texas	
Liddick, Peggy	Houston, Texas Lincoln, Neb	
Litrenta, Susan	.York, Pa .Tulsa, Okla	
Long, Sabrina	.Tulsa, Okla	
Madigan, Annette	.St. Paul, Minn	1982-83-84-85
Madsen, Karen	.Lincoln, Neb	
Martin, Ariel	.Chicago, III	
McCrady, Lisa	.Lincoln, Neb Fagan, Minn.	
McLaughlin, Laurie	.Eagan, Minn .State College, Pa1	995-96-97-98-99
Meloche, Vanessa	.Montreal, Quebec	2005-06-07-08
Moore, Kamerin	.Frisco, Texas West Bloomfield, Mich	

	Sartell, Minn	
Newport, Peggy		
Newport, Vicki		
Nicolini, Meghan	Annapolis, Md	
Oral CaCa	Angela Malay Mina	1000 01 02
Ocel Mary	Apple Valley, Minn	1986-87-88
Oblendorf Laura	Austin Toxas	1997_98_99
Oral Catalyn	Blue Springs Mo	2016
Ovford Misty	Kalaa Mash	1004 07 00 00
Daragan Ensily	Apple Valley, Minn. Austin, Texas. Blue Springs, Mo. Kelso, Wash. St. Charles, Mo.	200E 04 07 00
Parsons, Emily	Oldahama Cita Olda	2005-00-07-06
Pendley, Snelly	Oklahoma City, Okla	
Petricek, Catherine Ann	Omaha, Neb Oklahoma City, Okla	
Phillips, Lori	Oklahoma City, Okla	1991-92-93-94
Powers, Susan	Lincoln, Neb.	
Redwine, Mary Beth	Omaha, Neb	1980-81-83
Reid, Kaitlin	Santa Fe, N.M.	
Reisdorff, Renee	Omaha, Neb Lincoln, Neb.	
Richter, Robin	Lincoln, Neb.	
Rimply, Tamie	,	
Ringo, Amy	Phoenix, Ariz	.1998-99-00-01
Robertson Christine	Phoenix, Ariz Brookfield, Wis	1977-78-79-80
Ruddick Kathi		1977
Saas Jamio	Aurora, III.	2002-03-04-05
Sandor Joanio	Lincoln, Neb.	1085
Sander, Joanne	Sioux Falls, S.D.	1086 87 88 80
Savage, Crystal	Master and III	1000 00 00
Saviski, Laura	Construction (1)	
Scalilor, Maria	Jussex, Wis	2007-06-10-11
Schieppenbach, Jamie	Westmont, III. Sussex, Wis. Lincoln, Neb. China, Mich.	2011-12-13-14
Schweihofer, Megan	China, Mich	
Scott, Mary		
	Winchester, Calif	
Simpson, Richelle	Toronto, Ontario	2002-03-04-05
Sinclair, Billy Jo	Missoula, Mont Los Altos, Calif	
Skinner, Brittany	Los Altos, Calif	2010-11-12-13
Slade, Jenny	Mills. Neb.	
Smith, Jeaneane	Loves Park, III	1986-87-88-89
Smith, Racine	Lanham, Md	1985-86-87-88
	Kenosha, Wis	
Steinauer Maddie	Omaha, Neb	2010-11
Stenhens Desiré	Omaha, Neb	2012-13-14-15
Stopo Kulio	Calgary, Alberta	2006 07 00 10
Swift loss	.St. Cloud, Minn	1004 07 00 00
Tappar Kulia	Brisbane, Australia	2004
	New Palestine, Ind	1002 04 05 04
Taylor, Joy	New Palestine, Ind	1993-94-95-96
Iwoey, Jodie	Philipsburg, Pa Brookfield, Wis.	
Vogel, Katie	Brookfield, Wis.	
Vratil, Lori	Fort Collins, Colo	
Wertz, Jess	Lebanon, Óhio London, Ontario	2000-01-02-03
Wilkinson, Nicole	London, Ontario	1997-98-99-00
Williams, Grace	Linden, Mich	
Williams Brittnov	Hathara Pa	2005 04 07 00
Wong, Emily	.Grand Forks, N.D	2011-12-13-14
Woo, Tricia	Grand Forks, N.D. Milpitas, Calif. Omaha, Neb.	2006-07-08-09
Zabawa Michele	Omaha Neb	2004-05-06-07

Associate Head Coaches

Assistant Coaches

Name	Year(s)
Frank O'Connor Duane West	
Duane West	
Dan Kendig	
Michele Love	
Jenni Huff	
Julie Williams	
Peggy Liddick	
Dan Schermann	1990-91
Mary Ocel	
Tami Bair	
Rob Drass	
Angela Correll	
Theresa ljams	
Rhonda Éaehn	
Dennis Harrison	
Adrian Burde	
Danna Durante	
Tim Garrison	
Heather Brink	
Dan Miller	2011-present

Graduate Assistants

1992-93

Student Assistant Coaches

Judeni Assistant Coaches	
Name	Year(s)
Dan Schermann	
Heather Brink	
Emily Wong	
Jessie DeZiel	

Volunteer Coaches

Name	tear(s)
Terri Furman	
Owen Field	
Alina Weinstein	2013-14
Russell Warfield	

V---/-)

Bemidji State



The first head coach in Nebraska women's gymnastics history, Karen Balke guided the Huskers to a 9-12 regular-season record and a 2-9 postseason record during the 1975-76 regular season. Despite a fifth-place finish at the conference meet, the Huskers earned a berth to the AIAW Region 6 meet by averaging 79.54 points in their best three meets.

1975-76

1976 Regular Season: 9-12 • Postseason: 2-9

Regi	liar Sea	son: 9-12 • Postsea	ison: 4	2-9
Date	NU	Opponent	Score	W/L
		Central Missouri State	77.42	W
		at Emporia State	73.11	W
		Wichita State	61.41	W
1/17	70.61	at South Dakota State	84.15	L
		Grand View	96.02	L
		Augustana	18.86	W
1/24	73.65	Drake	18.25	W
		Augustana	13.25	W
1/31	71.45	at lowa State Invite		(4th)
		at Iowa State	96.65	L
		St. Cloud State	80.95	L
		Mankato State	74.25	L
		Wichita State	57.45	
2/7	64.10	lowa	61.65	
		Oklahoma State	54.10	
2/14	68.14	vs. Kansas	84.62	L
		at Washburn	71.56	L
2/20	79.20	at Big Eight Champion	nships	(5th)
		at Colorado		L
		lowa State	95.80	L
		Kansas	84.55	L
		Oklahoma State	80.25	L
	63.25	at South Dakota State		L
3/11	78.28	at AIAW Region 6 Me		10th)
		SW Missouri State		
			105.29	
		Minnesota	99.16	L
		lowa State	96.79	L
		Gustavus Adolphus	93.69	
		Kansas	88.78	
		Mankato State	87.43	
		at South Dakota State		L
		lowa	84.75	L

Judy Schalk 1976-83

1977

Regular Season: 14-4 • Postseason: 4-3

Date	NU	Opponent	Score	Ŵ/L
12/4	118.30	at South Dakota State	107.95	W
		Bemidji State	105.65	W
	119.70	Drake	119.50	W
1/21	119.50	Kansas	75.30	W
		Chadron State at Iowa State	34.10	W
1/29	116.75			
			105.20	
1/21	110 50		90.20	
	118.50			
2/5	124.55	NW Missouri State In		
		at NW Missouri State Emporia State	N/A N/Δ	\//
		Arkansas	N/A	Ŵ
2/10	116.20	at Big Eight Champior		
2/ 10		at Iowa State Kansas	123.05	,
		Kansas	113.10	W
		Oklahoma State	104.85	W
2/17	124.40	SW Missouri State	134.15	L
2/24	130.28	Nebraska State Meet		
		Chadron State		
	129.95	South Dakota State		
3/10	127.70	AIAW Region 6 Meet		4th)
		(hosted by Nebraska)		
		SW Missouri State	142.20	L
		Grand View Iowa	130.05	L
		lowa Minnesota	126.50	
		Iowa State	120.30	
			127.05	vv



The 1979 team was the first to earn a national championship berth and produced Nebraska's first All-Americans. The team tied for 11th with LSU, led by Patty Carmichael-Gerard (front right) and Renee Reisdorff (second from right).

1070

17/	7			
Regu	lar Seas	on: 20-10-2 • Postsea	son: 9-'	11-1
Date		Opponent	Score	W/L
11/18	123.10	Minnesota	123.10	Т
11/24	117.60	Midwest Open	((4th)
		LSU	128.60	L
		Illinois-Chicago	124.75	L
		Indiana State	121.25	
12/2	122.25	Oklahoma State	126.82	
		South Dakota State	76.50	W
12/8	123.65	at Rocky Mountain O		
		Northern Colorado	128.15	L
		Ohio State	127.90	
		Arizona State	126.65	
		Utah State	126.00	
		Denver	124.95	
		at Colorado State	122.30	
		Colorado	118.80	
		Air Force	110.70	
1/20	128.75	at SW Missouri State	132.75	
		Wichita State	120.35	W
1/27	129.65	at Windy City Open		(1st)
		Michigan	126.30	
		at Illinois-Chicago	123.90	
		lowa State	123.20	W

South Dakota State

Note: The top team at the region meet qualified for the

national championship, provided it scored at least a 134.

Any other team that scored 134 or better could earn an

Regular Season: 21-8 • Postseason: 7-2

Oklahoma State

South Dakota State

Northern Colorado

at Colorado State

Eastern Montana

Windy City Invite

at Illinois-Chicago

Wisconsin-La Crosse

Big Eight Championships

(hosted by Nebraska)

Southern Colorado

Nebraska Quadrangular

at Rocky Mountain Open

Opponent

Minnesota

Utah State

Denver

Air Force

Iowa State

Wichita State

Wichita State

Grand View

at Drake

Colorado Iowa State

Kansas

Denver

at Colorado

Grand View

Wichita State

Minnesota

Iowa State

Drake

lowa

Southern Illinois

Oklahoma State

at Colorado State

at Region 6 Meet

at SW Missouri State

Gustavus Adolphus

SE Missouri State

at Drake

at Kansas

New Mexico

at Minnesota

Minot State

105.75

Score W/L

125.80

119.25

117.20

131.65

124.80

122.80

121.55

116.65

115.65

102.30

124.25

130.80

120.80

108.60

132.10

121.40

118.75

138.15

136.65

128.90

129.15

117.35

114.10

110.60

138.05

131.95

123.25

147.45

136.25

131.00

127.65

127.65

126.05

115.30

112.00

103.75

99.60

95.60

83.75

W

W

(1st)

W

W

W

W

W

W

W

\٨/

W

W

L

W

W

W

W

L

L

W

W/

W/

W

W

L

W/

\/\/

W/ W/

\٨/

W

W

W

W/

(3rd)

(1st)

(2nd)

(2nd)

Central Missouri State 15.87 Note: To qualify for the regional meet, a team needed to average 76 points in three meets.

Judy Schalk took over the head coaching reins following Nebraska's first season of varsity competition in 1976 and led the Huskers for seven seasons. She compiled an overall record of 173-121 and a regularseason record of 136-65 at Nebraska. Schalk's teams captured five conference championships and qualified for nationals four times.

77 20

W

W

at-large berth.

1978

1/9

Date NU

11/5 123.75

12/3 130.75

1/14 98.25

1/20 121.60

1/21 123.60

1/28 130.20

2/4 135.90

2/11 133.10

2/17 130.75

2/24 132.75

2/25 126.55

3/10 135.50

130.05



Patty Carmichael-Gerard was one of Nebraska's first All-Americans, placing fifth on floor and 10th in the all-around at the 1979 AIAW National Championships.

				- 3/
	Central Michigan	116.65	W	
	Illinois State	116.20	W	
	lowa	114.40	W	
	Wisconsin-La Crosse	107.45	W	
	Northern Michigan	103.65	W	
	Wisconsin-Eau Claire	103.30	W	4/
2/10 135.05	Kansas	123.30	W	
2/16 132.55	at Big Eight Champio	nships (1st)	
	at Colorado	131.05	W	
	Oklahoma State	129.00	W	
	Kansas	124.80	W	
	Iowa State	119.00	W	
2/24 136.40	Colorado	129.85	W	
3/2 132.25	LSU	132.25	Т	
3/16 135.75	at AIAW Region 6 M		nd)	
	SW Missouri State	137.85	L	
	Kansas	131.20	W	
	at Iowa State	129.20	W	
	Grand View	129.10	W	
	Minnesota	128.50	W	
3/30 131.95	St. Cloud State at AIAW Championsl	118.80	W Ith)	N
3/30 131.73	Cal State Fullerton		L	fo
	at Penn State	143.70	L	
	Clarion	141.75	L	1
	Utah	138.10	L	R
	SW Missouri State	137.70	Ĺ	D
	USC	135.25	Ĺ	1/
	Oregon State	134.55	Ĺ	
	Louisville	133.90	L	
	Pittsburgh	133.85	L	
	Utah State	133.70	L	1/
	LSU	131.95	Т	
	Georgia	131.60	W	
	UCLA	130.95	W	1
	Eastern Kentucky	130.45	W	1/ 1/
	Kent State	129.80	W	17
1980				1/
	son: 28-7 • Postse	ason · 4-	16	.,
		Score V		
11/18 135.50	at Iowa Invitational		1st)	
	at lowa	126.60	Ŵ	
	St. Cloud State	121.15	Ŵ	
	Wisconsin	118.40	Ŵ	
	Kansas	111.95	Ŵ	
	Wisconsin-La Crosse	108.50	W	2/
	Mankato State	108.10	W	2/
	South Dakota State	88.90	W	2/
12/15 134.85	lowa	124.65	W	
1/11 131.20	at Utah State	129.10	W	
	Boise State	121.70	W	
1/12 127 70	at BYLL	135.00		

at BYU Montana State

Missouri

135.00 L 111.20 W

129.40 W

128.95	at Windy City Invite	(4th)	
	Louisville	134.05 L	
	Minnesota	132.45 L	
	Illinois		
			~ /
			3/
			3/
136.65			
140.55			
			19
			Re
			Da
	Kansas	98.20 W	12
132.60	at Colorado	134.70 L	
	Denver	129.40 W	
	Colorado State	128.15 W	
	Kansas	95.70 W	
133.55	at LSU		
	at Oklahoma State		
139.75			
			1/
			1/
			1/
			1/
10/70			17
126.70		145 50 1	1/
			1/
			2/
	Louisville		2/
	Arizona State	136.95 L	
	Jacksonville State	135.15 L	2/
	Southern Illinois	132.85 L	
			2/
			2/
. Kancac			
		unen programs	
-	00 3683011.		3/
ular Sea	son: 12-19 • Posts	eason: 1-3	
NU	Opponent	Score W/L	
125.15	at Aloha Gymfest		
		(3rd)	
	Cal State Fullerton	137.65 L	3/
	Oregon State	137.65 L 135.55 L	3/
107.25	Oregon State Stanford	137.65 L 135.55 L 122.30 W	3/.
127.25	Oregon State Stanford at Minnesota Invite	137.65 L 135.55 L 122.30 W (3rd)	3/.
127.25	Oregon State Stanford at Minnesota Invite at Minnesota	137.65 L 135.55 L 122.30 W (3rd) 130.40 L	3/2
127.25	Oregon State Stanford at Minnesota Invite at Minnesota Iowa State	137.65 L 135.55 L 122.30 W (3rd) 130.40 L 118.75 W	3/.
	Oregon State Stanford at Minnesota Invite at Minnesota Iowa State Wisconsin	137.65 L 135.55 L 122.30 W (3rd) 130.40 L 118.75 W 113.80 W	3/
125.95	Oregon State Stanford at Minnesota Invite at Minnesota Iowa State Wisconsin at Missouri	137.65 L 135.55 L 122.30 W (3rd) 130.40 L 118.75 W 113.80 W 137.00 L	3/
	Oregon State Stanford at Minnesota Invite at Minnesota Iowa State Wisconsin at Missouri Oklahoma State	137.65 L 135.55 L 122.30 W (3rd) 130.40 L 118.75 W 113.80 W 137.00 L 138.35 L	3/
125.95 131.00	Oregon State Stanford at Minnesota Invite at Minnesota Iowa State Wisconsin at Missouri Oklahoma State BYU	137.65 L 135.55 L 122.30 W (3rd) 130.40 L 118.75 W 113.80 W 137.00 L 138.35 L 131.30 L	
125.95 131.00	Oregon State Stanford at Minnesota Invite at Minnesota Iowa State Wisconsin at Missouri Oklahoma State	137.65 L 135.55 L 122.30 W (3rd) 130.40 L 118.75 W 113.80 W 137.00 L 138.35 L	3/ No rea
125.95 131.00	Oregon State Stanford at Minnesota Invite at Minnesota Iowa State Wisconsin at Missouri Oklahoma State BYU at Windy City Invite	137.65 L 135.55 L 122.30 W (3rd) 130.40 L 118.75 W 113.80 W 137.00 L 138.35 L 131.30 L (7th)	Nc
125.95 131.00	Oregon State Stanford at Minnesota Invite at Minnesota Iowa State Wisconsin at Missouri Oklahoma State BYU at Windy City Invite Arizona State	137.65 L 135.55 L 122.30 W (3rd) 130.40 L 118.75 W 113.80 W 137.00 L 138.35 L 131.30 L (7th) 137.70 L	No rea to
125.95 131.00	Oregon State Stanford at Minnesota Invite at Minnesota Iowa State Wisconsin at Missouri Oklahoma State BYU at Windy City Invite Arizona State Louisville	137.65 L 135.55 L 122.30 W (3rd) 130.40 L 118.75 W 113.80 W 137.00 L 138.35 L 131.30 L (7th) 137.70 L 135.60 L	No rea to
125.95 131.00	Oregon State Stanford at Minnesota Invite at Minnesota Iowa State Wisconsin at Missouri Oklahoma State BYU at Windy City Invite Arizona State Louisville at Illinois-Chicago Southern Illinois Michigan	137.65 L 135.55 L 122.30 W (3rd) 130.40 L 118.75 W 113.80 W 137.00 L 138.35 L 131.30 L (7th) 137.70 L 135.60 L 135.65 L 133.10 L 130.85 L	No rea to 19
125.95 131.00	Oregon State Stanford at Minnesota Invite at Minnesota Iowa State Wisconsin at Missouri Oklahoma State BYU at Windy City Invite Arizona State Louisville at Illinois-Chicago Southern Illinois Michigan Illinois	137.65 L 135.55 L 122.30 W (3rd) 130.40 L 118.75 W 113.80 W 137.00 L 138.35 L 131.30 L (7th) 137.70 L 135.45 L 135.45 L 133.10 L 130.85 L 129.50 L	No rea to 19 Re Da
125.95 131.00 125.40	Oregon State Stanford at Minnesota Invite at Minnesota Iowa State Wisconsin at Missouri Oklahoma State BYU at Windy City Invite Arizona State Louisville at Illinois-Chicago Southern Illinois Michigan Illinois Iowa State	137.65 L 135.55 L 122.30 W (3rd) 130.40 L 118.75 W 113.80 W 137.00 L 138.35 L 131.30 L (7th) 137.70 L 135.60 L 135.45 L 135.45 L 133.10 L 130.85 L 129.50 L 124.05 W	No rea to 19
125.95 131.00 125.40 133.65	Oregon State Stanford at Minnesota Invite at Minnesota Iowa State Wisconsin at Missouri Oklahoma State BYU at Windy City Invite Arizona State Louisville at Illinois-Chicago Southern Illinois Michigan Illinois Iowa State at Iowa	137.65 L 135.55 L 122.30 W (3rd) 130.40 L 118.75 W 113.80 W 137.00 L 138.35 L (7th) 137.70 L 135.60 L 135.45 L 135.45 L 135.45 L 135.45 L 135.45 L 130.85 L 129.50 L 124.05 W 129.80 W	No rea to 19 Re Da
125.95 131.00 125.40 133.65 134.05	Oregon State Stanford at Minnesota Invite at Minnesota Iowa State Wisconsin at Missouri Oklahoma State BYU at Windy City Invite Arizona State Louisville at Illinois-Chicago Southern Illinois Michigan Illinois Iowa State at Iowa	137.65 L 135.55 L 122.30 W (3rd) 130.40 L 118.75 W 113.80 W 137.00 L 138.35 L 131.30 L (7th) 137.70 L 135.60 L 135.45 L 133.10 L 130.85 L 129.50 L 124.05 W 129.80 W 131.70 W	No rea to 19 Re Da
125.95 131.00 125.40 133.65 134.05 132.70	Oregon State Stanford at Minnesota Invite at Minnesota Iowa State Wisconsin at Missouri Oklahoma State BYU at Windy City Invite Arizona State Louisville at Illinois-Chicago Southern Illinois Michigan Illinois Iowa State at Iowa at Iowa State Denver	137.65 L 135.55 L 122.30 W (3rd) 130.40 L 118.75 W 113.80 W 137.00 L 138.35 L 131.30 L (7th) 137.70 L 135.60 L 135.65 L 135.45 L 130.85 L 129.50 L 129.50 L 129.50 W 131.70 W 130.00 W	No rea to 19 Re Da
125.95 131.00 125.40 133.65 134.05	Oregon State Stanford at Minnesota Invite at Minnesota Invite at Minnesota Iowa State Wisconsin at Missouri Oklahoma State BYU at Windy City Invite Arizona State Louisville at Illinois-Chicago Southern Illinois Michigan Illinois Iowa State at Iowa at Iowa State Denver at Big Eight Champio	137.65 L 135.55 L 122.30 W (3rd) 130.40 L 118.75 W 113.80 W 137.00 L 138.35 L 138.35 L 137.70 L 135.45 L 135.45 L 135.45 L 135.45 L 130.85 L 129.50 L 124.05 W 129.80 W 131.70 W 130.00 W onships (3rd)	No rea to 19 Re Da
125.95 131.00 125.40 133.65 134.05 132.70	Oregon State Stanford at Minnesota Invite at Minnesota Invite at Missouri lowa State Wisconsin at Missouri Oklahoma State BYU at Windy City Invite Arizona State Louisville at Illinois-Chicago Southern Illinois Michigan Illinois Iowa State at Iowa at Iowa at Iowa State Denver at Big Eight Champic at Oklahoma State	137.65 L 135.55 L 122.30 W (3rd) 130.40 L 118.75 W 113.80 W 137.00 L 138.35 L 131.30 L (7th) 137.70 L 135.60 L 135.45 L 133.10 L 133.10 L 132.45 L 133.10 L 132.45 L 133.10 L 129.50 L 124.05 W 129.80 W 130.00 W 130.00 W 130.00 W 144.20 L	No rea to 19 Re Da
125.95 131.00 125.40 133.65 134.05 132.70	Oregon State Stanford at Minnesota Invite at Minnesota Invite at Missouri Oklahoma State BYU at Windy City Invite Arizona State Louisville at Illinois-Chicago Southern Illinois Michigan Illinois Iowa State at Iowa at Iowa State Denver at Big Eight Champic at Oklahoma State Missouri	137.65 L 135.55 L 122.30 W (3rd) 130.40 L 118.75 W 113.80 W 137.00 L 138.35 L 131.30 L (7th) 137.70 L 135.60 L 135.45 L 135.45 L 135.45 L 135.45 L 135.45 L 135.45 L 135.45 L 135.45 L 135.45 L 130.85 L 129.50 L 129.50 L 129.80 W 131.70 W 130.00 W 130.00 W 131.70 L 137.70 L 137.70 L 135.45 L 135.45 L 135.45 L 135.45 L 135.45 L 135.45 L 135.45 L 137.70 L 137.75 L	Nd rez to 19 Re Dz 12
125.95 131.00 125.40 133.65 134.05 132.70	Oregon State Stanford at Minnesota Invite at Minnesota Invite at Minnesota Iowa State Wisconsin at Missouri Oklahoma State BYU at Windy City Invite Arizona State Louisville at Illinois-Chicago Southern Illinois Michigan Illinois Iowa State at Iowa at Iowa State Denver at Big Eight Champic at Oklahoma State Missouri Iowa State	137.65 L 135.55 L 122.30 W (3rd) L 130.40 L 118.75 W 138.35 L 137.00 L 138.35 L (7th) 137.70 135.60 L 135.45 L 130.85 L 120.50 L 124.05 W 131.70 W 130.00 W 131.70 W 130.00 W 131.70 L 131.70 W 130.00 W 137.55 L 137.55 L 128.55 W	No rea to 19 Re Da
125.95 131.00 125.40 133.65 134.05 132.70	Oregon State Stanford at Minnesota Invite at Minnesota Invite at Missouri Oklahoma State BYU at Windy City Invite Arizona State Louisville at Illinois-Chicago Southern Illinois Michigan Illinois Iowa State at Iowa at Iowa State Denver at Big Eight Champic at Oklahoma State Missouri	137.65 L 135.55 L 122.30 W (3rd) L 130.40 L 118.75 W 138.05 L 138.35 L 138.35 L 137.70 L 135.60 L 135.60 L 130.85 L 130.85 L 129.50 L 124.05 W 130.00 W 130.00 W 130.00 W 137.75 L 135.60 L 128.55 W 131.70 W 130.00 W 131.70 W 132.85 W 134.20 L 137.55 L 128.55 W 111.70 W	No rea to 1 Re Da 12
	133.55 133.80 139.75 126.70 126.70	Minnesota Illinois Southern Illinois Pittsburgh at Illinois-Chicago Iowa State Michigan Iowa Central Michigan 136.65 at Kansas 140.55 at Big Eight Champio at Oklahoma State Missouri Colorado Iowa State Kansas 132.60 at Colorado Denver Colorado State Kansas 133.55 at LSU 133.80 at Oklahoma State Iowa State Iowa State Iowa at Kansas 126.70 at AIAW Champions Penn State Utah Cal State Fullerton Oregon State Utah Cal State State Southern Illinois Florida Utah State Oklahoma State Jacksonville State Southern Illinois Florida Utah State Oklahoma State Minnesota : Kansas and Colorado dropped State Ving the 1980 season.	Minnesota132.45LIllinois130.55LSouthern Illinois128.75WPittsburgh127.35Wat Illinois-Chicago126.85WIowa State125.50WMichigan124.85WIowa115.95W136.65at Kansas94.35W140.55at Big Eight Championships(1st)at Oklahoma State138.55WMissouri135.50WColorado133.70WIowa State131.30WKansas98.20W132.60at Colorado134.70LDenver129.40WColorado State128.15WKansas95.70W133.55at LSU141.20L133.80at Oklahoma State141.60L139.75at Region 6 Meet(2nd)Minnesota141.95LMissouri137.50WIowa126.75Wat Kansas98.10W126.70at AlAW Championships(16th)Penn State140.15LUCLA138.85Lat LSU137.40LArizona State136.95LJacksonville State136.95LJacksonville State136.95LJacksonville State136.95LJacksonville State136.95LJacksonville State131.05L <t< td=""></t<>

3/15 3/27	139.70 134.35	at Oregon State UCLA LSU Washington BYU Portland State Oregon Utah State at AIAW Region 6 Me Missouri Minnesota Iowa at Iowa State	145.90 142.25 141.65 137.60 137.35 121.20 86.50 139.45 eet (2 139.95 135.50 134.95 127.45	L L L L W W Whith L L L W
		ann. 22 6 e Baataa	Seens E	•
vegi		son: 22-6 • Postsea Opponent	Score V	ö \//l
$\frac{2}{2}$	135.65	at Rocky Mountain Op	$\frac{30010}{100}$	Red)
	100.00	Denver New Mexico Air Force Texas-El Paso Boise State Northern Colorado Montana State Southern Colorado	137.15 135.95 129.35 126.20 125.05 121.70 119.70 116.45	L W W W W
/5	139.45	at UTEP	126.35	Ŵ
	134.85	at Arizona	135.50	L
	142.65	at Utah State	142.85	L
/22	140.60	at Oklahoma State	137.70	W
/23 /30	139.25 135.85	Oklahoma at New Mexico at Windy City Invite at Illinois-Chicago Louisville Michigan	138.55 139.15 (3 137.85 137.45 134.85	W W Brd) L L W
		Iowa State	129.50	Ŵ
2/6	142.75	Minnesota	136.60	W
2/13		Illinois-Chicago	139.60	W
	4 4 4 0 5	Iowa State	130.85	W
2/21	141.25	Missouri	137.25 135.45	W
		Winona State Denver	135.45	W
2/26	143.90	at Big Eight Champio at Missouri Oklahoma State Oklahoma Iowa State		
3/12	144.20	at NCAA Central Regi at Oklahoma State Oklahoma Missouri	onal (2 145.55 142.15 141.60	nd) L W W
	138.10	New Mexico at NCAA Champions at Utah Cal State Fullerton Penn State Oregon State Arizona State UCLA Florida Oklahoma State Michigan	1'48.60 144.10 143.10 143.00 142.95 142.40 140.90 137.20 136.90	W Sth) L L L L L W W
vote: ealici	ned with sci	the 1980-81 season, the hools from Texas and New	Mexico ad	ded
o the	Central Re	egion.		acu

983

Regular Season: 18-16 • Postseason: 6-9						
Date NU	Opponent	Score	W/L			
12/10 168.80	at Rocky Mountain (Open	(4th)			
	New Mexico	170.60	L			
	Denver	169.40	L			
	BYU	168.90	L			
	at Air Force	164.00	W			
	Northern Colorado	162.85	W			
	Southern Colorado	148.65	W			
	Fort Hays State	143.70	W			
12/28 162.50	at Aloha Gymfest (Kaneohe, Hawaii)		(3rd)			
	(. cance ence, marrian)					

1/12 127.70

		Arizona State	182.90 L
		Cal State Fullerton	174.35 L
		Montana State	155.90 W
1/9 16		at Minnesota	171.40 L
		Ohio State	174.40 L
1/14 17		at Missouri	172.30 W
1/22 17		Denver	172.40 W
		Illinois-Chicago	162.00 W
1/30 17	78.75	Oklahoma State	175.00 W
2/4 17	74.35	at Red & White Classi	ic (4th)
		at Alabama	181.75 L
		Georgia	178.25 L
		Ohio State	175.25 L
		Maryland	169.55 W
2/9 17	73.95	at Penn State	174.75 L
	77.80	at West Virginia	177.40 W
2/20 17	77.00	Oklahoma	176.80 W
		lowa State	167.45 W
2/25 18		at Shanico Inn-vitatio	nal (6th)
		Arizona State	185.05 L
		Utah	183.40 L
	i	at Oregon State	180.55 L
		USC	176.20 L
		Georgia	175.00 L
		Michigan	167.35 W
3/4 18	30.30	at Big Eight Champio	nships (1st)
			177.20 W
		Missouri	176.05 W
		Oklahoma State	175.10 W
		at Iowa State	169.20 W
3/26 17		at NCAA Central Reg	
		Minnesota	173.45 W
		Michigan State	172.00 W
		Illinois	171.75 W
		Missouri	171.70 W
		at Southern Illinois	170.45 W
1/0 1/		Indiana	167.35 W
4/8 16	5.55	at NCAA Champions	nips (Tuth)
		at Utah	184.60 L
		Arizona State	183.30 L
		Cal State Fullerton	179.25 L
		Alabama	179.05 L
		Florida	177.85 L
		LSU	177.80 L
		UCLA Obio Stata	177.80 L
		Ohio State	176.65 L
Noto: A	2014 660	Oregon State	173.55 L

Note: A new scoring system was implemented for the 1983 season where five scores were counted toward the team total instead of the traditional four.



Under Head Coach Judy Schalk and Assistant Coach Dan Kendig, the 1983 Husker women's gymnastics team won its fifth Big Eight championship and first-ever regional title and went on to place 10th at the NCAA Championships.

aller a	l F
	r
A str	C
VL.V	t
E IL	f
	t
	F
ALAN S.	
The set	C
Diels Welter	

In 10 seasons at Nebraska, Rick Walton's Huskers finished no lower than second in the conference and qualified for the NCAA Championships four straight years from 1987 to 1990, including a fourthplace showing in 1989. He finished his career with an overall record of 171-121 and a 136-65 regular-season mark.

Rick Walton 1983-1993

1984


1984				
Regula Date N		on: 19-10 • Postsea		
12/9 1		<u>Opponent</u> at Rocky Mountain O _l	<u>- Score v</u> nen (2	nd)
12// 1	07.05	Denver	174.65	l I
		New Mexico	167.60	Ŵ
		at Air Force	166.65	Ŵ
		Northern Colorado		
		Fort Hays State	156.75	
		Adams State	153.00	W
		Western State	126.50	W
1/14 1	70.20	at Ohio State	179.45	L
		West Virginia	163.25	W
1/22 1	73.10	Oklahoma	173.80	L
		Iowa State	124.15	W
2/3 1	74.75	at Red & White Class		ōth)
		Georgia	181.70	L
		at Alabama	181.45	L
		Ohio State	179.30	L
		Oklahoma	177.45	L
0/7 1	70.05	Maryland	174.10	W
	78.05 77.65	Penn State	178.35	
Z/	//.05	at Iowa State Quadra Minnesota	174.85	W
		at Iowa State	170.95	Ŵ
		Wisconsin	169.15	Ŵ
		Illinois-Chicago	167.35	Ŵ
2/19 1	79.15	Missouri	178.15	Ŵ
		Denver	174.10	Ŵ
2/24 1	79.50	at Oklahoma	180.20	L
2/25 1	78.85	at Oklahoma State	177.25	W
3/9 1	76.70	at Big Eight Champior	nships (2	nd)
		at Oklahoma	179.05	L
		Missouri	176.25	W
		Oklahoma State	174.35	W
		Iowa State	168.55	W

198		10 / -	
Regu Date	ular Sea:	son: 13-6 • Postsea Opponent	ason: 1-4 Score W/L
1/12	178.80 174.80	lowa State Georgia	166.95 W 178.15 L
1/31	175.55	Oklahoma State at Illinois Triangular at Illinois State	172.90 W (1st) 174.65 W
2/2	178.35	Illinois at Penn State	173.80 W 176.60 W
2/17	179.00	Winona State	177.00 W
2/23 3/1	179.55 174.10	Ohio State at Sizzler Invite	181.40 L (4th)
		at Cal State Fullerton Stanford USC	
3/2	182.35	at ASU Triangular California	(1st) 178.80 W
		UCLA at Arizona State	177.60 W 158.85 W
3/7	181.60	Missouri	179.70 W
3/15	182.95	Big Eight Champions (hosted by Nebraska)	hips (2nd)
		Oklahoma	183.95 L
		Missouri Oklahoma State	181.10 W 180.35 W
2/20	170.70	Iowa State	169.45 W
3/30	178.70	at NCAA Midwest Reg Utah	188.85 L
		at Arizona State	187.50 L 182.15 L
		Arizona Oklahoma	182.15 L 181.85 L
		BYU	176.20 W
1980 Bogu		son: 14-9 • Postsea	
Date	NU	Opponent	Score W/L
	182.15 181.90	at Óklahoma State at Missouri	176.55 W 179.60 W
	182.05	Penn State	178.70 W
1/31	177.70	New Mexico at Florida Quadrangul	171.90 W ar (2nd)
		at Florida	181.70 L
		Minnesota West Virginia	173.85 W 173.50 W
2/3	179.70	at Georgia	185.25 L
2/15	179.10	Minnesota at UCLA Invitational	179.30 W (4th)
		Arizona State Cal State Fullerton	184.95 184.15 L
		at UCLA	182.40 L
2/21	178.55	at ASU Quadrangular at Arizona State	r (3rd) 185.25 L
		UCLA	183.25 L
2/23	179.10	Houston Baptist Illinois State	168.60 W 172.70 W
3/9	182.55	Iowa State	172.45 W
3/15 3/21	182.55 179.95	Missouri at Big Eight Champior	176.10 W ships (3rd)
		Oklahoma	181.15 L
		Oklahoma State at Missouri	180.45 L 178.35 W
2/27	101 EE	lowa State	82.50 W
3/27 4/5	181.55 181.60	lowa State at NCAA Midwest Re	146.55 W gional (6th)
		at Utah	187.75 L
		Arizona State Arizona	187.70 L 184.85 L
		Oklahoma Utah State	184.10 L 182.75 L
198	7		102.73 L
Regu	ular Sea	son: 13-8 • Postsea	
Date	<u>NU</u> 181.90		<u>Score W/L</u> 184.45 L
1/10	101.70	Minnesota	177.45 L

1/10	101.70	Alizolia	104.4J L	
		Minnesota	177.45 W	
1/23	182.25	at Penn State Tria	angular (1st)	
		Ohio State	181.75 W	
		at Penn State	181.00 W	
1/30	179.00	at Missouri	175.00 W	

2/2 184.25 2/7 184.90	Heartland Invitational(Arizona State	185.10	L
2/15 183.40		182.20 178.80	W
2/15 183.40 2/20 187.40		185.80	W
2/27 181.10	at Southwest Cup		th)
		187.05	L
		186.15 184.05	L
3/6 185.70		173.65	Ŵ
3/13 187.05		177.65	W
3/22 183.50 3/27 185.45		186.00	L ct)
5/2/ 105.45	at Big Eight Champior Oklahoma	185.40	W
		181.25	W
4/2 105.05		173.25	W
4/3 185.95		186.05 182.95	L W
4/11 185.15	at NCAA Midwest Reg		
	at Arizona State	189.00	L
		188.60 187.25	L
		184.60	Ŵ
	Utah State 🧉	182.10	W
4/24 179.50		180.70 ips (10	W +b)
4/24 179.30	at NCAA Championsh Georgia	187.90	L
	at Utah 1	187.55	Ĺ
		187.00	L
		186.60 184.00	L
		183.80	Ĺ
		181.50	L
		180.20 179.85	L
	5	179.45	Ŵ
	Oregon State	174.50	W
1988			
Regular Sea	ason: 12-8 • Postseas		
Regular Sea	Opponent 9	Score W	//L
Regular Sea	Opponent 9 at Missouri		
Regular Sea	Opponent S at Missouri Michigan at Oklahoma Triangula	<u>Score M</u> 182.50 177.80 ar (2r	// <u>L</u> W W nd)
Regular Sea Date NU 1/16 184.70	Opponent at Missouri Michigan at Oklahoma Triangula Georgia	<u>Score M</u> 182.50 177.80 ar (2r 186.30	<u>//L</u> W W nd) L
Regular Sea Date NU 1/16 184.70	Opponent at Missouri Michigan at Oklahoma Triangula Georgia at Oklahoma	<u>Score M</u> 182.50 177.80 ar (2r	// <u>L</u> W W nd)
Regular Sea Date NU 1/16 1/30 1/30 186.10 2/5 182.65 2/8 184.30	Opponent at Missouri Michigan at Oklahoma Triangula Georgia at Oklahoma Ohio State Penn State	<u>Score M</u> 182.50 177.80 ar (2r 186.30 184.70 183.50 182.05	//L W W d) L W L W
Regular Sea Date NU 1/16 1/30 1/30 186.10 2/5 182.65	Opponent at Missouri Michigan at Oklahoma Triangula Georgia at Oklahoma Ohio State Penn State Big Red Invitational	<u>Score M</u> 182.50 177.80 ar (2r 186.30 184.70 183.50 182.05 (1	//L W W d) L W L W st)
Regular Sea Date NU 1/16 1/30 1/30 186.10 2/5 182.65 2/8 184.30	Opponent at Missouri Michigan at Oklahoma Triangula Georgia at Oklahoma Ohio State Penn State Big Red Invitational Denver	<u>Score M</u> 182.50 177.80 ar (2r 186.30 184.70 183.50 182.05	//L W W d) L W L W
Regular Sea Date NU 1/16 1/30 1/30 186.10 2/5 182.65 2/8 184.30	Opponent at Missouri Michigan at Oklahoma Triangula Georgia at Oklahoma Ohio State Penn State Big Red Invitational Denver BYU at Utah	Score M 182.50 177.80 ar (2r 186.30 184.70 183.50 182.05 (1 176.40 169.20 190.55	//L W W d) L W L W st) W L
Regular Sea Date NU 1/16 1/30 1/30 1/30 186.10 2/5 182.65 2/8 184.30 2/13 185.30	Opponent at Missouri Michigan at Oklahoma Triangula Georgia at Oklahoma Ohio State Penn State Big Red Invitational Denver BYU at Utah Utah State	Score M 182.50 177.80 ar (2r 186.30 184.70 183.50 182.05 (1 176.40 169.20 190.55 185.55	//L W W d) L W L W st) W L L
Regular Sea Date NU 1/16 1/30	Opponent at Missouri Michigan at Oklahoma Triangula Georgia at Oklahoma Ohio State Penn State Big Red Invitational Denver BYU at Utah Utah State Cal State Fullerton	<u>Score M</u> 182.50 177.80 ar (2r 186.30 184.70 183.50 182.05 185.55 185.55 185.55 185.45	//L W W d) L W L W st) W L
Regular Sea Date NU 1/16 1/30 1/30 1/30 186.10 2/5 182.65 2/8 184.30 2/13 185.30	Opponentat MissouriMichiganat Oklahoma TriangulaGeorgiaat OklahomaOhio StatePenn StateBig Red InvitationalDenverBYUat UtahUtah StateCal State FullertonNorthern Coloradoat Arizona State	<u>Score W</u> 182.50 177.80 177.80 186.30 184.70 183.50 183.50 185.05 176.40 190.55 185.55 185.45 185.45 175.10 189.35	<u>//</u> ₩₩)_₩_₩ \$ \$ \$ \$ \$ \$ \$ \$ \$ \$ \$ \$ \$ \$ \$ \$ \$ \$
Regular Sea Date NU 1/16 1/30	Opponent at Missouri Michigan at Oklahoma Triangula Georgia at Oklahoma Ohio State Penn State Big Red Invitational Denver BYU at Utah Utah State Cal State Fullerton Northern Colorado at Arizona State Alabama	Score M 182.50 177.80 177.80 ar 186.30 (2r 188.50 183.50 182.05 (1 177.6.40 (1 169.20 190.55 185.55 185.45 1775.10 189.35 186.80 186.80	//L W W d) L W L W W U U L L W L L
Regular Sea Date NU 1/16 1/30	Opponent at Missouri Michigan at Oklahoma Triangula Georgia at Oklahoma Ohio State Penn State Big Red Invitational Denver BYU at Utah Utah State Cal State Fullerton Northern Colorado at Arizona State Alabama at Arizona	Score M 182.50 177.80 177.80 (2r 186.30 (84.70) 183.50 (182.05) 182.05 (1176.40) 169.20 (190.55) 185.55 (185.55) 185.45 (175.10) 189.35 (186.80) 186.80 (189.15)	<u>//</u> ₩₩)_₩_₩ \$ \$ \$ \$ \$ \$ \$ \$ \$ \$ \$ \$ \$ \$ \$ \$ \$ \$
Regular Sea Date NU 1/16 1/30	Opponentat MissouriMichiganat Oklahoma TriangulaGeorgiaat Oklahomaat Oklahomaat OklahomaOhio StatePenn StateBig Red InvitationalDenverBYUat UtahUtah StateCal State FullertonNorthern Coloradoat ArizonaCal State FullertonAlabamaat ArizonaCal State Fullertonat State Fullertonat Big Eight Champior	Score M 182.50 177.80 ar (2r 186.30 184.70 183.50 182.05 182.05 (1 169.20 (1 169.25 185.55 185.45 175.10 189.15 186.80 189.15 185.65 185.65 185.65	//LWWd)LWLWst)WWLLLWLLWst)
Regular Sea Date NU 1/16 1/30 1/31 1/35 1/30 1/30 1/30 1/30 1/30 1/30 1/30 1/30 1/30 1/30 1/30 1/30 1/30 1/30 1/30 1/30 1/30	Opponentat MissouriMichiganat Oklahoma TriangulaGeorgiaat OklahomaGeorgiaat OklahomaOhio StatePenn StateBig Red InvitationalDenverBYUat UtahUtah StateCal State FullertonNorthern Coloradoat Arizona StateAlabamaat ArizonaCal State Fullertonat Gal State Fullertonat Arizonacal State Fullertonat Big Eight Championvs. Oklahoma	Score M 182.50 177.80 177.80 2 186.30 184.70 183.50 183.50 182.05 (1 176.40 169.20 190.55 185.55 185.45 185.45 185.45 185.65 185.65 185.65 185.65 185.65 185.65 185.65 185.65 184.60 185.65 184.620	// W W d) L W L W st) W W L L L W L L W st) W
Regular Sea Date NU 1/16 1/30 1/31 1/35 1/30 1/30 1/30 1/30 1/30 1/30 1/30 1/30 1/30 1/30 1/30 1/30 1/30 1/30 1/30 1/30 1/30	Opponent at Missouri Michigan at Oklahoma Triangula Georgia at Oklahoma Ohio State Penn State Big Red Invitational Denver BYU at Utah Utah State Cal State Fullerton Northern Colorado at Arizona State Alabama at Arizona Cal State Fullerton at Arizona Cal State Fullerton at Arizona Cal State Fullerton at Arizona Cal State Fullerton at Big Eight Champior vs. Oklahoma vs. Missouri	Score M 182.50 177.80 177.80 (2r 186.30 184.70 183.50 183.50 182.05 (1 176.40 (2r 190.55 185.55 185.55 185.45 175.10 189.35 186.80 186.90 186.90 183.40	// W W d) L W L W t) W W L L L W L L L W st) W W L L L W St) W W L L L W St) W W
Regular Sea Date NU 1/16 1/16 1/30	Opponentat MissouriMichiganat Oklahoma TriangulaGeorgiaat OklahomaGeorgiaat OklahomaOhio StatePenn StateBig Red InvitationalDenverBYUat UtahUtah StateCal State FullertonNorthern Coloradoat Arizona StateAlabamaat Arizona StateAlabamaat ArizonaCal State Fullertonat Big Eight Champiorvs. Missouriat Iowa State	Score M 182.50 177.80 177.80 2 186.30 184.70 183.50 183.50 182.05 (1 176.40 169.20 190.55 185.55 185.45 185.45 185.45 185.65 185.65 185.65 185.65 185.65 185.65 185.65 185.65 184.60 185.65 184.620	// W W d) L W L W st) W W L L L W L L W st) W
Regular Sea Date NU 1/16 1/16 1/30 1/30 1/30 1/30 1/30 1/30 1/30 1/30 1/30 1/30 1/30 1/30 1/30 1/30 1/30 1/30 2/5 182.65 2/8 184.30 2/13 185.30 2/22 185.20 3/5 185.90 3/10 3/10 186.30 3/12 188.35	Opponentat MissouriMichiganat Oklahoma TriangulaGeorgiaat Oklahomaat Oklahomaat OklahomaOhio StatePenn StateBig Red InvitationalDenverBYUat UtahUtah StateCal State FullertonNorthern Coloradoat Arizona StateAlabamaat Arizona StateCal State Fullertonat Big Eight Champiorvs. Oklahomavs. Missouriat Iowa StateNew Mexicoat NCAA Midwest Regi	Score M 182.50 177.80 177.80 (2r) 186.30 184.70 183.50 182.05 182.05 (1 176.40 169.20 185.55 185.45 175.10 189.35 186.80 189.15 185.65 sships (1 186.80 183.40 178.20 181.85 onal (3	₩₩₩₩₩₩₩₩₩₩₩₩₩₩₩₩₩₩₩₩₩₩₩₩₩₩₩₩₩₩₩₩₩₩₩₩
Regular Sea Date NU 1/16 1/16 1/30	Opponentat MissouriMichiganat Oklahoma TriangulaGeorgiaat Oklahomaat OklahomaOhio StatePenn StateBig Red InvitationalDenverBYUat UtahUtah StateCal State FullertonNorthern Coloradoat ArizonaCal State FullertonNorthern Coloradoat Arizona StateAlabamaat ArizonaCal State Fullertonat Big Eight Champiorvs. Oklahomavs. Missouriat Iowa StateNew Mexicoat NCAA Midwest RegiUtah	Score M 182.50 177.80 177.80 177.80 ar (2r 186.30 184.70 183.50 183.50 182.05 (1 176.40 169.20 190.55 185.45 185.45 186.80 187.510 189.35 186.80 189.15 185.65 186.80 187.65 184.70 183.40 178.20 181.85 0nal 181.85 (3) 190.20 (3)	//WW/JLWLWst)WWst)WWWst)LLWLWWWSt)L
Regular Sea Date NU 1/16 1/16 1/30	Opponentat MissouriMichiganat Oklahoma TriangulaGeorgiaat OklahomaGeorgiaat OklahomaOhio StatePenn StateBig Red InvitationalDenverBYUat UtahUtah StateCal State FullertonNorthern Coloradoat Arizona StateAlabamaat Arizona StateAlabamaat Arizona StateAlabamaat ArizonaCal State Fullertonat Big Eight Champiorvs. Oklahomavs. Missouriat Iowa StateNew Mexicoat NCAA Midwest RegiUtahArizona State	Score M 182.50 177.80 177.80 (2r) 186.30 184.70 183.50 182.05 182.05 (1 176.40 169.20 185.55 185.45 175.10 189.35 186.80 189.15 185.65 sships (1 186.80 183.40 178.20 181.85 onal (3	₩₩₩₩₩₩₩₩₩₩₩₩₩₩₩₩₩₩₩₩₩₩₩₩₩₩₩₩₩₩₩₩₩₩₩₩
Regular Sea Date NU 1/16 1/16 1/30	Opponentat MissouriMichiganat Oklahoma TriangulaGeorgiaat OklahomaGeorgiaat OklahomaOhio StatePenn StateBig Red InvitationalDenverBYUat UtahUtah StateCal State FullertonAlabamaat Arizona StateAlabamaat Arizona StateAlabamaat Arizona StateNorthern Coloradoat Arizona StateAlabamaat Arizona StateNew Mexicoat NCAA Midwest RegiUtahArizona StateArizona StateArizona StateArizona StateArizona StateArizona StateArizona State	Score M 182.50 177.80 177.80 (2r 186.30 184.70 188.50 182.05 182.05 (1 176.40 (37.80) 185.55 185.45 175.10 189.35 186.80 189.15 185.65 181.85 183.40 178.20 181.85 (3190.20 187.10 (384.80)	≪×⊥⊥@≪%twuuuuuuuuuuuuuuuuuuuuuuuuuuuuuuuuuuuu
Regular Sea Date NU 1/16 1/16 1/30	Opponentat MissouriMichiganat Oklahoma TriangulaGeorgiaat OklahomaGeorgiaat OklahomaOhio StatePenn StateBig Red InvitationalDenverBYUat UtahUtah StateCal State FullertonNorthern Coloradoat Arizona StateAlabamaat Arizona StateCal State Fullertonat Big Eight Champiorvs. Oklahomavs. Oklahomavs. Missouriat NCAA Midwest RegiUtahArizona StateArizona StateArizona StateAtrizona StateAta Midwest RegiUtahArizona StateArizona State </td <td>Score M 182.50 177.80 177.80 (2r) 186.30 184.70 188.50 182.05 182.05 (176.40 169.20 190.55 185.55 185.45 175.10 189.35 186.80 189.15 186.50 183.40 177.20 181.85 0nal (3) 190.20 187.10 186.45 184.80 184.55 184.80</td> <td>≪≪×⊥⊥ġ≪≪≪ta⊥⊥≪⊥⊥×tb≪⊥ku vote</td>	Score M 182.50 177.80 177.80 (2r) 186.30 184.70 188.50 182.05 182.05 (176.40 169.20 190.55 185.55 185.45 175.10 189.35 186.80 189.15 186.50 183.40 177.20 181.85 0nal (3) 190.20 187.10 186.45 184.80 184.55 184.80	≪≪×⊥⊥ġ≪≪≪ta⊥⊥≪⊥⊥×tb≪⊥ku vote
Regular Sea Date NU 1/16 1/16 1/30	Opponentat MissouriMichiganat Oklahoma TriangulaGeorgiaat Oklahomaat OklahomaOhio StatePenn StateBig Red InvitationalDenverBYUat UtahUtah StateCal State FullertonNorthern Coloradoat ArizonaCal State Fullertonat Big Eight Champiorvs. Oklahomavs. Missouriat Iowa StateNextcoat Next Mexicoat NCAA Midwest RegiUtahArizona StateArizona StateArizona StateAtrizona StateAtrizona StateAtrizona StateAtrizona StateArizona StateAtrizona StateAtrizona StateAtrizona StateAtrizona StateAtrizona StateAtrizonaAtateat OklahomaHouston	Score M 182.50 177.80 177.80 177.80 186.30 184.70 183.50 183.50 183.50 182.05 176.40 169.20 190.55 185.45 185.45 185.45 185.45 184.80 187.510 189.35 186.80 189.35 186.60 183.40 1778.20 181.85 181.85 05 181.85 131 181.85 131 184.80 184.55 184.55 184.55	≪≪≪×××°××°××°××°××°××°××°××°××°××°××°××°
Regular Sea Date NU 1/16 1/16 1/30 1/30 1/30 1/30 1/30 1/30 1/30 1/30 1/30 1/30 1/30 1/30 1/30 1/30 1/30 1/30 2/5 182.65 2/8 184.30 2/13 185.20 3/5 185.20 3/10 186.30 3/12 189.05 3/26 188.35 4/1 188.75 4/9 187.05	Opponentat MissouriMichiganat Oklahoma TriangulaGeorgiaat OklahomaGeorgiaat OklahomaOhio StatePenn StateBig Red InvitationalDenverBYUat UtahUtah StateCal State FullertonNorthern Coloradoat Arizona StateAlabamaat Arizona StateAlabamaat Arizona StateAlabamaat Arizona StateNorthern Coloradoat Arizona StateAlabamaat Arizona StateNew Mexicoat NCAA Midwest RegiUtahArizona StateArizona State <tr< td=""><td>Score M 182.50 177.80 177.80 </td><td>עשראשאשt וואשעייד אשריד אשריד שנישאשער אשער אשר עשר אשר עשר אשר עשר אשר עשר אשר עשר אשר עשר אשר אשר עשר אשר עש</td></tr<>	Score M 182.50 177.80 177.80	עשראשאשt וואשעייד אשריד אשריד שנישאשער אשער אשר עשר אשר עשר אשר עשר אשר עשר אשר עשר אשר עשר אשר אשר עשר אשר עש
Regular Sea Date NU 1/16 1/16 1/30 1/30 1/30 1/30 1/30 1/30 1/30 1/30 1/30 1/30 1/30 1/30 1/30 1/30 1/30 1/30 2/5 182.65 2/8 184.30 2/13 185.20 3/5 185.20 3/10 186.30 3/12 189.05 3/26 188.35 4/1 188.75 4/9 187.05	Opponentat MissouriMichiganat Oklahoma TriangulaGeorgiaat OklahomaGeorgiaat OklahomaOhio StatePenn StateBig Red InvitationalDenverBYUat UtahUtah StateCal State FullertonAtrizona StateAlabamaat Arizona StateAlabamaat Arizona StateAlabamaat Arizona StateNorthern Coloradoat Arizona StateAlabamaat Arizona StateNew Mexicoat NCAA Midwest RegiUtahArizona StateArizona Stateat Oklahomadutah Stateat NCAA Midwest RegiUtahArizona StateArizona StateArizona StateArizona StateAtostonat NCAA ChampionshiAlabamaUtah	Score M 182.50 177.80 177.80 (2r 186.30 184.70 183.50 182.05 182.05 (1 176.40 169.20 190.55 185.55 185.55 185.45 175.10 189.35 186.80 188.15 186.50 181.85 181.85 181.85 181.85 190.20 187.10 187.10 186.45 184.80 187.20 187.10 187.20 187.10 186.55 182.25 0radia (3) 190.20 187.10 184.55 182.25 0s (10) 190.05 189.50	┐╷╙ѦѦѦҧҧѽѦѦѦӵӿҧҧӡӎӡѧҧҧҧҧҧҧҧҧҧ
Regular Sea Date NU 1/16 1/16 1/30 1/30 1/30 1/30 1/30 1/30 1/30 1/30 1/30 1/30 1/30 1/30 1/30 1/30 1/30 1/30 2/5 182.65 2/8 184.30 2/13 185.20 3/5 185.20 3/10 186.30 3/12 189.05 3/26 188.35 4/1 188.75 4/9 187.05	Opponentat MissouriMichiganat Oklahoma TriangulaGeorgiaat Oklahomaat Oklahomaat OklahomaOhio StatePenn StateBig Red InvitationalDenverBYUat UtahUtah StateCal State FullertonNorthern Coloradoat Arizona StateAlabamaat Arizona StateAlabamaat Arizona StateNew Mexicoat NCAA Midwest RegiUtahArizona StateArizona StateArizona StateArizona StateArizona StateArizona Stateat OklahomaArizona StateArizona StateArizona StateArizona MidabamaUtahAt OklahomaHoustonat NCAA ChampionshijAlabamaUtahat UCLA	Score M 182.50 177.80 177.80 (2r 186.30 184.70 188.50 182.05 184.70 183.50 182.05 (1 176.40 169.20 190.55 185.55 185.55 185.45 175.10 189.35 186.45 183.40 183.40 178.20 181.85 onal (3 190.20 187.10 186.45 184.80 184.55 182.22 186.45 184.80 189.55 186.55 185.55 185.65 183.40 178.20 181.85 184.80 184.80 184.55 185.25 185.65 182.25 186.45 189.50 189.50 189.50 189.50 188.80	ТТТФАААТтゆАААА; АТТТАТТАА; АТАба № 2 МТ
Regular Sea Date NU 1/16 1/16 1/30 1/30 1/30 1/30 1/30 1/30 1/30 1/30 1/30 1/30 1/30 1/30 1/30 1/30 1/30 1/30 2/5 182.65 2/8 184.30 2/13 185.20 3/5 185.20 3/10 186.30 3/12 189.05 3/26 188.35 4/1 188.75 4/9 187.05	Opponentat MissouriMichiganat Oklahoma TriangulaGeorgiaat Oklahoma TriangulaGeorgiaat OklahomaOhio StatePenn StateBig Red InvitationalDenverBYUat UtahUtah StateCal State FullertonNorthern Coloradoat Arizona StateAlabamaat Arizona StateAlabamaat Big Eight Champiorvs. Oklahomavs. Oklahomavs. Missouriat Iowa StateNew Mexicoat NCAA Midwest RegiUtahArizona StateArizona StateAlabamaat NCAA Midwest RegiUtahAtabamautah Stateat NCAA ChampionshiAlabamautahat UCLALSU	Score M 182.50 177.80 177.80 (2r 186.30 184.70 183.50 182.05 182.05 (1 176.40 169.20 190.55 185.55 185.55 185.45 175.10 189.35 186.80 188.15 186.50 181.85 181.85 181.85 181.85 190.20 187.10 187.10 186.45 184.80 187.20 187.10 187.20 187.10 186.55 182.25 0radia (3) 190.20 187.10 184.55 182.25 0s (10) 190.05 189.50	┐╷╙ѦѦѦҧҧѽѦѦѦӵӿҧҧӡӎӡѧҧҧҧҧҧҧҧҧҧ
Regular Sea Date NU 1/16 1/16 1/30 1/30 1/30 1/30 1/30 1/30 1/30 1/30 1/30 1/30 1/30 1/30 1/30 1/30 1/30 1/30 2/5 182.65 2/8 184.30 2/13 185.20 3/5 185.20 3/10 186.30 3/12 189.05 3/26 188.35 4/1 188.75 4/9 187.05	Opponentat MissouriMichiganat Oklahoma TriangulaGeorgiaat Oklahomaat OklahomaOhio StatePenn StateBig Red InvitationalDenverBYUat UtahUtah StateCal State FullertonNorthern Coloradoat Arizona StateAlabamaat Arizona StateAlabamaat Arizona StateAlabamaat Arizona StateNorthern Coloradoat Arizona StateAlabamaat Arizona StateNew Mexicoat NCAA Midwest RegiUtahArizona StateArizona State </td <td>Score M 182.50 177.80 177.80 177.80 182.50 184.70 183.50 184.70 183.50 182.05 177.80 183.50 182.05 1176.40 189.35 185.45 185.45 185.45 185.65 184.60 187.50 184.80 187.62 184.80 181.85 131.85 184.80 187.10 184.55 184.55 184.55 184.55 184.55 182.25 0x (10) 184.80 189.50 184.80 189.50 188.80 188.80 188.80 187.90</td> <td>ттт⊓∰≪≪≪тт₿≪≪≪акаттк≪ттт≪аастё≪</td>	Score M 182.50 177.80 177.80 177.80 182.50 184.70 183.50 184.70 183.50 182.05 177.80 183.50 182.05 1176.40 189.35 185.45 185.45 185.45 185.65 184.60 187.50 184.80 187.62 184.80 181.85 131.85 184.80 187.10 184.55 184.55 184.55 184.55 184.55 182.25 0x (10) 184.80 189.50 184.80 189.50 188.80 188.80 188.80 187.90	ттт⊓∰≪≪≪тт₿≪≪≪акаттк≪ттт≪аастё≪

		Arizona State	185.10 L
		Arizona	184.00 L
		Penn State	179.70 W
		Michigan State	178.80 W
400	•	5	
1989			
		son: 16-3 • Postsea	
Date			Score W/L
1/13	187.15	at Husky Classic	(1st)
		Arizona	186.15 W
		Oregon State	184.70 W
		at Washington	183.20 W
1/22	105 20	California	174.10 W
1/22	185.20 187.15	at Missouri	182.85 W
2/3 2/12	189.50	at UCLA Oklahoma	189.80 L 185.55 W
2/12	107.50	Missouri	180.15 W
2/24	190.80	at Iowa State	186.25 W
2/26	192.10	Masters Classic	(1st)
2/20	172.10	UCLA	189.75 W
		Michigan State	185.60 W
3/5	187.60	at Georgia	191.00 L
		Alabama	187.85 L
		Penn State	181.55 W
3/12	190.35	Winona State	177.75 W
3/18		at Big Eight Champio	nships (1st)
		at Oklahoma	190.90 W
		Missouri	186.50 W
		lowa State	185.65 W
3/25		Washington	190.95 W
4/1	192.40	at NCAA Midwest Reg	gional (2nd)
		at Utah	192.80 L
		Oklahoma	190.00 W
1/17	190.80	Arizona State	190.00 W
4/1/	190.00	NCAA Championship (hosted by Georgia)	os (4th)
		Georgia	192.65 L
		UCLA	192.60 L
		Alabama	192.10 L
		Utah	190.20 W
		Cal State Fullerton	189.45 W
		Arizona State	187.90 W
		Oregon State	187.90 W
		Oklahoma	187.05 W
		Florida	187.00 W
		Arizona Ohio State	186.50 W 186.40 W
		Onio State	100.40 W
199	0		
Regu	ılar Seas	son: 18-1 • Postsea	son: 12-5
Date		Opponent	Score W/L
1/21	185.50	Iowa State	175.50 W
		at Missouri	188.30 W
2/4	190.05	Masters Classic	(1st)
			189.40 W
		Cal State Fullerton	187.85 W 184.80 W
2/11	192.60	Washington at Oklahoma	184.80 W 191.50 W
2/11	172.00	vs. Maryland	182.10 W
2/17	190.50	at Shanico Inn-vitatio	nal (1st)
		at Oregon State	189.65 W
		Minnesota	186.65 W
		Washington	186.50 W
2/2	189.80	at Red & White Invite	(2nd)
		at Alabama	191.90 L
		Arizona	186.30 W
		Oregon State	185.55 W
	190.60	Illinois	184.40 W
3/19		at Iowa State	186.55 W
3/24	191.05	Big Eight Champions	hips (1st) 187.90 W
		Missouri Oklahoma	187.90 W
		Iowa State	186.30 W
3/31	190.90	Minnesota	188.15 W
4/6	191.225	at NCAA Midwest Reg	
		at Utah	194.95 L
		Arizona	188.775 W
		Oklahoma	187.825 W
		Arizona State	187.80 W
		Utah State	187.55 W



After earning All-America honors on bars in 1989, Michele Bryant won the 1990 NCAA vault title.

4/20 192.225	Utah Alabama Georgia UCLA LSU at Oregon State Cal State Fullerton Towson State	194.90 L 194.575 L 193.225 L 193.10 L 192.10 W 189.95 W 189.70 W 187.975 W
		187.975 W 187.175 W 187.175 W
	Ohio State	183.65 W
1991		

- 4	\mathbf{n}	0
	4	9

	son: 9-6 • Postse	
Date NU	Opponent	Score W/L
1/19 183.10	at Illinois Missouri Iowa State at Minnesota Oklahoma Masters Classic Alabama Arizona State	181.30 W
1/27 185.25	Missouri	182.65 W
2/3 186.95	Iowa State	179.95 W
2/11 186.25	at Minnesota	186.00 W
2/17 185.40	Oklahoma	185.90 L
2/24 187.20	Masters Classic	(2nd)
	Alabama	192.80 L
	Arizona State	186.65 W
3/1 188.50		ular (1st)
	Missouri at Iowa State	187.40 W
	at Iowa State	187.20 W
3/8 189.75	at Arizona State West Virginia at Alabama	194.05 L
3/12 185.00	West Virginia	185.85 L
3/16 189.95	at Alabama	194.20 L
3/23 189.90		ionships (2nd)
	Oklahoma at Missouri	191.15 L
	at Missouri	189.25 W
	lowa State	186.45 W
4/6 188.275	NCAA Midwest Reg	gional (6th)
	Utah	194.625 L 191.925 L 191.10 L
	at Arizona	191.925 L
	BYU Arizona State	191.10 L
	Arizona State	190.75 L
	Utah State	190.575 L
	Utah State Oklahoma	188.125 W
1992		
	407.D.	2.4

	son: 10-7 • Posts	eason: 2-4
Date NU	Opponent	Score W/L
1/19 185.70	SE Missouri State	184.55 W
1/25 187.40	at Alabama	193.30 L
2/1 188.25	at Missouri	190.35 L

2/7	167.95		188.65	L
2/16	187.60	Masters Classic		4th)
		Arizona	192.05	L
		Oregon State	192.00	L
0.000	400 70	Alabama	191.95	
	188.70	at Iowa State	187.75	
3/1	189.05	Illinois	187.95	
3/8	189.55	Auburn	189.10	W
3/16	190.00	at Utah State Invite		1st)
		at Utah State	189.95	W
		Southern Utah	187.80	W
		Boise State	185.90	
	191.25	Iowa State	186.60	W
3/28	189.95	at Big Eight Champic		
		Missouri	190.90	L
		Oklahoma	188.55	W
		at Iowa State	187.70	W
4/11	191.225			
		at Utah	197.075	
		Arizona	194.10	L
		Arizona State	191.95	L
		BYU	191.90	L
		Utah State	189.35	W
		Oklahoma	188.70	W
	•			

1993

177	-		-	
		son: 12-7 • Postse		
	NU			N/L
1/15	188.00	Oklahoma	184.10	W
1/22	189.05	at Washington	191.80	L
		Boise State	189.00	W
1/30	193.00	at Washington Boise State at Auburn	192.70	W
2/5	190.95	Air Force	169.10	W
2/13	191.15	at SE Missouri State	191.60	L
		Texas Woman's	188.05	W
2/19	191.90	at Iowa State	187.35	W
2/20	188.60	at Michigan State	189.75	L
		Northeastern	182.00	
3/1	190.35	Masters Classic	(2	nd)
		Michigan State	190.75	Ĺ
		Illinois	181.55	Ŵ
3/5	186.20	at Denver Quadrangu	lor (المہ כ
		at Denver Air Force Iowa State at Big Fight Champio	189.90	Ľ
		at Denver	188.00	Ē
		Air Force	142.00	Ŵ
3/14	189.60	lowa State	186.90	Ŵ
	193.30	at Big Eight Champio	nships (2	nd)
0, 20	.,	at Oklahoma	194.45	
		at Oklahoma Missouri	193.05	Ŵ
			190.30	
4/3	187.575	5 NCAA Midwest Regi		
., 0		Utah	196 975	
		Arizona	196.975 193.975	ī
		Arizona State	193.20	Ĺ
		Arizona Arizona State BYU	192.80	Ľ
		at Utah State	172.00	
		Oklahoma	187.90	i
Noto	In 1003	the NCAA Championshi		d to

Note: In 1993, the NCAA Championships changed to a two-day format for team competition. The top three teams from each session advanced to the Super Six Finals.



Current head coach Dan Kendig holds the Nebraska record for victories with 545 wins against only 207 losses. His 358 regular season and 187 postseason wins are also NU records. Kendig has led the Huskers to 11 NCAA Super Six Finals, and Husker squads have captured 15 conference championships during his 23-year career while taking four straight NCAA Regional titles from 2000 to 2003.

Dan Kendig 1994-Present

|--|

Regular Sea	son: 14-5 •	Postseason: 3-3
Date NU	Opponent	Score W/L
1/15 185.20	at Illinois	181.725 W

1/28 1	191.55 188.525 192.05		182.75 W 184.50 W 189.90 W 186.975 W
	193.30 186.85		177.05 W 186.975 W 194.625 L 187.275 L
3/4 1	188.325	at Shanico Inn-vitatio at Oregon State Penn State Minnesota Arizona Washington	193.725 Ĺ
3/19 1		Ohio State at Iowa State	186.75 W 190.70 W
4/9 1	190.10	NCAA Midwest Regio Utah BYU at Arizona State Arizona Oklahoma Utah State	
1995			

Regular Season: 19-4 • Postseason: 6-5 Date NU Opponent Score W/L 1/15 190.275 Utah State 188.40 W 188.675 W 1/21 190.50 Southern Utah

1/21 190.50	Southern Utah	188.675 W
	at Boise State	188.65 W
1/30 187.50	at Missouri	188.15 L
2/4 191.225	Oklahoma	188.675 W
2/10 192.225	Hearts Invitational	(1st)
	at N.C. State	189.70 W
	James Madison	184.675 W
	Rhode Island	184.025 W
2/16 191.40	at Iowa State	191.60 L
2/25 192.50	Masters Classic	(1st)
2/20 1/2.00	UCLA	191.225 W
	N.C. State	189.025 W
	George Weshington	
3/4 192.325	George Washington at Ohio State	188.775 W
3/12 193.25	at Bulldog Invite	(3rd)
	at Georgia	197.625 L
	UCLA	196.475 L
	California	191.825 W
	Penn State	191.55 W
	Massachusetts	190.525 W
3/17 193.575	lowa State	190.15 W
3/20 193.55 3/25 194.45	Minnesota	191.475 W
3/25 194.45	at Big Eight Champio	onships (1st)
	Oklahoma Iowa State	192.85 W
	iowa otate	171.20
	at Missouri	190.875 W
4/8 194.725	NCAA Midwest Regi	onal (2nd)
	Utah	196.625 L 194.05 W
	BYU	194.05 W
	Arizona State	193.25 W
	Arizona	192.875 W
	Utah State	191.95 W
	Oklahoma	191.125 W
4/20 191.75	NCAA Championship	os (11th)
	Preliminaries - Sessio	nl (5th)
	at Georgia Michigan Utah	196.825 L
	Michigan	195.70 L
	Utah	195.325 L
	LSU	193.025 L
	West Virginia	193.025 L 189.65 W
	West Highlid	107.00 11
1996		
Regular Sea	son: 19-3 • Postsea	ason: 6-5
Date NU	Opponent	Score W/L
1/1/ 100 775	at low Ctata	100 40 \//

Negu	lai Jea:	5011. 17-5 • 1	0515685011. 0-	J
Date	NU	Opponent	Score V	V/L
1/14	189.775	at lowa State	189.60	W
1/19	189.45	at Alabama	195.725	L
		Penn State	191.70	L

1/27	193.425 193.875	at Oklahoma 189.775 W Denver 188.775 W
	194.25 193.925	Texas Woman's185.60Wat Boise State189.85Wat Arizona State195.85LCalifornia191.40W
2/25	193.80	Utah State190.775 WMasters Classic(1st)Michigan193.20 WWashington190.125 W
3/3 3/9 3/16	193.725 193.125 194.15	Ball State188.90WIowa State191.80Wat Minnesota192.95Wat Penn State192.875W
	195.75 195.05	vs. West Virginia 191.775 W Southern Utah 192.00 W at Big Eight Championships (1st) at Iowa State 194.15 W
4/13	195.30	Oklahoma 192.425 W Missouri 187.55 W at NCAA Midwest Regional (3rd) at Utah Arizona 196.675 L BYU 194.925 W
4/25	193.95	Arizona State194.075 WUtah State193.05 WDenver191.95 Wat NCAA Championships(10th)(hosted by Alabama)Preliminaries - Session IPreliminaries - Session I(4th)Georgia196.40 LUCLA195.30 LMichigan193.975 LPenn State192.70 WDYUL195.50 H
199	7	BYU 192.50 W
Reg	ular Seas	son: 22-2 • Postseason: 6-9-1
Date 1/11	<u>NU</u> 193.675	Opponent (Rank) Score W/L at Iowa State Triangular (1st)
17 1 1	175.075	at Iowa State 191.675 W
1/20	193.725	SE Missouri St. 187.40 W at Southern Utah 190.75 W
1/24	194.025	at Missouri 189.40 W
1/2/	195.45	at Schnucks Quadrangular (1st) at SE Missouri State 192.075 W
		Western Michigan 190.20 W Texas Woman's 188.80 W
2/1	195.25	Oklahoma 187.85 W
2/9	195.575	at Michigan (3) 197.30 L Illinois State 189.80 W
	194.40	Denver 192.05 W
2/23	196.625	Masters Classic (1st) Arizona State (12) 195.60 W
		California 191.50 W Eastern Michigan (14) 188.675 W
3/1	196.275	Iowa State (23) 195.10 W
3/7	194.275	at Shanico Inn-vitational (2nd) UCLA (8) 196.50 L
		Arizona (21) 193.40 W
		Denver (23) 191.25 W
3/16	195.675	UC Davis 187.425 W Penn State (23) 194.725 W
3/22	196.20	at Big 12 Championships (1st)
		at Oklahoma 196.075 W Iowa State (13) 195.475 W
4/5	195.15	Missouri 192.175 W NCAA Midwest Regional (3rd)
		at Utah 195.70 L
		Arizona State 195.225 L BYU 194.025 W
		BYU 193.875 W
A / A -	10/ 005	Utah State 193.675 W Denver 192.525 W
4/17	196.025	Utah State 193.675 W Denver 192.525 W at NCAA Preliminaries (3rd)
4/17	196.025	Utah State 193.675 W Denver 192.525 W

	Utah* Penn State LSU	193.825	W
4/18 195.25	NCAA Super Six Fin	als (6 [.]	th)
	UCLA	197.15	L
	Arizona State	196.85	L
	Georgia	196.60	L
	Michigan	196.50	L
	at Florida	196.425	L

Note: Nebraska advanced to the Super Six Finals on the basis of a tie-breaker.

1998

Regular Sea	son: 14-4 • Postsea	ason: 2-4
Date NU	Opponent (Rank)	Score W/L
1/10 189.35	at Maui Invitational	(2nd)
	Arizona State (3)	191.00 L
	Oklahoma	185.225 W
	lowa	184.975 W
1/16 191.10	at Denver	190.30 W
1/31 194.65	Missouri	190.125 W
2/8 190.55	at Oklahoma	192.725 L
2/15 194.95	lowa State (25)	193.775 W
2/20 193.75	at ASU UNO's Classi	c (3rd)
	at Arizona State (11)	
	BYU (13)	194.20 L
	Illinois (18)	192.825 W
2/28 193.35	Masters Classic	(1st)
	Michigan State (17)	193.30 W
	Kentucky (8)	192.35 W
	Rhode Island	190.075 W
3/3 194.625	at Iowa State (21)	194.55 W
3/14 195.60	at Penn State (15)	194.125 W
3/21 196.55	Big 12 Championship	os (1st)
	Iowa State (13)	195.80 W
	Oklahoma	193.50 W
	Missouri	191.925 W
4/4 194.275	NCAA Midwest Regi	
	Utah	195.575 L
	BYU	195.50 L
	at Arizona State	195.025 L
	Arizona	194.75 L
		193.125 W
	Utah State	191.175 W
1999		
	son: 19-2 • Postsea	ason: 7-8
Date NU	Opponent (Rank)	Score W/L

Date NU	Opponent (Rank)	Score W/L
1/15 193.725	at Iowa State Invite	(1st)
	at Iowa State	192.575 W
	Michigan State (15)	190.225 W
	Winona State	182.525 W
1/22 190.25	at Washington Triang	gular (3rd)
	at Washington (19)	193.00 L
	Arizona (18)	190.35 L
1/29 194.55	at Missouri	192.575 W
2/5 194.35	Oklahoma (11)	193.075 W
2/13 195.025	at Michigan State Inv	
	at Michigan State	193.05 W
	Illinois-Chicago (22)	191.35 W
0/00 40/ 075	Towson	191.25 W
2/22 196.075	Oregon State (14)	194.575 W
2/20 105 725	Brigham Young (22)	193.40 W
2/28 195.725	Masters Classic	(1st) 195.25 W
	Arizona State (8) Maryland	195.25 W 195.20 W
	California	188.85 W
3/6 195.725	at BYU	194.625 W
3/14 196.25	Penn State (5)	195.80 W
3/20 195.20	lowa State (20)	194.85 W
3/27 196.75	at Big 12 Champions	
0,2, 1,0.,0	lowa State (16)	195.60 W
	Oklahoma (18)	194.95 W
	at Missouri	194.55 W
4/10 196.325	Region 3 Champions	ships (2nd)
	Michigan	196.75 Ĺ
	Arizona	193.625 W
	Oklahoma	193.225 W
	Illinois	193.10 W
	Illinois-Chicago	192.40 W

4/22	196.225	at NCAA Preliminari	es - II (3	Brd)
		Georgia	197.025	L
		Michigan	196.575	L
		at Utah	195.475	W
		Penn State	194.775	W
		Florida	194.00	W
4/23	194.80	NCAA Super Six Fin	als (d	5th)
		(hosted by Utah)		
		Georgia	196.85	L
		Michigan	196.55	L
		Alabama	195.95	L
		Arizona State	195.90	L
		UCLA	195.85	L

2000

Regular Season: 25-5 • Postseason: 11-4

<u>Date NU</u> 1/8 193.325	Opponent (Rank)	ie (4th)
170 170.020	Alabama (2)	195.75 L
	at Georgia (1) Michigan (4)	195.40 L 194.925 L
	UCLA (3)	193.225 W
	Florida (9)	193.025 W
1/14 195.65 1/21 194.25	at Iowa State at Bermuda Challeng	194.475 W e (1st)
1/21 1/4.25	Brown	184.725 W
	Cornell	181.375 W
	Alaska-Anchorage M.I.T.	180.075 W 169.30 W
1/29 195.70	Missouri	194.325 W
2/4 195.40	at Oklahoma (15)	194.10 W
2/11 195.15	at Kentucky vs. Illinois	194.50 W 194.00 W
	vs. James Madison	187.225 W
2/15 196.60 2/18 196.275	lowa State (8)	192.25 W
2/10 190.2/5	at Florida SunTrust In at Florida (19)	196.025 W
	New Hampshire (18)	193.575 W
2/27 196.775	Towson Masters Classic	191.725 W (1st)
2/2/ 1/0.//3	Masters Classic West Virginia (13)	195.475 W
	Southern Utah	193.075 W
3/3 196.80	Utah State at Shanico Inn-vitatio	192.75 W nal (2nd)
5/5 1/0.00	at Oregon State (24)	
	BYU (10)	194.975 W
3/12 196.875	Seattle Pacific Iowa	188.875 W 191.625 W
3/13 196.775	BYU (12)	194.325 W
3/18 196.75	at Big 12 Champions	hips (2nd)
	at Iowa State (8) Oklahoma (10)	196.775 L 195.55 W
	Missouri	194.35 W
4/1 196.875	at Region 3 Champio LSU	nships (1st) 195.65 W
	Arizona State	195.50 W
	at Arizona	194.10 W
	Illinois-Chicago Missouri	193.65 W 190.975 W
4/13 196.00	at NCAA Preliminarie	
	(hosted by Boise Stat	
	UCLA Michigan	197.25 L 195.925 W
	Penn State	195.35 W
	Iowa State	195.325 W 194.175 W
4/14 196.725	West Virginia NCAA Super Six Fina	ls (4th)
	(hosted by Boise Stat	e)
	UCLA Utah	197.30 L 196.875 L
	Georgia	196.80 L
	Alabama	196.50 W
0004	Michigan	195.725 W
2001		_

Regular Season: 18-1 • Postseason: 8-6-1DateNUOpponent (Rank)ScoreW/L1/5194.95at Maui Invitational(2nd)UCLA (1)196.20LArizona State (11)191.525W



Shelly Bartlett was a finalist for the 1997 NCAA Woman of the Year award.

1/14 195.225 1/19 195.500 1/28 197.025 2/3 196.025 2/10 197.05	at Iowa State at Missouri Oklahoma (9) at West Virginia Invit at West Virginia (17) Penn State (10)	196.60 W 194.925 W
2/24 197.375	James Madison Masters Classic Denver (21)	190.10 W (1st) 193.70 W 192.825 W
3/4 197.325 3/12 197.525 3/16 197.10	Iowa State (9) at Arizona State Invit at Arizona State (8)	196.625 W 197.00 W te (1st) 195.575 W
3/24 197.65	Kentucky Iowa (12) Big 12 Championshi Iowa State (9) at Oklahoma (20)	194.35 W 193.425 W ps (1st) 197.05 W 196.70 W
4/7 196.20	Missouri NCAA South Central F Oklahoma Arizona	193.675 W
4/19 196.20	Penn State Washington Illinois State at NCAA Preliminario	
	at Georgia Utah Stanford Arizona State	197.10 L 196.575 L 195.40 W 194.775 W
4/20 196.025	UCLA at Georgia Michigan Alabama	197.575 L 197.40 L 197.275 L 196.55 L
	Utah	196.025 T

2002

Regular Season: 14-2 • Postseason: 9-6		
Date NU	Opponent (Rank)	Score W/L
	at Georgia (2)	196.875 L
1/13 194.60	lowa (16)	193.225 W
1/18 196.025	at Iowa State (8)	195.70 W
1/7 195.95	Missouri	194.70 W
2/2 196.10	at Alabama (5)	196.925 L



The 2002 Huskers made the NCAA Super Six Finals for the fourth consecutive season, posting a fifth-place finish at the meet.

2/14 196.875	at Hearts Invitational	(1st)
2,	Auburn	195.80 W
	at N.C. State (24)	194.475 W
	William & Mary	191.55 W
2/23 197.15	Masters Classic	(1st)
2/23 177.13	West Virginia (25)	194.75 W
	Arizona State (16)	
	Ohio State	193.60 W
3/3 196.575	Penn State (23)	195.475 W
3/10 196.95	lowa State (10)	195.10 W
3/23 196.725		
3/23 170.723	Big 12 Championship	104 40 \
	Iowa State (8) Oklahoma (6)	170.00 VV
		190.123 VV
4/6 195.925	Missouri	195.475 W
4/0 193.923	at NCAA Northeast R	
	Michigan (5)	195.60 W 195.475 W
	George Washington	192.6/5 W
	at Penn State Pittsburgh 19	192.225 W
4/40 40/ 575	Pittsburgh	90.975 W
4/18 196.575	at NCAA Preliminarie	
	(hosted by Alabama)	40/ 775
	Utah	196.775 L
	Georgia	196.65 L
	Michigan	196.175 W
	LSU	195.85 W
4/40 40/ 405	Arizona	194.975 W
4/19 196.425	NCAA Super Six Fina	als (5th)
	at Alabama	197.575 L
	ocorgiu	177.25 L
	UCLA	197.15 L
	Utah	196.95 L
	Stanford	196.025 W
2003		
	son: 20-1 • Postsea	
Date NU	<u>Opponent (Rank)</u>	
1/4 196.45	opponent (Rank)	195.40 W
1/4 196.45		
1/11 170./0	at Super Six Challeng at Georgia (2)	ge (2nd) 197.325 L
		177.JZJ L

1/4 196.45	at Georgia (2)	195.40 W
1/11 196.70	at Super Six Challen	ge (2nd)
	at Georgia (2)	197.325 L
	Florida (8)	196.575 W
	Alabama (3)	196.00 W
	Penn State (19)	194.375 W
	Oklahoma (12)	193.275 W
1/18 197.125	at Iowa (24)	195.075 W
1/24 196.10	at Missouri (24)	193.00 W
1/26 197.475	vs. Alabama (5)	197.175 W
2/1 197.175	vs. Oklahoma (17)	195.75 W
2/7 196.275	at Iowa State (21)	195.275 W
2/14 196.70	at Ohio State (24)	195.575 W
2/23 198.025		(1st)
	Washington (12)	196.725 W
	LSU (14)	196.025 W
	Kent State (18)	192.90 W
3/1 197.425		194.90 W
3/14 197.50	at Michigan (14)	197.225 W
3/23 198.30	vs. Iowa State	197.05 W

3/29 197.50			
	at Big 12 Champions	hips (1st)	
	Oklahoma	197.025 W	
	at Missouri	196.70 W	4
	Iowa State	195.70 W	
4/12 196.65	at NCAA West Regio		
	LSU	195.70 W	
	at Washington	195.675 W	
	Cal State Fullerton	193.175 W	
	San Jose State	192.875 W	
	Boise State	192.875 W	
4/24 197.325	NCAA Preliminaries	(1st)	
	Utah	196.85 W	
	Georgia	196.625 W	
	Florida	196.325 W	
	Stanford	196.20 W	
	Auburn	193.525 W	4
4/25 197.125	NCAA Super Six Fina	als (4th)	
	UCLA	197.825 L	
	Alabama	197.275 L	
	Georgia	197.15 L	
	Michigan	196.05 W	
	Utah	195.30 W	
2004			1
Regular Sea	son: 9-5-1 • Postse	ason: 0-4	1
Date NU			
1/11 196.55	Michigan (5)	195.075 W	
1/16 194.325	at Utah (1)	196.90 L	
1/23 196.275	at Iowa State (4)	196.925 L	
1/31 197.75	Missouri (12)	195.65 W	
2/6 196.60	at Oklahoma (10)	196.35 W	
2/15 197.10	Ohio State	193.825 W	
2/21 196.60	at Denver (21)	196.425 W	
2/20 196.525	Masters Classic	(1st)	
	Florida (5)	196.35 W	:
	Arizona State	195.625 W	-
	Illinois	194.025 W	
3/6 196.75	at Minnesota (25)	196.625 W	
3/14 198.00	lowa State (9)	198.00 T	
3/20 196.175	at Big 12 Champions	hips (4th)	
0,20 1,0.1,0	Oklahoma	196.95 L	:
	at Iowa State	196.925 L	
	at IOwa State		
4/0 40/ 075	Missouri	196.425 L	
4/3 196.375	at NCAA Southeast Re	egional (2nd)	
	UCLA	197.325 L	
	North Carolina	196.35 W	
	West Virginia	195.275 W	
	Maryland	194.575 W	
	NI (State	194 375 W/	
//15 196 150	N.C. State	194.375 W	
4/15 196.150	at NCAA Preliminarie		
4/15 196.150	at NCAA Preliminarie (hosted by UCLA)	es (10th)	
4/15 196.150	at NCAA Preliminarie (hosted by UCLA) Florida	es (10th) 196.85 L	
4/15 196.150	at NCAA Preliminarie (hosted by UCLA)	es (10th)	
4/15 196.150	at NCAA Preliminarie (hosted by UCLA) Florida	es (10th) 196.85 L	
4/15 196.150	at NCAA Preliminarie (hosted by UCLA) Florida Stanford	es (10th) 196.85 L 196.85 L	
4/15 196.150	at NCAA Preliminarie (hosted by UCLA) Florida Stanford Georgia	es (10th) 196.85 L 196.85 L 196.775 L	
	at NCAA Preliminarie (hosted by UCLA) Florida Stanford Georgia Oklahoma	es (10th) 196.85 L 196.85 L 196.775 L 195.75 W	
2005	at NCAA Preliminarie (hosted by UCLA) Florida Stanford Georgia Oklahoma Iowa	es (10th) 196.85 L 196.85 L 196.775 L 195.75 W 194.775 W	
<mark>2005</mark> Regular Sea	at NCAA Preliminarie (hosted by UCLA) Florida Stanford Georgia Oklahoma Iowa son: 11-5 • Postset	 (10th) 196.85 L 196.775 L 195.75 W 194.775 W ason: 10-8 	
2005 Regular Sea Date NU	at NCAA Preliminarie (hosted by UCLA) Florida Stanford Georgia Oklahoma Iowa son: 11-5 • Postse Opponent (Rank)	es (10th) 196.85 L 196.85 L 196.775 L 195.75 W 194.775 W ason: 10-8 Score W/L	
2005 Regular Sea Date NU 1/7 194.20	at NCAA Preliminarie (hosted by UCLA) Florida Stanford Georgia Oklahoma Iowa son: 11-5 • Postsea Opponent (Rank) at Michigan (7)	es (10th) 196.85 L 196.85 L 196.775 L 195.75 W 194.775 W ason: 10-8 <u>Score W/L</u> 195.90 L	
2005 Regular Sea Date NU	at NCAA Preliminarie (hosted by UCLA) Florida Stanford Georgia Oklahoma Iowa son: 11-5 • Postse Opponent (Rank)	es (10th) 196.85 L 196.85 L 196.775 L 195.75 W 194.775 W ason: 10-8 Score W/L	
2005 Regular Sea Date NU 1/7 194.20	at NCAA Preliminarie (hosted by UCLA) Florida Stanford Georgia Oklahoma Iowa son: 11-5 • Postsea Opponent (Rank) at Michigan (7)	es (10th) 196.85 L 196.85 L 196.775 L 195.75 W 194.775 W ason: 10-8 <u>Score W/L</u> 195.90 L	
2005 Regular Sea Date NU 1/7 194.20 1/17 192.65 1/21 196.675	at NCAA Preliminarie (hosted by UCLA) Florida Stanford Georgia Oklahoma Iowa son: 11-5 • Postsea Opponent (Rank) at Michigan (7) at UCLA (2) at Florida (10)	es (10th) 196.85 L 196.775 L 195.75 W 194.775 W ason: 10-8 Score Score W/L 195.90 L 197.05 L 196.95 L	
2005 Regular Sea Date NU 1/7 194.20 1/17 192.65 1/21 196.675 1/28 196.80	at NCAA Preliminarie (hosted by UCLA) Florida Stanford Georgia Oklahoma Iowa son: 11-5 • Postset Opponent (Rank) at Michigan (7) at UCLA (2) at Florida (10) at Missouri	25 (10th) 196.85 L 196.775 L 195.75 W 194.775 W ason: 10-8 Score Score W/L 195.90 L 197.05 L 196.95 L 195.575 W	
2005 Regular Sea Date NU 1/7 194.20 1/17 192.65 1/21 196.675 1/28 196.80 2/5 196.775	at NCAA Preliminarie (hosted by UCLA) Florida Stanford Georgia Oklahoma Iowa son: 11-5 • Postsee Opponent (Rank) at Michigan (7) at UCLA (2) at Florida (10) at Missouri Oklahoma (10)	196.85 L 196.85 L 196.75 L 195.75 W 194.775 W ason: 10-8 Score Score W/L 195.90 L 197.05 L 196.95 L 195.90 L 196.95 L 195.575 W 195.575 W 195.725 W	
2005 Regular Sea Date NU 1/7 194.20 1/17 192.65 1/21 196.675 1/28 196.80 2/5 196.775 2/11 196.775	at NCAA Preliminarie (hosted by UCLA) Florida Stanford Georgia Oklahoma Iowa son: 11-5 • Postsee Opponent (Rank) at Michigan (7) at UCLA (2) at Florida (10) at Missouri Oklahoma (10) at Iowa State (10)	255 (10th) 196.85 L 196.755 L 196.775 W 194.775 W 194.775 W ason: 10-8 Score W/L 195.90 L 197.05 L 195.90 L 195.575 W 195.575 W 195.725 W 196.925 L	
2005 Regular Sea Date NU 1/7 194.20 1/17 192.65 1/21 196.675 1/28 196.80 2/5 196.775 2/11 196.775 2/20 196.65	at NCAA Preliminarie (hosted by UCLA) Florida Stanford Georgia Oklahoma Iowa son: 11-5 • Postser Opponent (Rank) at Michigan (7) at UCLA (2) at Florida (10) at Missouri Oklahoma (10) at lowa State (10) Utah (1)	196.85 L 196.85 L 196.775 L 195.75 W 194.775 W ason: 10-8 Score W/L 195.90 L 197.05 L 196.95 L 195.575 W 195.725 W 196.925 L 196.00 W	
2005 Regular Sea Date NU 1/7 194.20 1/17 192.65 1/21 196.675 1/28 196.80 2/5 196.775 2/11 196.775	at NCAA Preliminarie (hosted by UCLA) Florida Stanford Georgia Oklahoma Iowa son: 11-5 • Postsea Opponent (Rank) at Michigan (7) at UCLA (2) at Florida (10) at Missouri Oklahoma (10) at lowa State (10) Utah (1) Masters Classic	196.85 L 196.85 L 196.775 L 195.75 W 194.775 W ason: 10-8 Score Score W/L 195.90 L 197.05 L 196.95 L 195.725 W 196.925 L 196.60 W (1st)	
2005 Regular Sea Date NU 1/7 194.20 1/17 192.65 1/21 196.675 1/28 196.80 2/5 196.775 2/11 196.775 2/20 196.65	at NCAA Preliminarie (hosted by UCLA) Florida Stanford Georgia Oklahoma Iowa son: 11-5 • Postsea Opponent (Rank) at Michigan (7) at UCLA (2) at Florida (10) at Missouri Oklahoma (10) at Iowa State (10) Utah (1) Masters Classic Kentucky	196.85 L 196.85 L 196.775 L 195.75 W 194.775 W ason: 10-8 Score W/L 197.05 L 196.95 L 196.95 L 195.75 W 195.75 W 196.95 L 196.95 L 196.95 L 196.95 W 196.925 W 196.60 W (1st) 194.90	
2005 Regular Sea Date NU 1/7 194.20 1/17 192.65 1/21 196.675 1/28 196.80 2/5 196.775 2/11 196.775 2/20 196.65	at NCAA Preliminarie (hosted by UCLA) Florida Stanford Georgia Oklahoma Iowa son: 11-5 • Postsea Opponent (Rank) at Michigan (7) at UCLA (2) at Florida (10) at Missouri Oklahoma (10) at lowa State (10) Utah (1) Masters Classic	196.85 L 196.85 L 196.775 L 195.75 W 194.775 W ason: 10-8 Score Score W/L 195.90 L 197.05 L 196.95 L 195.725 W 196.925 L 196.60 W (1st)	
2005 Regular Sea Date NU 1/7 194.20 1/17 192.65 1/21 196.675 1/28 196.80 2/5 196.775 2/11 196.775 2/20 196.65	at NCAA Preliminarie (hosted by UCLA) Florida Stanford Georgia Oklahoma Iowa son: 11-5 • Postsee Opponent (Rank) at Michigan (7) at UCLA (2) at Florida (10) at UCLA (2) at Florida (10) at lowa State (10) Utah (1) Masters Classic Kentucky Denver (10)	196.85 L 196.85 L 196.775 L 195.75 W 194.775 W ason: 10-8 Score W/L 197.05 L 196.95 L 196.95 L 195.75 W 195.75 W 196.95 L 196.95 L 196.95 L 196.95 W 196.925 W 196.60 W (1st) 194.90	
2005 Regular Sea Date NU 1/7 194.20 1/17 192.65 1/21 196.675 1/28 196.80 2/5 196.775 2/11 196.775 2/20 196.65 2/27 196.725	at NCAA Preliminarie (hosted by UCLA) Florida Stanford Georgia Oklahoma Iowa son: 11-5 • Postsee Opponent (Rank) at Michigan (7) at UCLA (2) at Florida (10) at Nissouri Oklahoma (10) at Iowa State (10) Utah (1) Masters Classic Kentucky Denver (10) Auburn (20)	285 (10th) 196.85 L 196.85 L 196.75 L 195.75 W 194.775 W 194.775 W ason: 10-8 Score W/L 195.90 L 197.05 L 195.75 W 195.75 W 195.75 W 195.725 W 196.925 L 196.60 W 194.45 W 194.45 W 194.45 W	
2005 Regular Sea Date NU 1/7 194.20 1/17 192.65 1/21 196.675 1/28 196.80 2/5 196.775 2/11 196.775 2/20 196.65	at NCAA Preliminarie (hosted by UCLA) Florida Stanford Georgia Oklahoma Iowa son: 11-5 • Postsee Opponent (Rank) at Michigan (7) at UCLA (2) at Florida (10) at Missouri Oklahoma (10) at Iowa State (10) Utah (1) Masters Classic Kentucky Denver (10) Auburn (20) Minnesota (19)	es (10th) 196.85 L 196.775 L 195.75 W 194.775 W 194.775 W 194.775 W 194.775 W 195.75 W 195.75 W 195.75 W 195.75 W 195.75 W 195.725 W 196.925 L 196.60 W (1st) 194.90 W 194.45 W 194.05 W 194.85 W	
2005 Regular Sea Date NU 1/7 194.20 1/17 192.65 1/21 196.675 1/28 196.80 2/5 196.775 2/11 196.775 2/20 196.65 2/27 196.725 3/6 196.15	at NCAA Preliminarie (hosted by UCLA) Florida Stanford Georgia Oklahoma Iowa son: 11-5 • Postser Opponent (Rank) at Michigan (7) at UCLA (2) at Florida (10) at Missouri Oklahoma (10) at lowa State (10) Utah (1) Masters Classic Kentucky Denver (10) Auburn (20) Minnesota (19) Air Force	285 (10th) 196.85 L 196.775 L 195.75 W 194.775 W 194.775 W ason: 10-8 Score W/L 195.90 L 195.90 L 195.90 L 195.75 W 195.755 W 196.95 L 195.755 W 196.60 W (1st) 194.90 194.45 W 194.45 W 194.85 W 188.875 W	
2005 Regular Sea Date NU 1/7 194.20 1/17 192.65 1/21 196.675 1/28 196.80 2/5 196.775 2/11 196.775 2/20 196.65 2/27 196.725 3/6 196.15 3/13 197.10	at NCAA Preliminarie (hosted by UCLA) Florida Stanford Georgia Oklahoma Iowa son: 11-5 • Postsea Opponent (Rank) at Michigan (7) at UCLA (2) at Florida (10) at Missouri Oklahoma (10) at Iowa State (10) Utah (1) Masters Classic Kentucky Denver (10) Auburn (20) Minnesota (19) Air Force Iowa State (10)	196.85 L 196.85 L 196.775 L 195.75 W 194.775 W ason: 10-8 Score W/L 195.75 L 195.75 L 195.75 L 195.70 L 196.95 L 195.755 W 195.725 W 196.925 L 196.925 L 196.925 L 194.45 W 194.45 W 194.45 W 194.45 W 194.85 W 188.875 W 196.275 W	
2005 Regular Sea Date NU 1/7 194.20 1/17 192.65 1/21 196.675 1/28 196.80 2/5 196.775 2/11 196.775 2/20 196.65 2/27 196.725 3/6 196.15	at NCAA Preliminarie (hosted by UCLA) Florida Stanford Georgia Oklahoma Iowa son: 11-5 • Postsee Opponent (Rank) at Michigan (7) at UCLA (2) at Florida (10) at UCLA (2) at Florida (10) at lowa State (10) Utah (1) Masters Classic Kentucky Denver (10) Auburn (20) Minnesota (19) Air Force Iowa State (10) at Arkansas Quadran	es (10th) 196.85 L 196.775 L 195.75 W 194.775 W 194.775 W 194.775 W 194.775 W 194.775 W 195.90 L 195.90 L 195.95 L 195.75 W 195.725 W 195.725 W 196.925 L 196.90 W (1st) 194.90 W 194.45 W 194.85 W 194.85 W 196.275 W gular (2nd)	
2005 Regular Sea Date NU 1/7 194.20 1/17 192.65 1/21 196.675 1/28 196.80 2/5 196.775 2/11 196.775 2/20 196.65 2/27 196.725 3/6 196.15 3/13 197.10	at NCAA Preliminarie (hosted by UCLA) Florida Stanford Georgia Oklahoma Iowa son: 11-5 • Postsee Opponent (Rank) at Michigan (7) at UCLA (2) at Florida (10) at Missouri Oklahoma (10) at Iowa State (10) Utah (1) Masters Classic Kentucky Denver (10) Auburn (20) Minnesota (19) Air Force Iowa State (10) at Arkansas Quadran UCLA (5)	255 (10th) 196.85 L 196.85 L 196.75 L 195.75 W 194.775 W 194.775 W ason: 10-8 Score W/L 195.90 L 197.05 L 195.75 W 195.75 W 195.75 W 195.725 L 196.60 W (1st) 194.90 194.45 W 194.45 W 194.45 W 194.85 W 194.85 W 194.85 W 194.85 W 194.85 W 196.275 W 196.275 W 196.85 L	
2005 Regular Sea Date NU 1/7 194.20 1/17 192.65 1/21 196.675 1/28 196.80 2/5 196.775 2/11 196.775 2/20 196.65 2/27 196.725 3/6 196.15 3/13 197.10	at NCAA Preliminarie (hosted by UCLA) Florida Stanford Georgia Oklahoma Iowa son: 11-5 • Postsee Opponent (Rank) at Michigan (7) at UCLA (2) at Florida (10) at Missouri Oklahoma (10) at lowa State (10) Utah (1) Masters Classic Kentucky Denver (10) Auburn (20) Minnesota (19) Air Force Iowa State (10) at Arkansas Quadran UCLA (5) Arkansas (14)	285 (10th) 196.85 L 196.85 L 196.75 L 195.75 W 194.775 W 194.775 W ason: 10-8 Score W/L 195.90 L 197.05 L 195.75 W 195.75 W 195.75 W 196.95 L 196.95 L 196.60 W (1st) 194.90 194.45 W 194.50 W 194.50 W 194.85 W 196.85 L 195.625 W	
2005 Regular Sea Date NU 1/7 194.20 1/17 192.65 1/21 196.675 1/28 196.80 2/5 196.775 2/11 196.775 2/20 196.65 2/27 196.725 3/6 196.15 3/13 197.10 3/19 196.625	at NCAA Preliminarie (hosted by UCLA) Florida Stanford Georgia Oklahoma Iowa son: 11-5 • Postsea Opponent (Rank) at Michigan (7) at UCLA (2) at Florida (10) at Missouri Oklahoma (10) at lowa State (10) Utah (1) Masters Classic Kentucky Denver (10) Auburn (20) Minnesota (19) Air Force Iowa State (10) at Arkansas Quadran UCLA (5) Arkansas (14) Oregon State (12)	 (10th) 196.85 L 196.775 L 195.75 W 194.775 W 194.775 W 194.775 W 195.75 W 195.75 W 195.75 W 195.75 W 195.75 W 196.95 L 196.75 W 194.90 W (1st) 194.90 W 194.45 W 194.45 W 194.45 W 194.85 W 196.275 W 196.275 W 196.85 L 195.55 W 	
2005 Regular Sea Date NU 1/7 194.20 1/17 192.65 1/21 196.675 1/28 196.80 2/5 196.775 2/11 196.775 2/20 196.65 2/27 196.725 3/6 196.15 3/13 197.10	at NCAA Preliminarie (hosted by UCLA) Florida Stanford Georgia Oklahoma Iowa son: 11-5 • Postsea Opponent (Rank) at Michigan (7) at UCLA (2) at Florida (10) at Missouri Oklahoma (10) at lowa State (10) Utah (1) Masters Classic Kentucky Denver (10) Auburn (20) Minnesota (19) Air Force Iowa State (10) at Arkansas Quadran UCLA (5) Arkansas (14) Oregon State (12)	 (10th) 196.85 L 196.775 L 195.75 W 194.775 W 194.775 W 194.775 W 195.75 W 195.75 W 195.75 W 195.75 W 195.75 W 196.95 L 196.75 W 194.90 W (1st) 194.90 W 194.45 W 194.45 W 194.45 W 194.85 W 196.275 W 196.275 W 196.85 L 195.55 W 	
2005 Regular Sea Date NU 1/7 194.20 1/17 192.65 1/21 196.675 1/28 196.80 2/5 196.775 2/11 196.775 2/20 196.65 2/27 196.725 3/6 196.15 3/13 197.10 3/19 196.625	at NCAA Preliminarie (hosted by UCLA) Florida Stanford Georgia Oklahoma Iowa son: 11-5 • Postsee Opponent (Rank) at Michigan (7) at UCLA (2) at Florida (10) at Missouri Oklahoma (10) at lowa State (10) Utah (1) Masters Classic Kentucky Denver (10) Auburn (20) Minnesota (19) Air Force Iowa State (10) at Arkansas Quadran UCLA (5) Arkansas (14)	 (10th) 196.85 L 196.775 L 195.75 W 194.775 W 194.775 W 194.775 W 195.75 W 195.75 W 195.75 W 195.75 W 195.75 W 196.95 L 196.75 W 194.90 W (1st) 194.90 W 194.45 W 194.45 W 194.45 W 194.85 W 196.275 W 196.275 W 196.85 L 195.55 W 	

4/9 196.30	at Oklahoma 195.50 W Missouri 194.875 W NCAA South Central Regional (2nd) Michigan 196.60 L Missouri 195.10 W Arizona 194.70 W
4/21 195.875	Arizona State 194.50 W Illinois 193.825 W at NCAA Preliminaries (3rd) (hosted by Auburn) Utah 196.85 L
4/22 196.425	Michigan 196.575 L LSU 195.80 W Penn State 194.975 W Oklahoma 194.425 W at NCAA Super Six Finals (6th) Georgia 197.825 L Alabama 197.40 L Utah 197.275 L UCLA 197.15 L Michigan 196.575 L
2006	
Regular Seas	son: 14-5-1 • Postseason: 12-6 Opponent (Rank) Score W/L
1/6 194.10	<u>Opponent (Rank)</u> <u>Score</u> <u>W/L</u> at Super Six Challenge (2nd)
	Alabama (4) 194.25 L
	lowa State (10) 194.05 W at LSU (7) 193.90 W
	Auburn (15) 193.65 W
4/40 405 /75	Missouri (16) 192.70 W
1/13 195.675 1/20 193.00	Michigan (5) 195.675 T at Utah (3) 195.75 L
1/29 196.35	Missouri (10) 195.95 W
2/4 196.85	at Oklahoma (6) 196.00 W
2/10 195.475	at Penn State Quadrangular (2nd) at Penn State (17) 196.025 L
	Rutgers 190.55 W
2/10 105 /0	Yale 190.20 W
2/19 195.60 2/26 195.25	at Iowa State (7) 196.025 L Masters Classic (1st)
2,20 1,0120	San Jose State 192.825 W
	Central Michigan 191.80 W Northern Illinois 191.625 W
3/5 196.125	Iowa State (5) 196.25 L
3/11 194.775	at Alaska Triangular (1st)
	at Alaska-Anchorage 190.255 W Seattle Pacific 188.475 W
3/19 196.475	
3/25 196.275	Big 12 Championships (2nd)
	lowa State (4) 196.425 L
	Oklahoma (6) 195.35 W Missouri (13) 194.85 W
4/8 196.35	at NCAA Southeast Regional (2nd)
	at Georgia (1) 197.425 L Missouri (13) 195.325 W
	North Carolina (23) 194.275 W
	N.C. State 193.925 W
4/20 196.325	West Virginia (22) 193.90 W at NCAA Preliminaries (1st)
1/20 1/0.020	(hosted by Oregon State)
	Alabama 196.25 W
	Utah 196.175 W Michigan 196.00 W
	LSU 195.65 W
4/21 196.175	Oklahoma 195.525 W at NCAA Super Six Finals (5th)
4/21 170.175	at NCAA Super Six Finals (5th) (hosted by Oregon State)
	Georgia 197.75 L
	Utah 196.80 L Alabama 196.725 L
	Florida 196.275 L
	Iowa State 194.725 W
2007 Bogular Soc	ann 16 1 a Dantas ann 10 0
Date NU	son: 16-4 • Postseason: 10-8 Opponent (Rank) Score W/L
1/5 195.20	at Super Six Challenge (2nd)
	Florida (3) 196.55 L Penn State (14) 194.575 W
	Penn State (14) 194.575 W

	LSU (9)	194.125 W
	Denver (17)	192.975 W
	at Arkansas (15)	192.80 W
1/19 195.725	at Iowa State (5)	195.325 W
1/26 196.80	at Missouri (22)	195.00 W
2/2 195.05	Oklahoma (8)	195.075 L
2/9 195.35	at Michigan Triangula	ar (2nd)
	at Michigan (8)	195.825 L
	Illinois	192.525 W
2/17 196.975	at Hearts Invitational	(1st)
	West Virginia (24)	194.70 W
	at N.C. State	194.60 W
	George Washington	191.175 W
	William & Mary	186.225 W
2/25 196.40	Masters Classic	(1st)
	Stanford (3)	195.80 W
	NC State (21)	194.475 W
3/4 196.675	Utah (5)	196.10 W
3/11 196.50	Iowa State (13)	195.45 W
3/16 143.75	at LSU (7)	197.025 L
3/23 197.125	Kentucky (25)	194.90 W
3/31 196.475	at Big 12 Champions	
0,01,00,00	Oklahoma	195.325 W
	at Missouri	194.45 W
	Iowa State	193.975 W
4/14 196.675	at NCAA West Regio	nal (2nd)
	Utah	197.325 L
	Missouri	194.30 W
	at California	193.90 W
	Washington	193.30 W
	Sacramento State	191.725 W
4/26 196 625	at NCAA Preliminaries	(3rd)
1720 170.020	(hosted by Utah)	(010)
	Georgia	197.70 L
	Florida	197.40 L
	Oklahoma	196.25 W
	Alabama	196.125 W
	Oregon State	195.10 W
4/27 195.975	at NCAA Super Six Fi	
	Georgia	197.85 L
	at Utah	197.225 L
	Florida	197.25 L
	UCLA	196.925 L
	Stanford	196.825 L
2008		
	ann 10 1 a Pastaga	
	son: 10-4 • Postsea	
<u>Date NU</u> 1/11 193.50	<u>Opponent (Rank)</u> at Iowa State (17)	192.475 W
1/13 195.55		
1/18 194.575	Arizona State (18)	193.075 W 196.425 L
1/25 196.675		195.35 W
	Missouri (13) at Oklahoma (6)	405 075 1
2/1 194.95 2/7 196.075	Michigan (5)	195.275 L 196.575 L
2/23 195.925		195.65 W
2/29 194.35	Denver (12) at Kontucky	193.03 W
	at Kentucky	194.23 VV 196.775 L
3/7 196.05	at Stanford (9)	
3/1/ 10/ 175	Alabama (4)	195.775 W 194.15 W
3/14 196.175	lowa State	
3/21 196.00	at Penn State (22) Mandand	195.725 W
	Maryland	192.675 W
3/20 10/ 075	Rutgers	189.475 W
3/29 194.975	at Big 12 Champions at Oklahoma	
		195.875 L
	lowa State	195.775 L
1/10 10/ 10	Missouri	195.225 L
4/12 196.10	at NCAA Southeast Re	egional (3rd)
	at Florida	197.525 L
	UCLA	196.625 L
	West Virginia	194.825 W
	N.C. State	193.825 W
	North Carolina	191.825 W
2009		

Regular Season: 11-4 • Postseason: 5-3

at Missouri (12)

<u>Score W/L</u> 194.35 L 194.775 W

194.75 W

 Date NU
 Opponent (Rank)

 1/10 194.125
 at Denver (14)

 1/16 195.55
 at lowa State (25)

1/30 195.325 2/8 196.175 2/13 195.725 2/22 196.225	Penn State (17) Oklahoma (7) Utah (1) Masters Classic UCLA (3)	194.625 W 196.00 W 196.525 L (1st) 196.125 W
2/28 195.525	N.C. State Minnesota at Michigan (14)	196.125 W 195.075 W 194.55 W 195.975 L
3/8 196.15 3/13 196.75	lowa State (21) at UNO's Classic at Arizona State Cal State Fullerton	195.70 W (1st) 196.00 W 194.50 W
3/15 195.85 3/21 196.075	Ball State at UCLA (7) at Big 12 Champion Oklahoma Missouri	192.925 W 196.625 L ships (2nd) 196.125 L 195.925 W
4/4 195.45	at Iowa State at NCAA Southeast F Georgia Penn State West Virginia North Carolina at N.C. State	195.775 W Regional (3rd) 197.70 L 195.80 L 194.225 W 194.125 W 193.80 W
2010 Regular Sea	son: 15-3 • Postsea	son: 8 5
Date NU	Opponent (Rank)	Score W/L
1/8 195.70 1/15 195.20	at Washington (25) Illinois (23)	193.375 W
1/24 196.025	Minnesota (20) Michigan (15)	192.775 W 194.725 W
1/30 194.70 2/5 196.225	Missouri (11)	193.275 W
	at Oklahoma (2) Texas Woman's	196.825 L 192.575 W
2/12 196.475	at IGI Chicago Style Denver (19) Illinois (20) Iowa	Invite (1st) 195.25 W 194.225 W 193.625 W
2/20 195.00	Sweetheart Invite	(2nd)
2/28 196.425	at N.C. State (25) North Carolina Masters Classic Arizona (20)	195.575 L 193.875 W (1st) 194.75 W
	Denver (18) West Virginia (25)	194.175 W 192.975 W
3/5 195.725 3/14 196.45	at Utah (9) Iowa State	196.575 L 196.125 W
3/20 196.20	at Penn State (15)	195.575 W
3/27 196.625	at Big 12 Champion Oklahoma Missouri	snips (2nd) 197.175 L 195.90 W
4/10 195.875	at Iowa State at NCAA Lexington R	194.85 W egional (2nd)
	Alabama Illinois	197.40 Ĺ 195.425 W
	Central Michigan	195.125 W
4/00 40/ 475	at Kentucky Michigan State	194.975 W 194.475 W
4/22 196.175	at NCAA Preliminarie (hosted by Florida)	
	UCLA Utah	196.875 L 196.625 L
	Oklahoma Oregon State	196.55 L 196.05 W
	LSU	196.025 W
2011 Regular Sea	son: 22-12 • Posts	eason: 13-5
Date NU	Opponent (Rank)	Score W/L
1/7 194.95 1/14 195.45	at Florida (3) at Iowa State (23)	196.925 L 194.725 W
1/22 194.675 1/29 195.60	Utah (4) at Metroplex Challe	196.20 L nge (2nd)
	Alabama (6) LSU (25)	196.825 L 195.55 W
0/4 40/ 07-	Missouri	194.35 W
2/4 196.075		100 10 111
2/6 195.80	at Missouri Oklahoma	195.40 W 196.30 L

.3013)	
	Stanford (2)	196.80 L
2/19 195.725	at Denver (19)	195.85 L
2/27 196.50	Masters Classic	(1st)
	lowa (14)	195.50 W
	Kentucky	195.50 W 194.65 W
	Bowling Green	189.45 W
3/6 197.30	Arizona State	192.75 W
3/13 196.30	lowa State (21)	195.575 W
3/19 196.775	at Pig 12 Champions	175.575 VV
3/17 170.//3	at Big 12 Champions	104 FO
	Oklahoma	196.50 W
	Iowa State	195.15 W
	at Missouri	194.975 W
4/2 196.55	NCAA Corvallis Regi	onal (2nd)
	at Oregon State	0nai (2nd) 197.025 L 195.525 W
	Michigan State	195.525 W
	San Jose State	194.425 W
	lowa	193.924 W
	Southern Utah	193.775 W
4/15 196.85	at NCAA Preliminary Se	
	Alabama	197.05 L
	Utah	196.20 W
		196.125 W
	Florida Oragon State	
	Oregon State	196.10 W
4/4/ 40/ 70-	Kent State	195.00 W
4/16 196.725	at NCAA Super Six F	
	Alabama	197.65 L
	UCLA	197.375 L
	Oklahoma	197.25 L
	Utah	196.50 W
	Michigan	196.425 W
Note: In 2012 N	lebraska moved from the	
Big Ten.		5
•		
2012		
	son: 12-2 • Postse	
Date NU	Opponent (Rank)	Score W/L
1/13 197.375	Denver (20)	195.225 W
1/20 195.775	at Iowa State	193.925 W
1/28 194.550	Missouri (20)	195.725 L
2/3 196.750	at Oklahoma (5)	196.4751st
	Minnesota (25)	194.550 W
	Centenary	188.600 W
2/11 196.550	Masters Classic	(1st)
2/11/1/0.000	Michigan (22)	195.825 W
		194.150 W
	Washington (20) Southern Utah	191.900 W
2/10 10/ 050		
2/18 196.850	at Minnesota	196.150 W
2/24 197.00	at Arkansas (7)	196.300 W
3/4 196.825	Florida (1)	196.950 L
3/9 197.60	Utah (7)	197.450 W
3/16 196.175	Iowa State	195.700 W
3/24 197.10	at Big Ten Champior	nships (1st)
	Ohio State	196.225 W
	Minnesota	195.950 W
	Michigan	195.875 W
	Illinois	10E 0E0 M/
	IIIIIIOIS	195.850 W
	Penn State	195.850 W 195.700 W
	Penn State Iowa	195.700 W 195.425 W
4/7 196.525	Penn State Iowa Michigan State	195.700 W 195.425 W 194.675 W
4/7 196.525	Penn State Iowa Michigan State at NCAA Salt Lake City	195.700 W 195.425 W 194.675 W Regional (2nd)
4/7 196.525	Penn State Iowa Michigan State at NCAA Salt Lake City Utah	195.700 W 195.425 W 194.675 W Regional (2nd) 196.825 L
4/7 196.525	Penn State Iowa Michigan State at NCAA Salt Lake City Utah Minnesota	195.700 W 195.425 W 194.675 W Regional (2nd) 196.825 L 194.800 W
4/7 196.525	Penn State Iowa Michigan State at NCAA Salt Lake City Utah Minnesota Arizona State	195.700 W 195.425 W 194.675 W Regional (2nd) 196.825 L 194.800 W 194.400 W
4/7 196.525	Penn State Iowa Michigan State at NCAA Salt Lake City Utah Minnesota Arizona State San Jose State	195.700 W 195.425 W 194.675 W Regional (2nd) 196.825 L 194.800 W 194.400 W 193.400 W
	Penn State Iowa Michigan State at NCAA Salt Lake City Utah Minnesota Arizona State San Jose State Iowa State	195.700 W 195.425 W 194.675 W Regional (2nd) 196.825 L 194.800 W 194.400 W 193.400 W 193.150 W
4/7 196.525 4/20 196.625	Penn State Iowa Michigan State at NCAA Salt Lake City Utah Minnesota Arizona State San Jose State Iowa State at NCAA Preliminary S	195.700 W 195.425 W 194.675 W Regional (2nd) 196.825 L 194.800 W 194.400 W 193.400 W 193.150 W ession II (5th)
	Penn State Iowa Michigan State at NCAA Salt Lake City Utah Minnesota Arizona State San Jose State Iowa State at NCAA Preliminary S UCLA	195.700 W 195.425 W Regional (2nd) 196.825 L 194.800 W 194.400 W 193.400 W ession II (5th) 197.400 L
	Penn State Iowa Michigan State at NCAA Salt Lake City Utah Minnesota Arizona State San Jose State Iowa State at NCAA Preliminary S UCLA Utah	195.700 W 195.425 W 194.675 W Regional (2nd) 196.825 L 194.800 W 194.400 W 193.400 W 193.150 W ession II (5th) 197.400 L 197.200 L
	Penn State Iowa Michigan State at NCAA Salt Lake City Utah Minnesota Arizona State San Jose State Iowa State at NCAA Preliminary S UCLA Utah Stanford	195.700 W 195.425 W 194.675 W Regional (2nd) 196.825 L 194.800 W 194.400 W 193.400 W 193.150 W 193.150 W 197.400 L 197.200 L 197.200 L
	Penn State Iowa Michigan State at NCAA Salt Lake City Utah Minnesota Arizona State San Jose State Iowa State at NCAA Preliminary S UCLA Utah Stanford Oklahoma	195.700 W 195.425 W 194.675 W Regional (2nd) 196.825 L 194.800 W 194.400 W 193.400 W 193.150 W ession II (5th) 197.400 L 197.200 L 197.200 L 197.205 L
	Penn State Iowa Michigan State at NCAA Salt Lake City Utah Minnesota Arizona State San Jose State Iowa State at NCAA Preliminary S UCLA Utah Stanford	195.700 W 195.425 W 194.675 W Regional (2nd) 196.825 L 194.800 W 194.400 W 193.400 W 193.150 W 193.150 W 197.400 L 197.200 L 197.200 L
4/20 196.625	Penn State Iowa Michigan State at NCAA Salt Lake City Utah Minnesota Arizona State San Jose State Iowa State at NCAA Preliminary S UCLA Utah Stanford Oklahoma	195.700 W 195.425 W 194.675 W Regional (2nd) 196.825 L 194.800 W 194.400 W 193.400 W 193.150 W ession II (5th) 197.400 L 197.200 L 197.200 L 197.205 L
4/20 196.625 2013	Penn State Iowa Michigan State at NCAA Salt Lake City I Utah Minnesota Arizona State San Jose State Iowa State at NCAA Preliminary S UCLA Utah Stanford Oklahoma LSU	195.700 W 195.425 W 194.675 W 194.675 W 196.825 L 194.800 W 194.400 W 193.400 W 193.150 W ession II (5th) 197.400 L 197.200 L 197.200 L 197.205 L 196.550 W
4/20 196.625 2013 Regular Sea	Penn State Iowa Michigan State at NCAA Salt Lake City I Utah Minnesota Arizona State San Jose State Iowa State at NCAA Preliminary S UCLA Utah Stanford Oklahoma LSU son: 9-3 • Postseas	195.700 W 195.425 W Regional (2nd) 196.825 L 194.800 W 194.400 W 193.400 W 193.400 W 193.150 W ession II (5th) 197.400 L 197.200 L 197.125 L 196.925 L 196.550 W
4/20 196.625 2013 Regular Sea Date NU	Penn State lowa Michigan State at NCAA Salt Lake City I Utah Minnesota Arizona State San Jose State lowa State at NCAA Preliminary S UCLA Utah Stanford Oklahoma LSU son: 9-3 • Postseas Opponent (Rank)	195.700 W 195.425 W Regional (2nd) 196.825 L 194.800 W 194.400 W 193.400 W 193.400 W 193.150 W ession II (5th) 197.400 L 197.200 L 197.205 L 196.925 L 196.550 W son: 10-2 Score W/L
4/20 196.625 2013 Regular Sea Date NU 1/12 196.30	Penn State lowa Michigan State at NCAA Salt Lake City I Utah Minnesota Arizona State San Jose State lowa State at NCAA Preliminary S UCLA Utah Stanford Oklahoma LSU son: 9-3 • Postseas Opponent (Rank) Michigan (10)	195.700 W 195.425 W 194.675 W Regional (2nd) 196.825 L 194.800 W 193.400 W 193.400 W 193.400 W 193.150 W ssion II (5th) 197.400 L 197.200 L 196.925 L 196.550 W son: 10-2 <u>Score W/L</u> 196.90 L
4/20 196.625 2013 Regular Sea <u>Date NU</u> 1/12 196.30 1/19 196.70	Penn State lowa Michigan State at NCAA Salt Lake City I Utah Arizona State San Jose State lowa State at NCAA Preliminary S UCLA Utah Stanford Oklahoma LSU son: 9-3 • Postseas Opponent (Rank) Michigan (10) Michigan State	195.700 W 195.425 W 194.675 W Regional (2nd) 196.825 L 194.800 W 193.400 W 193.400 W 193.150 W 193.150 W 193.150 W 197.400 L 197.200 L 197.200 L 196.925 L 196.550 W son: 10-2 <u>Score W/L</u> 196.90 L 192.10 W
4/20 196.625 2013 Regular Sea <u>Date NU</u> 1/12 196.30 1/12 196.70 1/25 196.15	Penn State Iowa Michigan State at NCAA Salt Lake City Utah Arizona State San Jose State Iowa State at NCAA Preliminary S UCLA Utah Stanford Oklahoma LSU son: 9-3 • Postseas Opponent (Rank) Michigan (10) Michigan State at Ohio State (19)	195.700 W 195.425 W 194.675 W Regional (2nd) 196.825 L 194.800 W 193.400 W 193.400 W 193.150 W 193.150 W 193.150 W 197.400 L 197.200 L 197.200 L 196.925 L 196.550 W son: 10-2 <u>Score W/L</u> 196.90 L 192.10 W 195.975 W
4/20 196.625 2013 Regular Sea Date NU 1/12 196.30 1/19 196.70 1/25 196.15 2/02 195.75	Penn State Iowa Michigan State at NCAA Salt Lake City I Utah Minnesota Arizona State San Jose State Iowa State at NCAA Preliminary S UCLA Utah Stanford Oklahoma LSU son: 9-3 • Postseas Opponent (Rank) Michigan (10) Michigan State at Ohio State (19) Illinois (19)	195.700 W 195.425 W 194.675 W 194.675 W 194.675 L 194.800 W 193.400 W 193.400 W 193.150 W ession II (5th) 197.400 L 197.200 L 197.200 L 197.200 U 196.550 W son: 10-2 <u>Score W/L</u> 196.90 L 192.10 W 195.975 W
4/20 196.625 2013 Regular Sea <u>Date NU</u> 1/12 196.30 1/12 196.70 1/25 196.15	Penn State Iowa Michigan State at NCAA Salt Lake City I Utah Minnesota Arizona State San Jose State Iowa State at NCAA Preliminary S UCLA Utah Stanford Oklahoma LSU son: 9-3 • Postseas Opponent (Rank) Michigan (10) Michigan State at Ohio State (19) Illinois (19)	195.700 W 195.425 W 194.675 W Regional (2nd) 196.825 L 194.800 W 193.400 W 193.400 W 193.150 W 193.150 W 193.150 W 197.400 L 197.200 L 197.200 L 196.925 L 196.550 W son: 10-2 <u>Score W/L</u> 196.90 L 192.10 W 195.975 W

Boise State

Denver

195.275 W 195.275 W



Nebraska won the Big Ten championship in both 2012 (pictured here) and 2013, while the 2014 Huskers shared the Big Ten regular season title.

snareu	uie	ыg	ren	regulai	season	uue.

2/16 195.625 2/22 197.05 3/4 197.675 3/9 196.10	at Arizona (14) Iowa State Iowa (24) at Minnesota Arkansas	195.40 W 194.85 W 194.95 W 196.60 L 196.350 L	4
3/16 197.525 3/23 197.80	Centenary California at Big Ten Champior Michigan Minnesota	190.425 W 196.525 W nships (1st) 197.225 W 196.775 W	
4/6 195.875	Illinois Penn State at Michigan State Ohio State Iowa at NCAA Morgantown I		4
	Michigan Illinois Kentucky at West Virginia North Carolina	196.725 L 196.025 L 195.575 W 194.475 W 194.350 W	2 R [] 1
2014 Regular Sea	son: 13-2 • Postse	acon: 8-0	1
Date NU	Opponent (Rank)	Score W/L	
1/12 196.625 1/18 196.25	Northern Illinois at Ozone Collegiate Alabama	192.525 W Classic (1st) 196.05 W	1 2 2
1/24 196.45 2/1 196.975	Kentucky at Iowa Minnesota	194.65 W 193.25 W 195.90 W	2
2/8 197.225 2/14 196.125 2/23 196.65	at Penn State Michigan Masters Classic	196.15 W 196.65 L (1st) 196.85 W	3
3/1 196.65	Kentucky Bridgeport Wisconsin-Stout at Oregon State	190.35 W 190.35 W 188.55 W 196.625 W	3 3
	Arizona State	195.575 W	
3/8 196.35 3/15 197.05	Arkansas at Big Ten Quad Illinois	196.70 L (1st) 196.875 W	3
3/22 196.95	at Michigan State Ohio State at Big Ten Champior Michigan Minnesota	196.20 W 195.675 W nships (2nd) 197.55 L 196.675 W	
	Illinois at Penn State Ohio State	196.625 W 196.475 W 196.40 W	_
4/5 196.975	lowa Michigan State at NCAA Seattle Reg Alabama	195.375 W 194.50 W jional (2nd) 197.55 L	4

4/19	197.10 196.50	Denver BYU at Washington at NCAA Preliminary Se Alabama Florida Utah UCLA Penn State at NCAA Super Six Oklahoma Florida LSU Alabama Georgia	195.275 W 194.65 W 195.55 W ssion II (3rd) 197.65 L 197.65 L 197.025 W 197.00 W 194.825 W (6th) 198.175 L 198.175 L 197.60 L 197.55 L 197.05 L
201 Bog		an 122 A Pastasa	aan, 16 7
<u>Date</u>	NU NU	son: 12-2 • Postsea Opponent (Rank)	Score W/L
1/9	195.30	Lindenwood	190.55 W
	197.125	Penn State (15)	196.025 W 195.375 W
1/24	196.25	at Rutgers Southern Connecticut	195.375 W
		Brockport	188.075 W
	195.875	at Michigan (4)	197.30 L
	197.325	lowa	195.175 W
	197.075 196.65	at Minnesota (22) at UCLA	196.675 W 197.050 L
2,21	170.00	Sacramento State	194.150 W
		Bridgeport	192.575 W
3/1	197.10	Masters Classic	(1st)
		Illinois (16) San Jose State	196.425 W 195.150 W
3/7	197.225	Oregon State (15)	196.70 W
	196.00	B1G Five Meet	(2nd)
		Illinois	196.050 L
		Ohio State Michigan State	195.250 W 195.250 W
		Michigan State Maryland	194.875 W
3/21	196.875	at Big Ten Champions	ships (3rd)
		at Michigan	197.825 L
		Illinois Penn State	197.350 L 196.725 W
		lowa	196.500 W
		Minnesota	196.450 W
		Maryland	196.075 W
		Michigan State	195.65 W
		Ohio State Rutgers	195.25 W 193.125 W
4/4	196.95	at NCAA Ames Regio	
		LSU	197.175 L
		Denver Michigan State	195.95 W
		Michigan State	195.375 W

4/17 196.675	at Iowa State Washington at NCAA Semifinal See Oklahoma Alabama Auburn LSU Oregon State	195.35 W 193.675 W ssion II (4th) 197.40 L 197.10 L 197.075 L 196.55 W 195.875 W
2016	Ū.	
	son: 23-4 • Postsea	ason: 8-8
Date NU		Score W/L
1/8 194.05	at Arizona State	192.70 W
1/1/ 10/ 15	Bowling Green	191.90 W
1/16 196.15 1/23 195.825	at Penn State Rutgers	194.575 W 193.075 W
1/29 196.775	Michigan (3)	196.55 W
2/6 196.35	at lowa	196.65 L
2/12 196.10	Minnesota (18)	196.30 W
2/21 195.35	NC State	195.45 L
	at Iowa State	194.90 W
2/27 196.40	Wisconsin-La Crosse Masters Classic	192.90 W (1st)
2/2/ 1/0.40	Sacramento State	194.875 W
	Northern Illinois	194.35 W
	Bridgeport	193.225 W
3/6 197.35 3/12 197.00	Utah State	195.75 W
3/12 197.00	B1G Five Meet Michigan State	(1st) 196.35 W
	at Ohio State	196.10 W
	Illinois	195.95 W
2/40 40/ 00	Maryland	195.50 W
3/19 196.90	Big Ten Championsh	ips (2nd) 197.125 L
	Michigan Minnesota	197.125 L 196.575 W
	Penn State	196.15 W
	lowa	195.875 W
	Ohio State	195.875 W
	Michigan State	195.475 W
	Illinois Rutgers	195.175 W 194.775 W
	Maryland	194.025 W
4/2 196.55	at NCAA lowa City Re	gional (2nd)
	Oklahoma	197.575 L
	Arkansas	195.50 W 195.45 W
	at Iowa Central Michigan	195.45 W 194.675 W
	Kent State	194.525 W
4/15 196.675	at NCAA Semifinal Se	ssion II (5th)
	Oklahoma	197.7875 L
	Alabama UCLA	197.3875 L 196.70 L
	California	196.70 L 195.95 L
	Utah	195.7625 W

NEBRASKA'S ALL-TIME SERIES RECORDS

Opponent	Series Record	Last Meeting	Result	Southern Colorado	NU leads, 3-0	1983	NU, 168.80-148.65
Adams State	NU leads, 1-0	1984	NU, 169.65-153.00	Southern Connecticut		2015	NU, 196.250-190.450
Air Force	NU leads, 9-0	2005	NU, 196.15-188.875	Southern Illinois	SIU leads, 3-2	1983	NU, 178.15-170.45
Alabama	UA leads, 32-7	2016	UA, 197.3875-195.775	Southern Utah	NU leads, 7-0	2012	NU, 196.550-191.900
Alaska-Anchorage	NU leads, 2-0	2006	NU, 194.775-190.225	Stanford	NU leads, 6-4	2011	Stanford, 196.80-195.40
Arizona	NU, leads 20-15	2013	NU, 195.625-195.400	Texas-El Paso	NU leads, 2-0	1982	NU, 139.45-126.35
Arizona State	ASU leads, 30-21	2016	NU, 194.05-192.70	Texas Woman's	NU leads, 5-0	2010	NU, 196.225-192.575
Arkansas	NU leads, 6-2	2016	NU, 196.55-195.50	Towson	NU leads, 3-0	2000	NU, 196.275-191.725
Auburn	NU leads, 6-1	2015	AU, 197.075-196.675	UC Davis	NU leads, 1-0	1997	NU, 194.275-187.425
Augustana	NU leads, 2-0	1976	NU, 72.10-13.25	UCLA	UCLA leads, 25-8	2016	UCLA, 196.70-195.775
Ball State	NU leads, 2-0	2009	NU, 196.75-192.925	Utah	Utah leads, 41-14-2	2016	NU, 195.775-195.7625
Bemidji State	NU leads, 2-0	1977	NU, 118.30-105.65	Utah State	NU leads, 16-9	2016	NU, 197.35-195.75
Boise State	NU leads, 8-0	2014	NU, 196.975-195.275	Washburn	UW leads, 1-0	1976	Washburn, 71.56-68.14
Bowling Green	NU leads, 2-0	2016	NU, 194.05-191.90	Washington	NU leads, 14-5	2015	NU, 196.950-193.675
Bridgeport	NU leads, 3-0	2016	NU, 196.40-193.225	West Virginia	NU leads, 14-1	2010	NU, 196.425-192.975
Brigham Young	NU leads, 12-11	2014	NU, 196.650-192.575	Western Michigan	NU leads, 1-0	1997	NU, 195.45-190.20
Brockport	NU leads, 1-0	2015	NU, 196.250-188.075	Western State	NU leads, 1-0	1984	NU, 169.65-126.50
Brown	NU leads, 1-0	2000	NU, 194.25-184.725	Wichita State	NU leads, 7-0	1979	NU, 128.75-120.35
Cal State Fullerton	CSF leads, 9-6	2009	NU, 196.75-194.50	William & Mary	NU leads, 2-0	2007	NU, 196.975-186.225
California	NU leads, 8-1	2016	Cal, 195.95-195.775	Winona State	NU leads, 4-0	1999	NU, 193.725-182.525
Centenary	NU leads, 2-0	2013	NU, 196.150-190.425	Wisconsin	NU leads, 3-0	1984	NU, 177.65-169.15
Central Michigan	NU leads, 5-0	2016	NU, 196.55-194.675	Wisconsin-Stout	NU leads, 1-0	2014	NU, 196.85-188.55
Central Missouri State	NU leads, 2-0	1976	NU, 78.28-15.87	Wisconsin-Eau Claire	NU leads, 1-0	1979	NU, 129.65-103.30
Chadron State	NU leads, 2-0	1977	NU, 130.28-37.38	Wisconsin-LaCrosse	NU leads, 4-0	2016	NU, 195.35-192.90
Clarion	CU leads, 1-0	1979	CU, 141.75-131.95	Yale	NU leads, 1-0	2006	NU, 195.475-190.20
Colorado	NU leads, 5-3	1980	CU, 134.70-132.60	(Includes both regular	r-season and postseaso	n meetings)	
Colorado State	NU leads, 4-0	1980	NU, 132.60-128.15	÷	,	-	
Cornell	NU leads, 1-0	2000	NU, 194.25-181.375		season Series Rec		
Denver	NU leads, 25-7	2015	NU, 196.950-195.950	Opponent		ast Meeting	
Drake	NU leads, 5-1	1978	ŃU, 135.50-126.05	Alabama	UA leads, 20-3	2016	UA, 197.3875-195.775
Eastern Kentucky	NU leads, 1-0	1979	NU, 131.95-130.45	Arizona	NU leads, 13-9	2005	NU, 196.30-194.70
Eastern Michigan	NU leads, 1-0	1997	NU, 196.625-188.675	Arizona State	ASU leads, 17-9	2012	NU, 196.525-194.40
Eastern Montana	NU leads, 1-0	1978	NU, 130.05-102.30	Arkansas	Tied, 1-1	2016	NU, 196.55-195.50
Emporia State	NU leads, 2-0	1977	Score not available	Auburn	AU leads, 1-0	2015	AU, 197.075-196.675
Florida	UF leads, 23-10	2014	UF, 198.175-196.50	Bemidji State	NU leads, 1-0	1976	NU, 79.20-77.20
Fort Hays State	NU leads, 1-0	1984	NU, 169.65-156.75	Boise State	NU leads, 2-0	2014	NU, 196.975-195.275
George Washington	NU leads, 3-0	2007	NU, 196.975-191.175	BYU	NU leads, 7-6	2014	NU, 196.975-194.65
Georgia	UGA leads, 33-4	2014	UGA, 197.05-196.50	California	Tied, 1-0	2016	Cal, 195.95-195.775
Grand View	GV leads, 6-1	1979	NU, 135.75-129.10	Cal State Fullerton	CSF leads, 4-3	2003	NU, 196.65-193.175
Gustavus Adolphus	Tied, 1-1	1978	NU, 135.50-112.00	Central Michigan	NU leads, 2-0	2016	NU, 196.55-194.675
Houston	NU leads, 1-0	1988	NU, 187.05-182.25	Clarion	CU leads, 1-0	1979	Clarion, 141.75-131.95
Houston Baptist	NU leads, 1-0	1986	NU, 178.55-168.60	Denver	NU leads, 2-0	2015	NU, 196.950-195.950
Illinois	NU leads, 21-4	2016	NU, 196.90-195.175	Drake	NU leads, 1-0	1978	NU, 135.50-126.05
Illinois-Chicago	NU leads, 8-4	2000	NU, 196.875-193.65	Eastern Kentucky	NU leads, 1-0	1979	NU, 131.95-130.45
Illinois State	NU leads, 5-0	2001	NU, 196.20-193.625	Florida	UF leads, 14-5	2014	UF, 198.175-196.50
Indiana	NU leads, 1-0	1983	NÚ, 178.15-167.35	George Washington	NU leads, 1-0	2002	NU, 195.95-192.675
Indiana State	ISU leads, 1-0	1979	ISU, 121.25-117.60	Georgia	UGA leads, 24-3	2014	NU, 196.50-197.05
lowa	NU leads, 24-4	2016	NU, 196.55-195.45	Grand View	GV leads, 3-1	1979	NU, 135.75-129.10
Iowa State	NU leads, 96-14-1	2016	NU, 195.35-194.90	Gustavus Adolphus	Tied, 1-1	1978	NU, 135.50-112.00
Jacksonville State	JSU leads, 1-0	1980	JSU, 135.15-126.70	Houston	NU leads, 1-0	1988	NU, 187.05-182.25
James Madison	NU leads, 3-0	2001	NU, 197.05-190.10	Illinois-Chicago	NU leads, 2-0	2000	NU, 196.875-193.65
Kansas	NU leads, 12-3	1980	NÚ, 139.75-98.10	Illinois State	NU leads, 1-0	2001	NU, 196.20-193.625
Kent State	NU leads, 4-0	2016	NU, 196.55-194.525	Illinois	NU leads, 5-2	2015	Illinois, 197.350-196.875
Kentucky	NU leads, 10-0	2014	NÚ, 196.85-195.20	Indiana	NU leads, 1-0	1983	NU, 178.15-167.35
Lindenwood	NU leads, 1-0	2015	NU, 195.30-190.55	lowa	NU leads, 8-3	2016	NU, 196.55-195.45
Louisville	UL leads, 5-0	1982	UL, 137.45-135.85	Iowa State	NU leads, 14-2	2015	NU, 196.950-195.350
LSU	NU leads, 13-11-2	2015	NU, 196.675-196.550	Kansas	NU leads, 2-1	1980	NU, 139.75-98.10
M.I.T.	NU leads, 1-0	2000	ŃU, 194.25-169.30	Kent State	NU leads, 2-0	2016	NU, 196.55-194.525
Mankato State	MS leads, 2-1	1980	NU, 135.20-108.10	Kentucky	NU leads, 2-0	2013	NU, 195.875-195-575
Maryland	NU leads, 8-0	2016	NU, 196.90-194.025	Louisville	UL leads, 2-0	1980	Louisville, 137.40-126.70
Massachusetts	NU leads, 1-0	1995	NU, 193.25-190.525	LSU	NU leads, 10-8-1	2015	NU, 196.675-196.550
Michigan	Tied, 23-23-1	2016	UM, 197.125-196.90	Maryland	NU leads, 2-0	2015	NU, 196.875-196.075
Michigan State	NU leads, 15-2	2016	NU, 196.90-195.475	Michigan	UM leads, 13-10	2015	UM, 197.825-196.875
Minnesota	NU leads, 28-11-1	2016	NU, 196.90-196.575	Michigan State	NU leads, 7-0	2015	NU, 196.950-195.375
Minot State	NU leads, 1-0	1977	NU, 127.70-83.75	Minnesota	NU leads, 7-4	2015	NU, 196.875-196.450
Missouri	NU leads, 70-7	2012	MU, 195.725-194.55	Missouri	NU leads, 9-2	2011	NU, 196.775-194.975
Missouri State	MSU leads, 6-0	1979	MSU, 137.70-131.95	Missouri State	MSU leads, 3-0	1979	MSU, 137.70-131.95
Montana State	NU leads, 3-0	1983	NU, 162.50-155.90	New Mexico	NU leads, 2-0	1987	NU, 185.15-180.70
New Mexico	NU leads, 7-3	1988	NU, 188.75-181.85	North Carolina	NU leads, 5-0	2013	NU, 195.875-194.350
North Carolina	NU leads, 5-0	2010	NU, 195.00-193.875	North Carolina State	NU leads, 4-0	2009	NU, 195.45-193.80
North Carolina State	NU leads, 10-2	2016	NC State, 195.45-195.35	Ohio State	NU leads, 5-2	2015	NU, 196.875-195.250
Northeastern	NU leads, 1-0	1993	NU, 188.60-182.00	Oklahoma	NU leads, 19-14	2016	OU, 197.7875-195.775
Northern Colorado	NU leads, 5-1	1988	NU, 185.90-175.10	Oklahoma State	OSU leads, 2-1	1982	NU, 138.10-137.20
Northern Illinois	NU leads, 3-0	2016	NU, 196.40-194.35	Oregon State	NU leads, 8-6	2015	NU, 196.675-195.875
Northern Michigan	NU leads, 1-0	1979	NU, 129.65-103.65	Penn State	NU leads, 11-4	2015	NU, 196.875-196.725
Northwest Missouri Stat		1977	Score not available	Pittsburgh	Pitt leads, 1-0	1979	Pitt, 133.85-131.95
Ohio State	NU leads, 15-11	2016	NU, 196.90-195.875	Rutgers	NU leads, 1-0	2015	NU, 196.875-193.125
Oklahoma	NU leads, 62-30	2016	OU, 197.7875-195.775	Sacramento State	NU leads, 1-0	2007	NU, 196.675-191.725
Oklahoma State	NU leads, 16-8	1986	OSU, 180.45-179.95	St. Cloud State	NU leads, 1-0	1979	NU, 135.75-118.80
Oregon State	NU leads, 16-12	2015	NU, 196.675-195.875	San Jose State	NU leads, 3-0	2012	NU, 196.525-193.40
Oregon	NU leads, 1-0	1981	NU, 135.50-86.50	Southern California	USC leads, 1-0	1979	USC, 135.25-131.95
Penn State	NU leads, 34-9	2016	NU, 196.90-196.15	Southern Utah	NU leads, 1-0	2011	NU, 196.55-193.775
Pittsburgh	NU leads, 2-1	2002	NU, 195.95-190.975	South Dakota State	Tied, 1-1	1977	NU, 127.70-105.75
Portland State	NU leads, 1-0	1981	NU, 135.50-121.20	Southeast Missouri	NU lead, 1-0	1978	NU, 135.50-103.75
Rhode Island	NU leads, 2-0	1998	NU, 193.35-190.075	Stanford	NU leads, 6-3		Stanford, 197.125-196.625
Rutgers	NU leads, 5-0	2016	NU, 196.90-194.775	Towson	NU leads, 1-0	1990	NU, 192.225-187.975
Sacramento State	NU leads, 3-0	2016	NU, 196.40-194.875	UCLA	UCLA leads, 23-2	2016	UCLA, 196.70-195.775
San Jose State	NU leads, 4-0	2015	NU, 197.100-195.150	Utah	Utah leads, 34-9-2	2016	NU, 195.775-195.7625
St. Cloud State	NU leads, 2-1	1980	NU, 135.50-121.15	Utah State	USU leads, 5-4	1998	NU, 194.275-191.175
Seattle Pacific	NU leads, 2-0	2006	NU, 194.775-190.225	Washington	NU leads, 5-1	2015	NU, 196.950-193.675
Southeast Missouri	NU leads, 5-1	1997	NU, 195.45-192.075	West Virginia	NU leads, 7-0	2013	NU, 195.875-194.475
South Dakota State	NU leads, 5-3	1980	NU, 135.50-88.90	Wichita State	NU leads, 1-0	1978	NU, 135.50-127.65
Southern California	USC leads, 3-0	1985	USC, 175.95-174.10				

NEBRASKA'S COACHING HISTORY

			_	- ··				
Year	Coach	Regular Season	Postseason	Overall	High Score	Conference Finish	Regional Finish	
1975-76	Karen Balke		2-9	11-21	87.31	Fifth	10th	(AIAW) DNQ
Career To	otals	9-12	2-9	11-21-0	87.31	Fifth	10th	DNQ
1976-77	Judy Schalk	14-4	4-3	18-7	130.32	Second	Fourth	(AIAW) DNQ
1977-78	Judy Schalk	21-8	7-2	28-10	135.30	First	Third	(AIAW) DNQ
1978-79	Judy Schalk		9-11-1	29-22-3	135.75	First	Second	(AIAW) t11th
1979-80	Judy Schalk	28-7	4-16	32-23	140.55	First	Second	(AIAW) 16th
1980-81	Judy Schalk	12-19	1-3	13-22	139.70	Third	Fourth	(AIAW) DNQ
1981-82	Judy Schalk		5-8	27-14	144.20	First	Second	(NCAA) Eighth
1982-83	Judy Schalk	18-16	6-9	24-25	180.30	First	First	(NCAA) 10th
Career To	otals	135-70-2	36-52-1	171-123-3	180.30	First (5)	First (1) 11t	n (AIAW)/Eighth (NCAA)
1983-84	Rick Walton	19-10	None	19-10	179.50	Second	DNQ	(NCAA) DNQ
1984-85	Rick Walton	13-6	1-4	14-10	182.95	Second	Fifth	(NCAA) DNQ
1985-86	Rick Walton	14-9	0-5	14-14	182.55	Third	Sixth	(NCAA) DNQ
1986-87	Rick Walton	13-8	5-12	18-18	185.95	First	Fourth	(NCAA) 10th
1987-88	Rick Walton	12-8	6-11	18-19	188.75	First	Third	(NCAA) 10th
1988-89	Rick Walton	16-3	10-4	23-10	194.25	First	Second	(NCAA) Fourth
1989-90	Rick Walton	18-1	12-5	30-6	192.60	First	Second	(NCAA) Fifth
1990-91	Rick Walton	9-6	1-5	10-11	189.95	Second	Sixth	(NCAA) DNQ
1991-92	Rick Walton	10-7	2-4	12-11	191.25	Second	Fifth	(NCAA) DNQ
1992-93	Rick Walton	12-7	0-6	13-12	193.00	Second	Seventh	(NCAA) DNQ
Career To		136-65-0	37-56-0	171-121-0	194.25	First (4)	Second (2)	Fourth
1993-94	Dan Kendig	14-5	3-3	17-8	193.60	First	Fourth	(NCAA) DNQ
1994-95	Dan Kendig	19-4	6-5	25-9	194.725	First	Second	(NCAA) 11th
1995-96	Dan Kendig	19-3	6-5	25-8	195.75	First	Third	(NCAA) 10th
1996-97	Dan Kendig	22-2	6-9-1	28-11-1	196.625	First	Third	(NCAA) Sixth
1997-98	Dan Kendig	14-4	2-4	16-8	196.55	First	Fifth	(NCAA) DNQ
1998-99	Dan Kendig	19-2	7-8	26-10	196.75	First	Second	(NCAA) Sixth
1999-00	Dan Kendig	25-5	11-4	36-9	196.875	Second	First	(NCAA) Fourth
2000-01	Dan Kendig	18-1	8-6-1	26-7-1	197.65	First	First	(NCAA) tFifth
2001-02	Dan Kendig	14-2	9-6	23-8	197.15	First	First	(NCAA) Fifth
2002-03	Dan Kendig	20-1	12-3	32-4	198.30	First	First	(NCAA) Fourth
2003-04	Dan Kendig	9-5-1	6-4	15-9-1	198.00	Fourth	Second	(NCAA) 10th
2004-05	Dan Kendig	11-5	10-8	21-13	197.10	First	Second	(NCAA) Sixth
2005-06	Dan Kendig	14-5-1	12-6	26-11-1	196.85	Second	Second	(NCAA) Fifth
2006-07	Dan Kendig	16-4	10-8	26-12	197.125	First	Second	(NCAA) Sixth
2007-08	Dan Kendig	10-4	3-5	13-9	196.675	Fourth	Third	(NCAA) DNQ
2008-09	Dan Kendig	11-4	5-3	16-7	196.75	Second	Third	(NCAA) DNQ
2009-10	Dan Kendig	15-3	8-5	23-8	196.625	Second	Second	(NCAA) Seventh
2010-11	Dan Kendig	9-7	13-5	22-12	197.30	First	Second	(NCAA) Fourth
2011-12	Dan Kendig	12-2	12-5	24-7	197.60	First	Second	(NCAA) Eighth
2012-13	Dan Kendig	9-3	10-2	19-5	197.80	First	Third	(NCAA) DNQ
2013-14	Dan Kendig	13-2	8-9	27-11	197.225	Second	Second	(NCAA) Sixth
2014-15	Dan Kendig	12-2	16-7	28-9	197.325	Third	Second	(NCAA) Eighth
2015-16	Dan Kendig	23-4	8-8	31-12	197.35	Second	Second	(NCAA) Eighth
Career To	otals	358-79-2	187-128-2	545-207-4	198.30	First (14)	First (4)	(NCAA) Fourth (3)
Program [·]	Totals	634-221-4	263-247-3	898-472-7	198.30	First (23)	First (5)	(NCAA) Fourth (3)

